

Department

Human Resources

Research & Development

Sales

overall employee

1469

Total attrition

236

Attrition rate

16%

avarage age of Employee

36.92

Count of Attrition by Gender

Male882

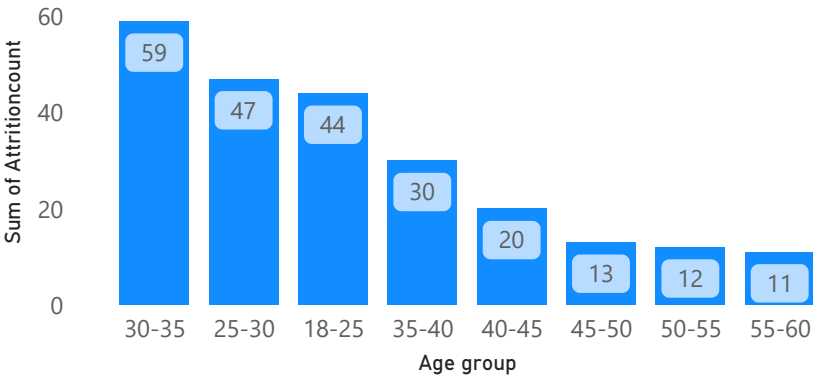
Female587

job roles

JobRole

All

Sum of Attritioncount by Age group

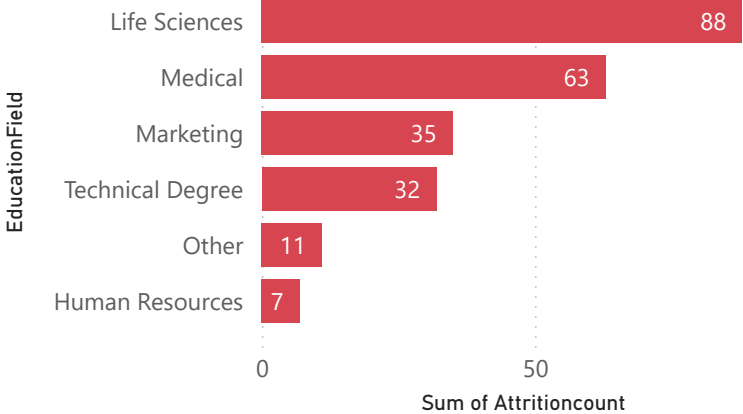


Age group	Human Resources	Research & Development	Sales	Total
18-25	2	24	18	44
25-30	4	31	12	47
30-35	4	32	23	59
35-40	1	17	12	30
40-45	1	12	7	20
45-50	0	4	9	13
50-55	0	4	8	12
55-60	0	9	2	11
Total	12	133	91	236

HR analysis

Attrition by age group & Attrition by education field overview

Sum of Attritioncount by EducationField



EducationField	Sum of Attritioncount
Life Sciences	88
Medical	63
Marketing	35
Technical Degree	32
Other	11
Human Resources	7
Total	236



Department

Human Resources

Research & Development

Sales

overall employee

1469

Total attrition

236

Attrition rate

16%

avarage age of Employee

36.92

Count of Attrition by Gender	
Male	Female
882	587

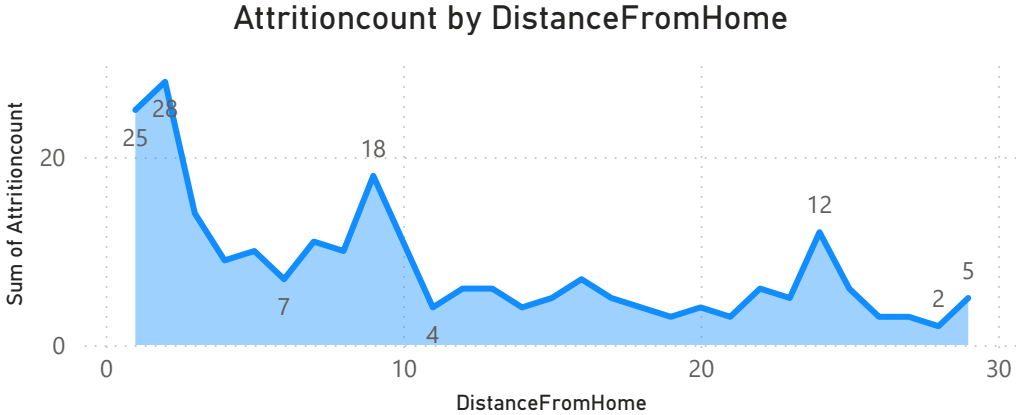
job roles

JobRole

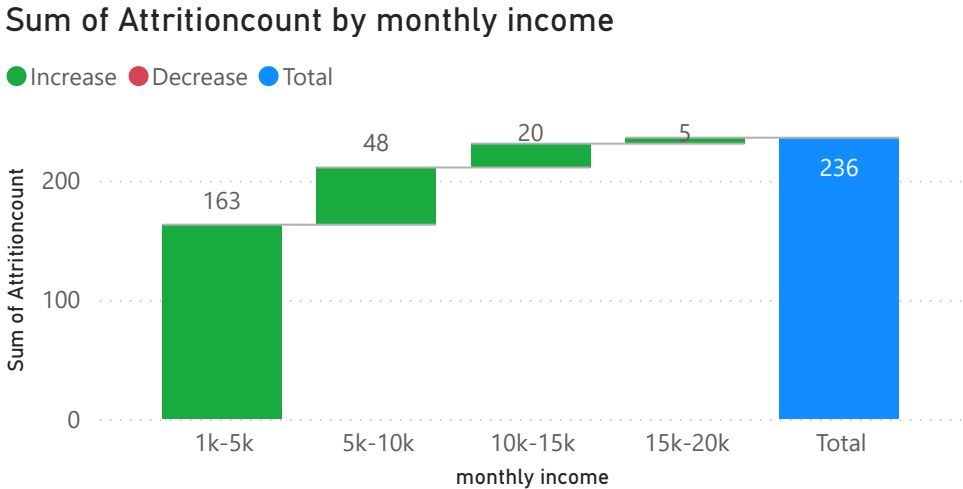
All

HRanalytics

Attrition by distance from home & Attrition by distance by salary overview



distancefrom company	Sum of Attritioncount
1km-5km	76
5km-10km	56
10km-15km	31
20km-25km	30
15km-20km	24
25km-30km	19
Total	236



monthly income	Sum of Attritioncount
1k-5k	163
5k-10k	48
10k-15k	20
15k-20k	5
Total	236

Department

Human Resources

Research & Development

Sales

overall employee

1469

Total attrition

236

Attrition rate

16%

avarage age of Employee

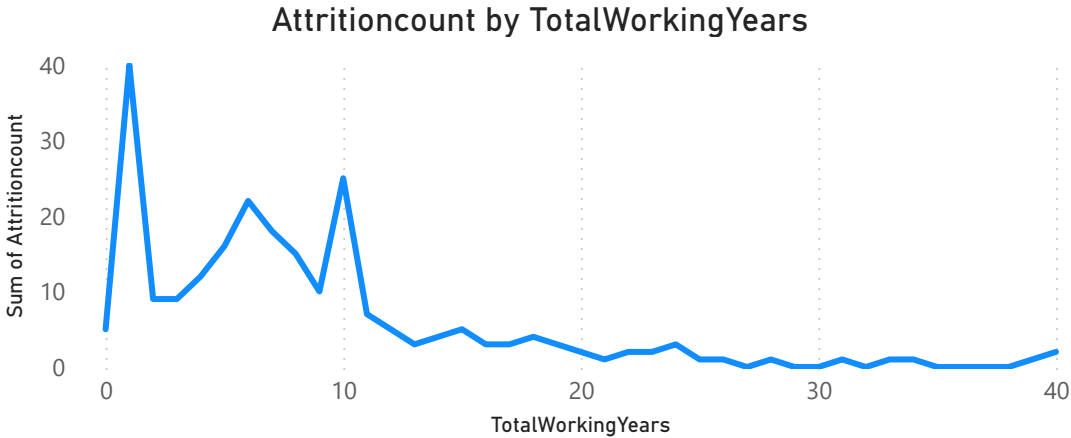
36.92

Count of Attrition by Gender	
Male	Female
882	587

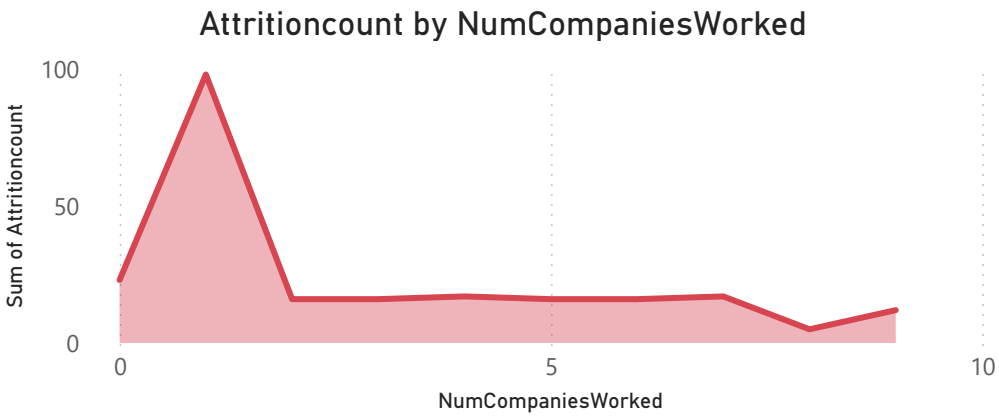
job roles

JobRole

All



total working years	Sum of Attritioncount
5-10 years	81
1-5years	75
10-15 years	44
15-20 years	18
20-25 years	10
25-30 years	3
30-35 years	3
40-45years	2
35-40 years	0
Total	236



NumCompaniesWorked	Sum of Attritioncount
1	98
0	23
4	17
7	17
2	16
3	16
5	16
6	16
9	12
8	5
Total	236

HR analytics
Attrition by total
working years
&
Attrition by number of
company worked
overview

Department ▼

Human Resources

Research & Development

Sales

job roles

JobRole ▼

All ▼

overall employee

1469

Total attrition

236

Attrition rate

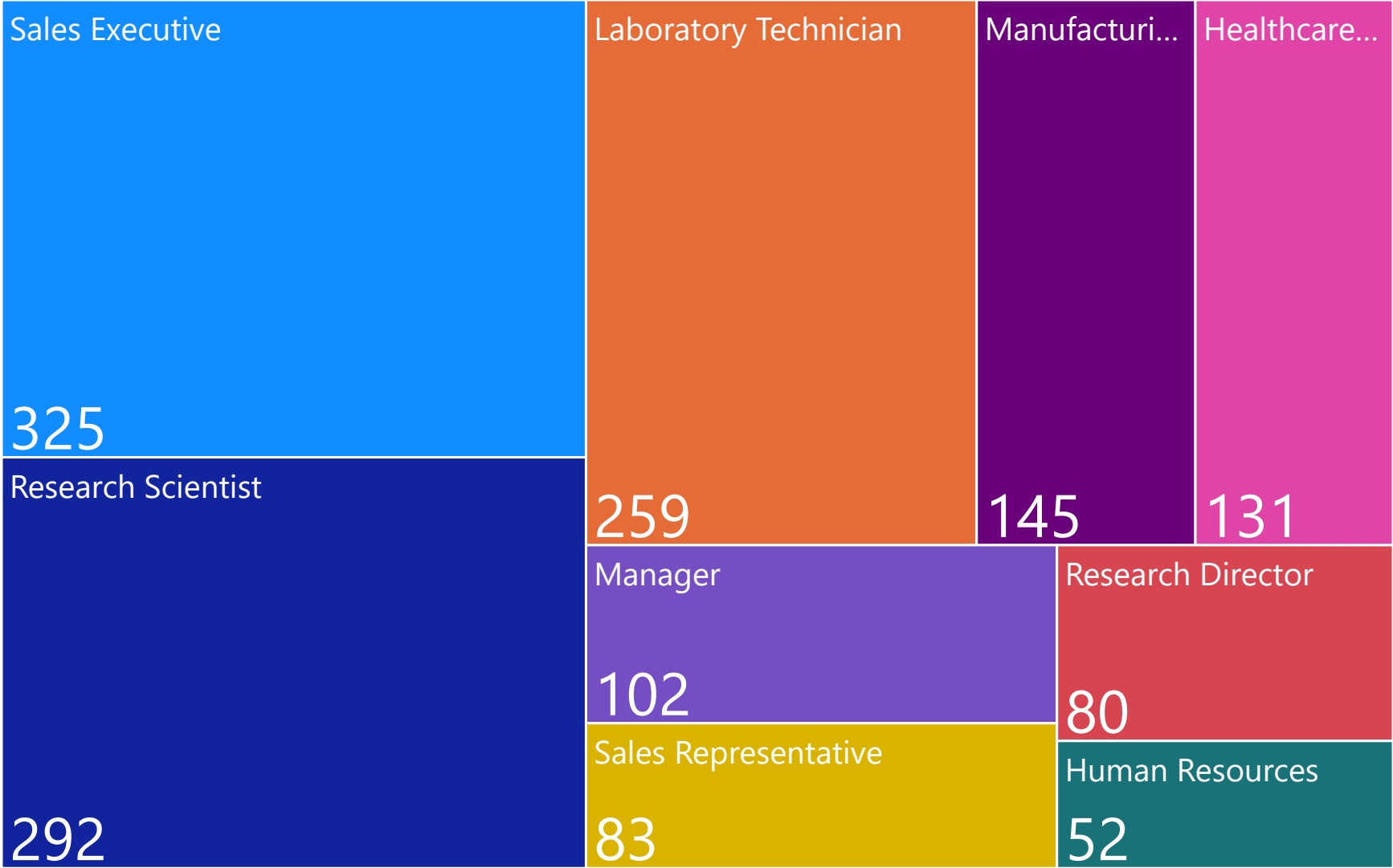
16%

avarage age of Employee

36.92

Count of Attrition by Gender	
Male	Female
882	587

Attrition by JobRole



HR analytics

Attrition by job role
overview

Department

Department

Human Resources

Research & Development

Sales

job roles

JobRole

All

overall employee

1469

Total attrition

236

Attrition rate

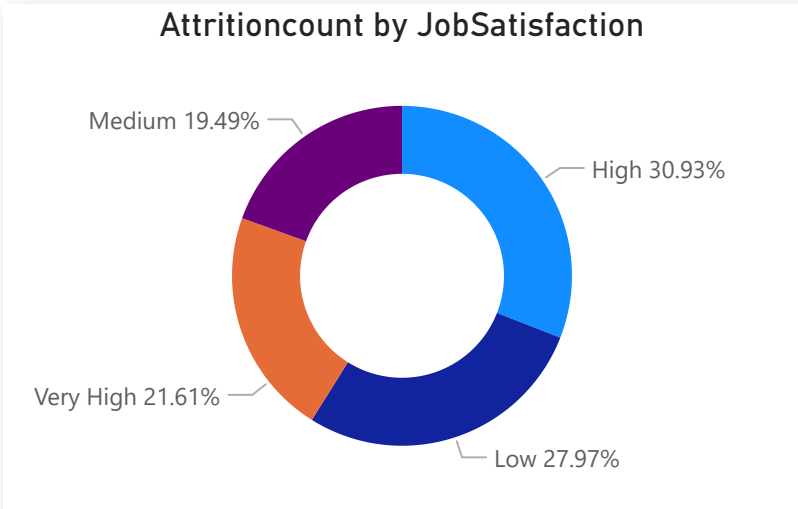
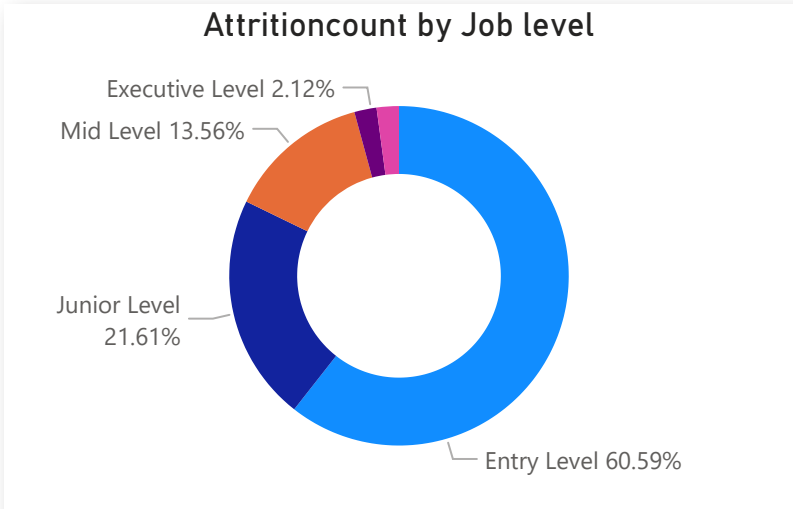
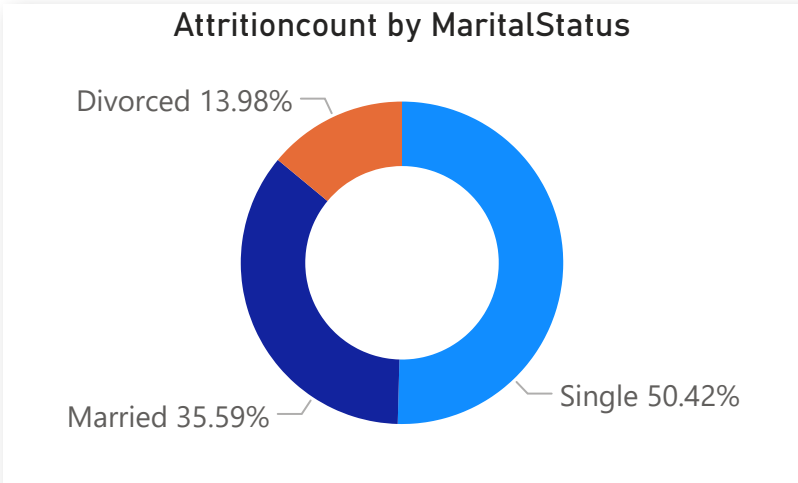
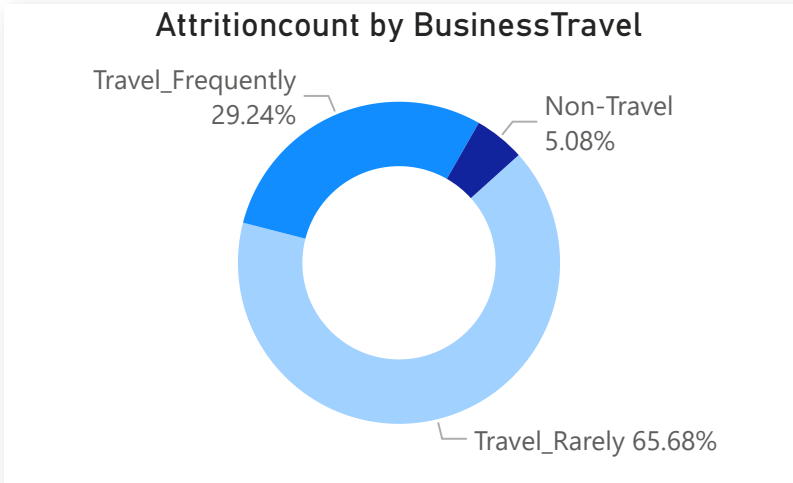
16%

avarage age of Employee

36.92

Count of Attrition by Gender

Male	Female
882	587



HR analytics

Attrition by business travel,

Attrition by Marital status,

Attrition by job level, &

Attrition by job satisfaction overview

Final report

Based on Total Employee

*Total number of Employee in company:-1469 (male= 882, female= 587).

*Total Attrition count:-236 Employee

*Attrition rate:-16%

*Average age of Employee working in company:-37

1st page overview

1 Based on age group:- the most of the employee attrition due in company 30-35=59 & 25-30=47 age group.

2 Based on Education field:- the most of the employee attrition due in company is Life science=88 & Medical=63.

2nd page overview

1 Based on distance from home:- most of the employee attrition due in whose live within 1km-5km=76 & 5km-10km=57 from company.

2 Based on salary:- the highest number of Employee Attrition due in whose salary is 1k-5k=163 & 5k-10k=48.

3rd page overview

1 Based on Total working years in company:- the highest number of Employee Attrition due in company the Employee who have working for 5-10years= 81 & 1-5years= 75 in company.

2 Based on Total num of company worked:-the most of the Employee Attrition due in company. those Employees they have 1company Experience=98 & 0(Fresher)=23.

4th page overview

1 Based on job role:-the highest number of Employee Attrition due in sales Executive=325 & research scientist=292.



5th page overview

1 Based on business travel:- in company the highest number of Employee attrition due in those Employee whose travel Rarely=65.68%

2 Based on job level:- most of the Employee Attrition due in entry level Employee =60.59%.

3 Based on marital status:- most of the Employee Attrition due in single=50.42%.

4 based on job satisfaction:-most of the Employee Attrition due in high=30.93% & Low=27.97%.
