

sales & profit overview

State ▼

All ▼

City ▼

All ▼

Product Name ▼

All ▼

Year ▼

2019 2020

2M

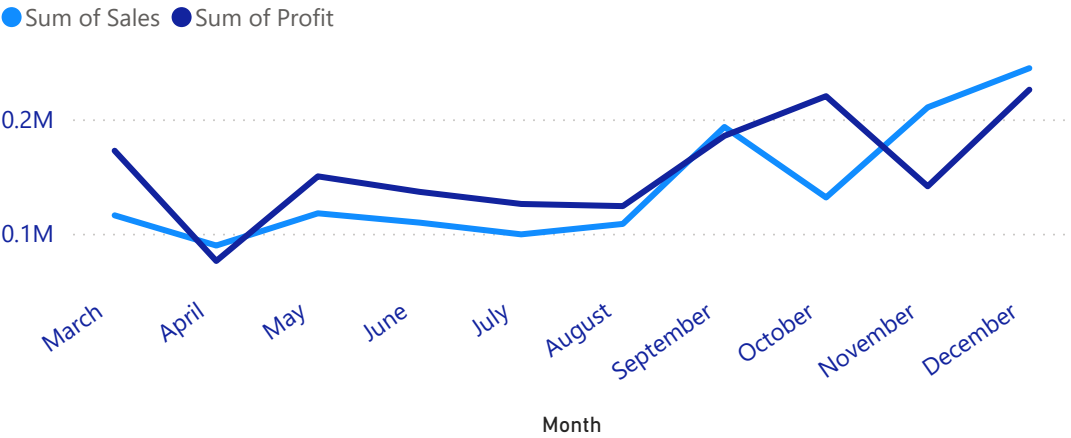
Sum of Sales

175K

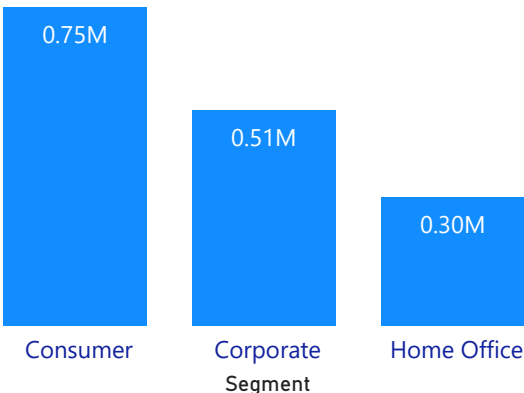
Sum of Profit

Kalleshwar
superstore

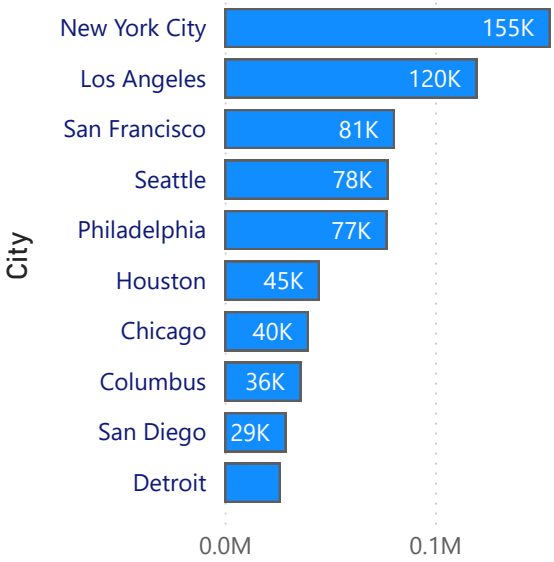
sales and profit by month



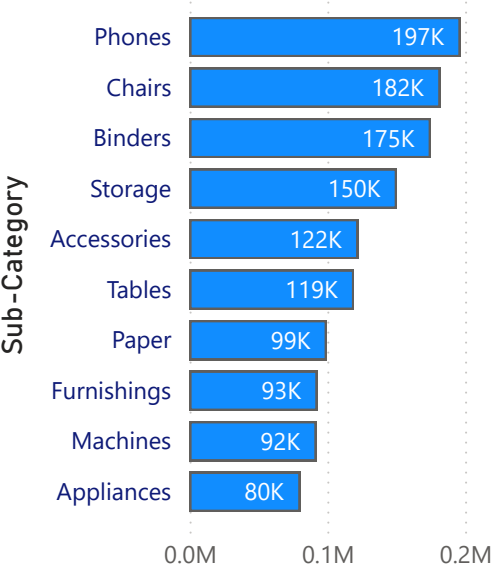
Sum of Sales by Segment



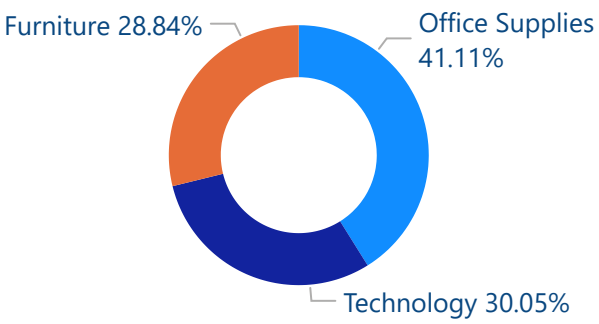
top 10 sales country



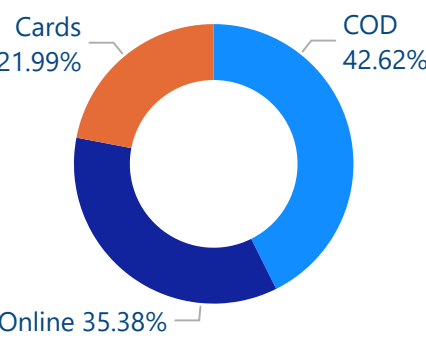
top 10 selling product



Sum of Sales by Category



Sum of Sales by Payment Mode



customer detail
overview

Segment

Consumer

Corporate

Home Office

kalleshwar superstore

State

All

City

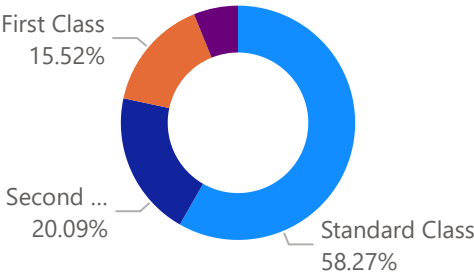
All

Year

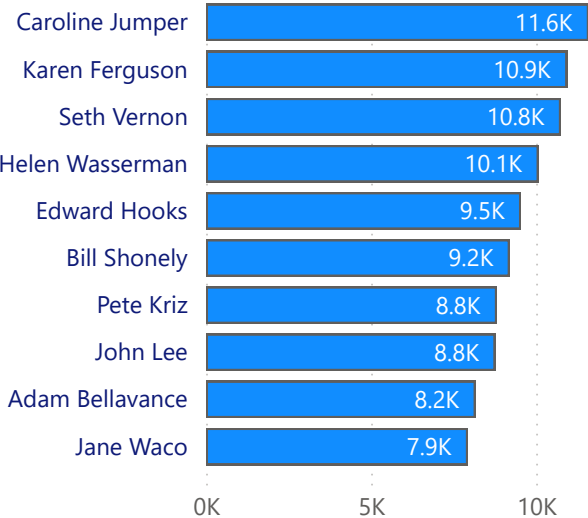
2019

2020

Sum of Sales by Ship Mode



top 10 customer



Customer Name	Furniture	Office Supplies	Technology	Total
Aaron Bergman	341.96		221.98	563.94
Aaron Hawkins	86.45	342.70		429.15
Aaron Smayling	698.95	507.28	2,162.68	3,368.91
Adam Bellavance	2,697.31	5,155.03	314.74	8,167.08
Adam Hart	1,839.12	1,895.39	165.60	3,900.11
Adam Shillingsburg	503.08	1,327.15	235.96	2,066.19
Adrian Barton	1,256.05	3,368.46	1,652.40	6,276.91
Adrian Hane	377.45	1,165.19	300.74	1,843.38
Adrian Shami	4.18	261.64		265.82
Aimee Bixby	93.99	398.26	140.96	633.21
Alan Barnes	121.20	784.07		905.27
Alan Dominguez	928.15	1,769.83	3,226.91	5,924.89
Total	4,51,508.65	6,43,707.69	4,70,587.99	15,65,804.32

Customer Name	January	February	March	April	May	June	July	August	September	October	November	December	Total
Aaron Bergman											563.94		563.94
Aaron Hawkins			86.45									342.70	429.15
Aaron Smayling	953.21		31.40					1,582.27	580.74	221.29			3,368.91
Adam Bellavance			334.20		171.99			27.93	4,548.42		3,084.54		8,167.08
Adam Hart				225.45	450.24	262.10			1,148.06	1,498.98	97.84	217.44	3,900.11
Adam Shillingsburg				229.60	36.65	576.27			1,077.02			146.65	2,066.19
Adrian Barton		117.96			364.70	520.38		141.82	1,253.47		985.84	2,892.74	6,276.91
Adrian Hane				520.31		50.12	320.19	247.09		95.25		610.42	1,843.38
Adrian Shami											265.82		265.82
Aimee Bixby	15.55								140.96		476.70		633.21
Alan Barnes			121.20	784.07					200.06			220.70	905.27
Total	73,379.81	72,046.95	1,15,945.23	89,557.58	1,17,737.84	1,09,587.26	99,339.38	1,08,454.26	1,93,213.68	1,31,584.67	2,10,372.79	2,44,584.89	15,65,804.32

30 days forecasting overview
based on 2 years sales data

kalleshwar^{superstore}

