

blinkit

India's Last Minute App

 FILTER PANEL

Outlet Location Type

All

Outlet Size

All

Item Type

All



\$1.20M

TOTAL SALES



141

AVG SALES



8523

NO OF ITEMS

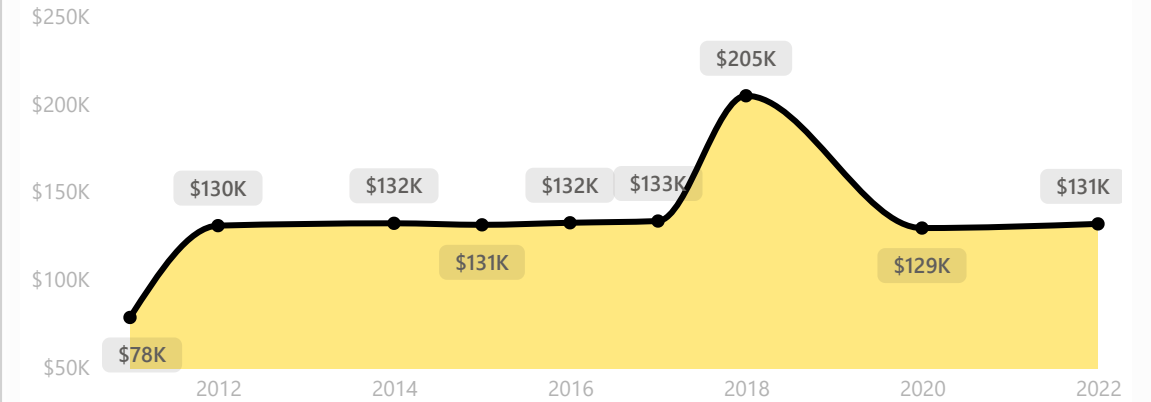


3.9

AVG RATING

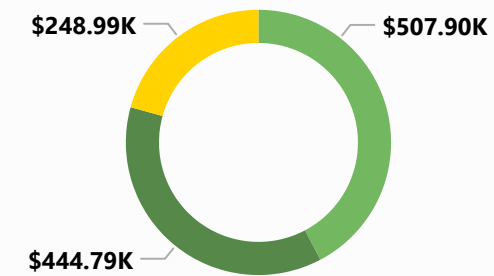


OUTLET ESTABLISHMENT

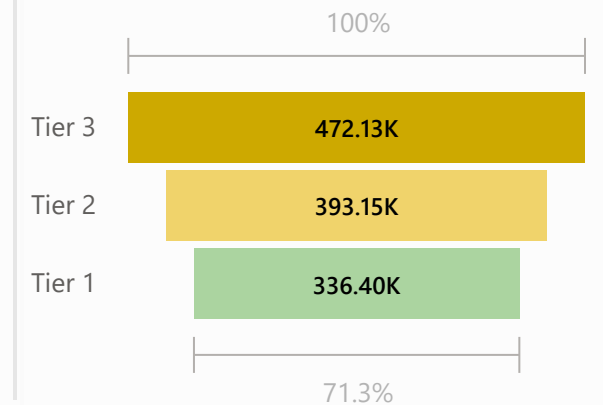


OUTLET SIZE

● Medium ● Small ● High



OUTLET LOCATION

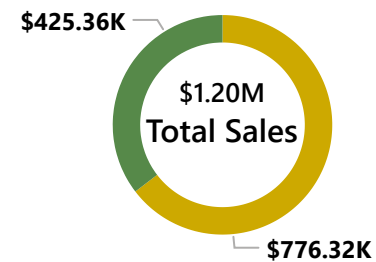


OUTLET TYPE

Outlet Type	Total Sales	No of Items	Avg Sales	Avg Rating	Item Visibility
Supermarket Type1	\$787.55K	5577	141	4	338.65
Grocery Store	\$151.94K	1083	140	4	113.57
Supermarket Type2	\$131.48K	928	142	4	56.62
Supermarket Type3	\$130.71K	935	140	4	54.80

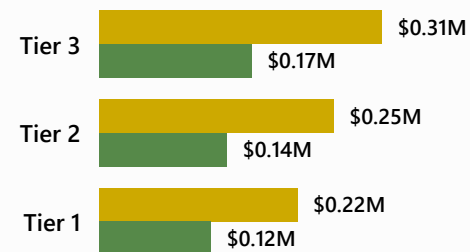
FAT CONTENT

● Low Fat ● Regular



FAT BY OUTLET

● Low Fat ● Regular



ITEM TYPES

