



Overall



Vehicle Type



Revenue



Cancellation



Ratings

Date

7/1/2024



7/31/2024



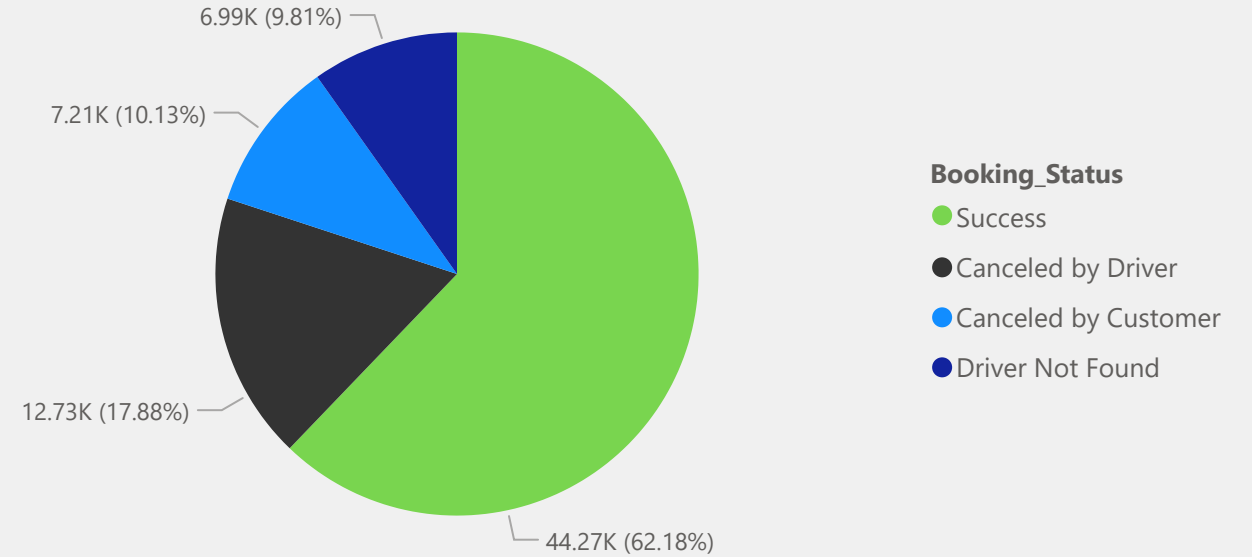
Total Booking

71.20K

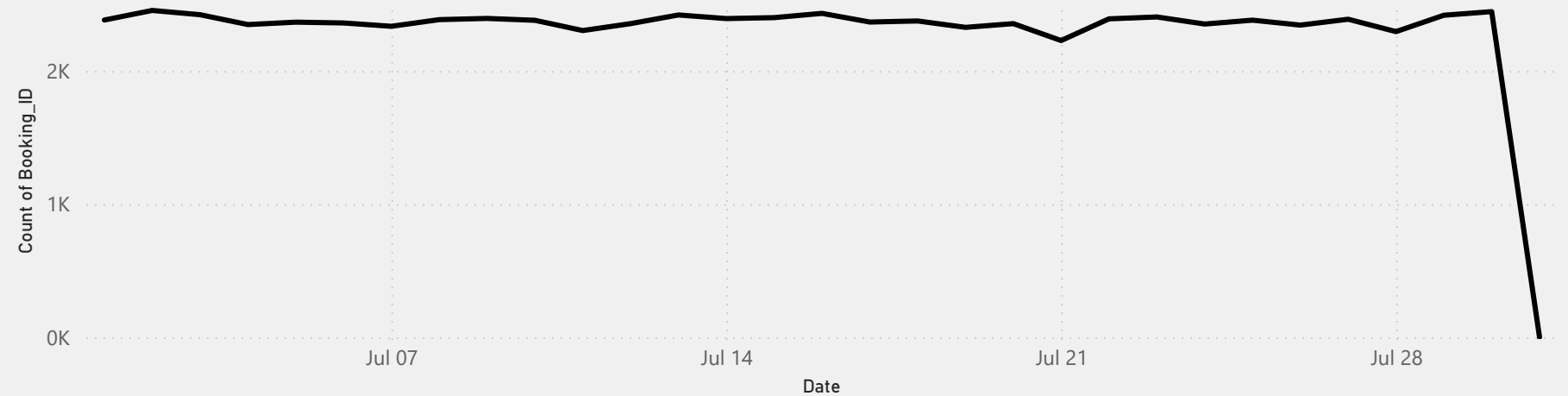
Booking Value

24M

Booking Status....



Ride volume over time





Overall



Vehicle Type



Revenue



Cancellation



Ratings




Date

7/1/2024



7/31/2024



Vehicle Type	Total Booking Value	Success Booking Value	Avg. Distance Travelled	Total Distance Travelled
 Prime Sedan	11.3M	3.59M	15.71	1012K
 Prime SUV	5.48M	3.36M	15.20	154K
 Prime Plus	5.57M	3.45M	15.37	156K
 Mini	5.49M	3.39M	15.57	156K
 Auto	5.54M	3.45M	6.21	63K
 Bike	5.54M	3.46M	15.75	161K
 E-Bike	5.54M	3.52M	15.63	161K



Overall



Vehicle Type



Revenue

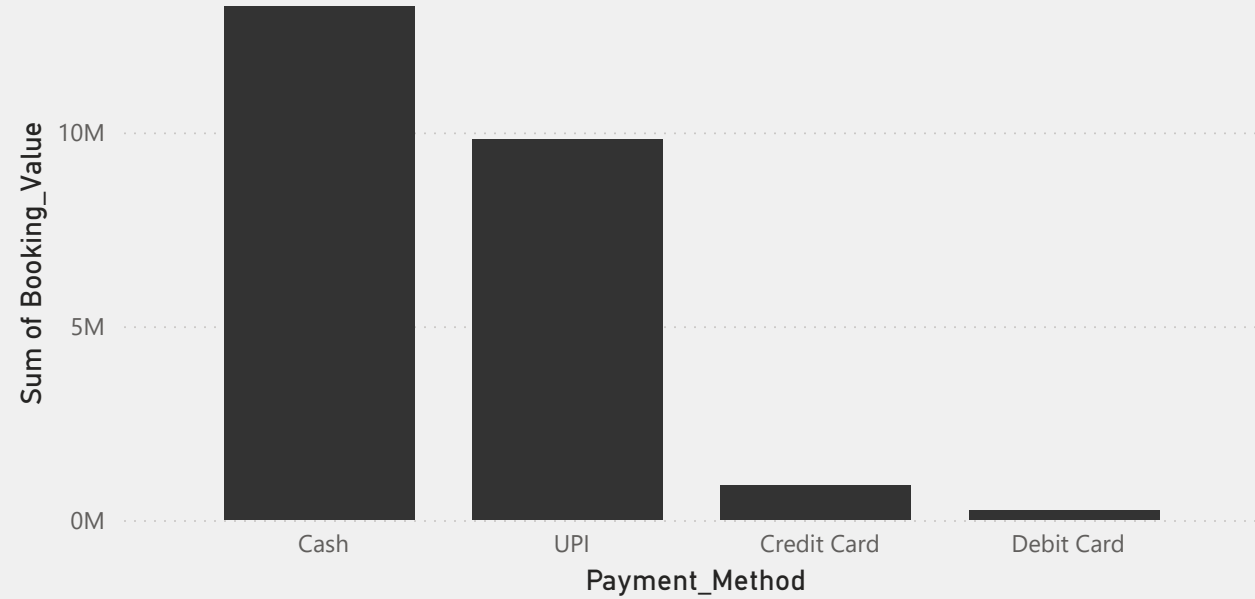


Cancellation



Ratings

Revenue by Payment Method



Date

7/1/2024



7/31/2024



Top 5 Customers

Customer_ID	Sum of Booking_Value
CID635848	4976
CID792698	4457
CID825950	4729
CID889014	4685
CID933539	5314
Total	24161

Revenue by Payment Method





Overall



Vehicle Type



Revenue

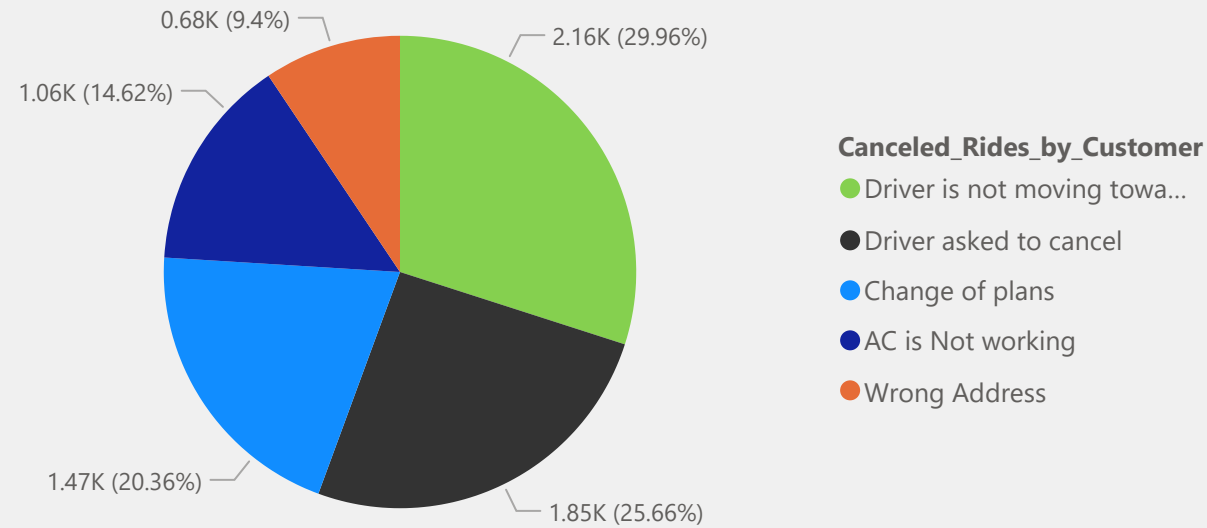


Cancellation



Ratings

Cancelled Rides By Customers



Date

7/1/2024



7/31/2024



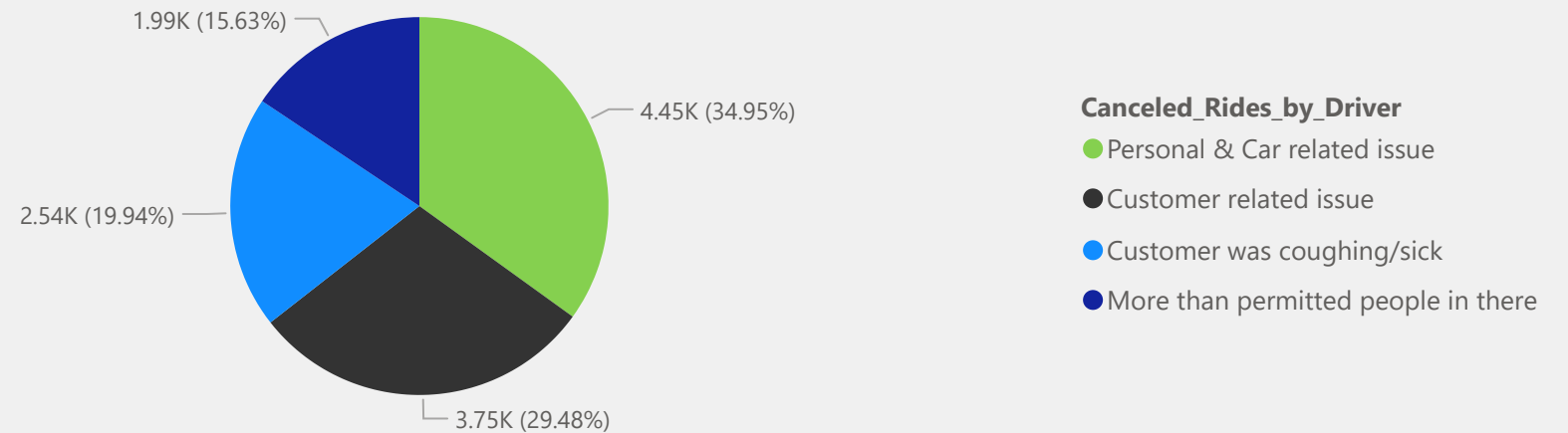
Succeded bookings

44.27K

Cancelled bookings

19.94K

Cancelled Rides By Drivers





Overall



Vehicle Type



Revenue



Cancellation



Ratings

Date

7/1/2024



7/31/2024



DRIVER RATING

Prime Sedan	Prime SUV	Prime Plus	Mini	Auto	Bike	E-Bike
3.99	4.01	4.00	3.99	4.00	3.98	4.01

CUSTOMER RATING

Prime Sedan	Prime SUV	Prime Plus	Mini	Auto	Bike	E-Bike
4.00	4.00	4.01	4.00	4.00	3.99	3.99