



Queen Bee

**ANDROID – MOBILE APPLICATION
USER MANUAL**

Queen Bee



WELCOME to the Queen Bee Mobile App User Guide for Android!!!

CONTENTS:

INSTALLATION-3

APP PERMISSIONS-4

HOME PAGE-5

WELCOME NOTIFICATION-6

REGISTRATION-7

MAIN SCREEN-8

PREGNANT? PROFILE PAGE-9



CONTENTS:

CONGRATULATION!!-10

HAMBURGER BUTTON-11

SETTINGS-12

ALARM-13

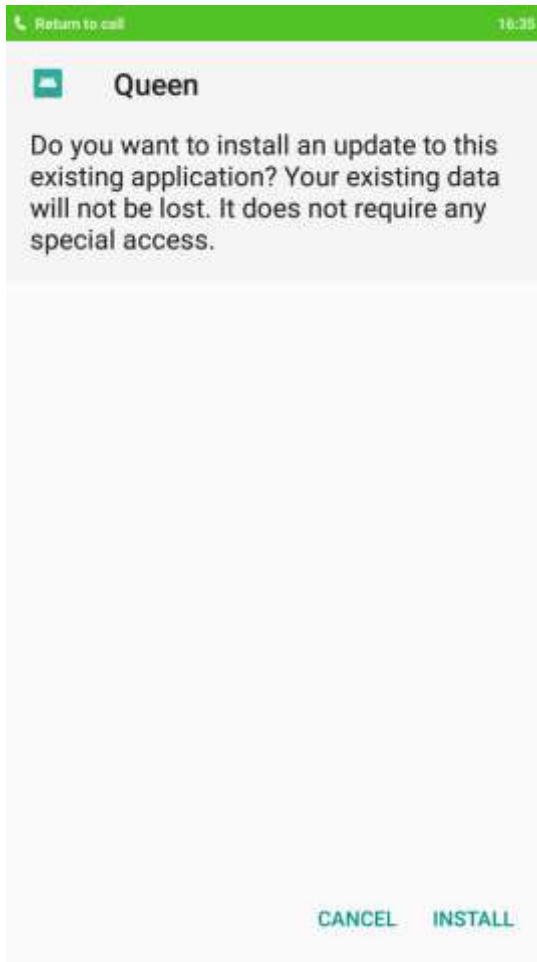
SEND-14

SPOUSE NOTIFICATION-15


NEW MOM? PROFILE-16

PLANNING PREGNANCY PROFILE-17

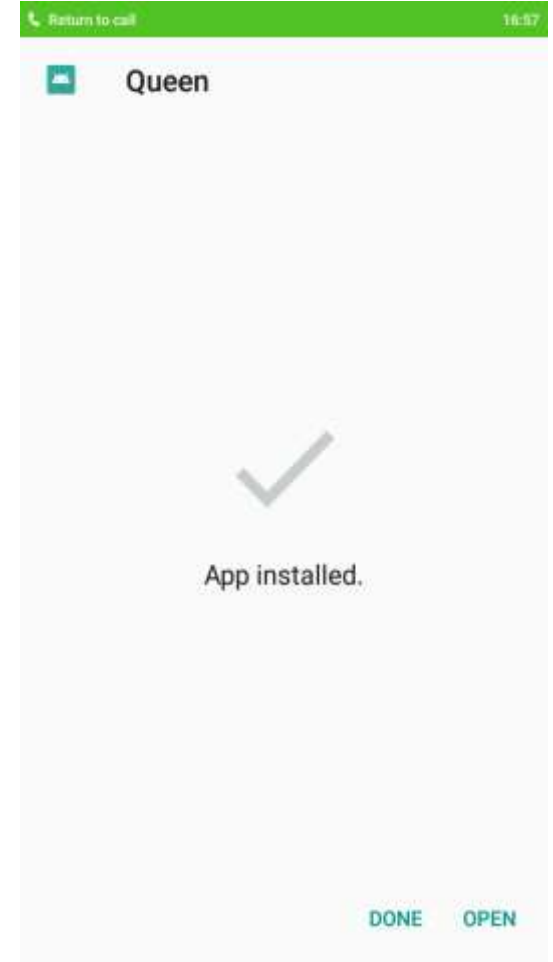
INSTALLATION



Select install for installation of queen bee.



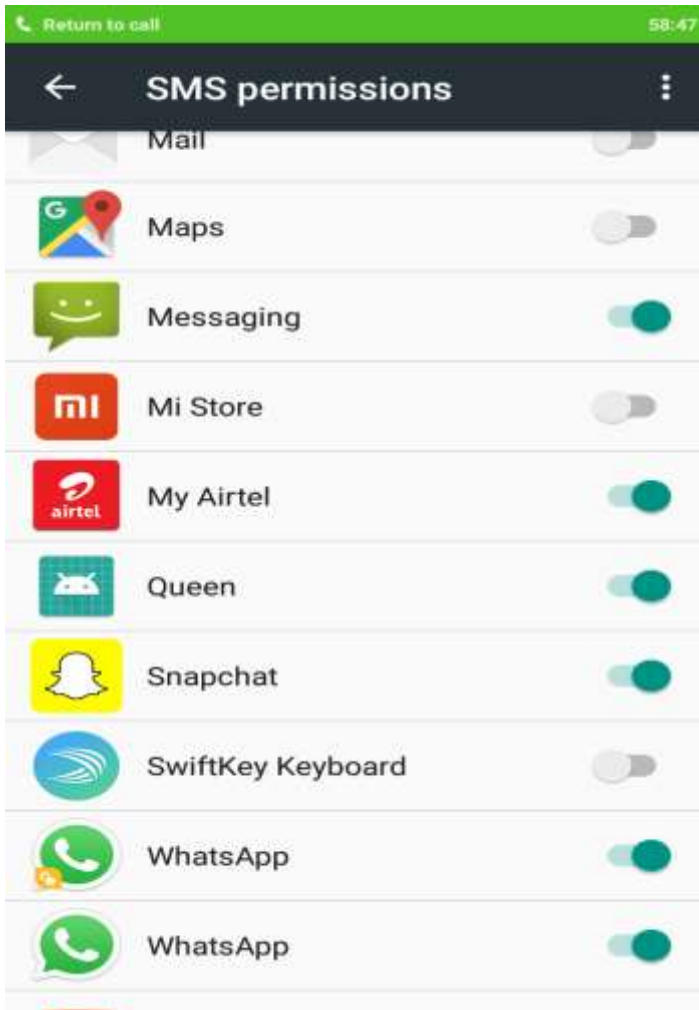
Installation progress.



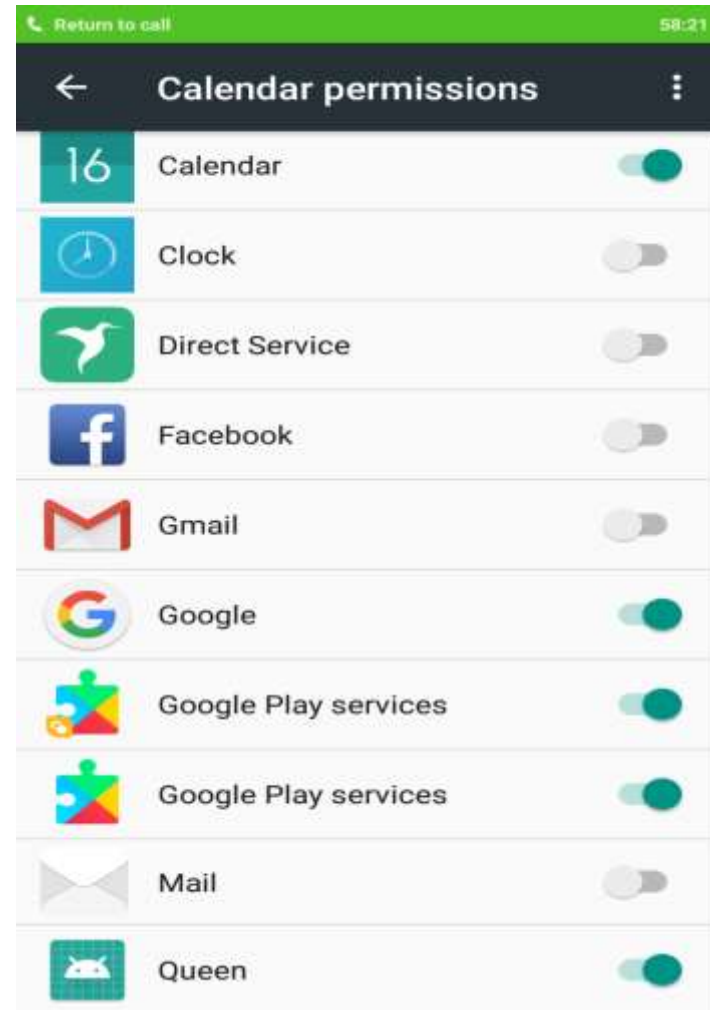
Select open to view the app.

Queen Bee

APP PERMISSIONS




Set SMS permission in your device.



Set Calendar permission in your device.

Queen Bee

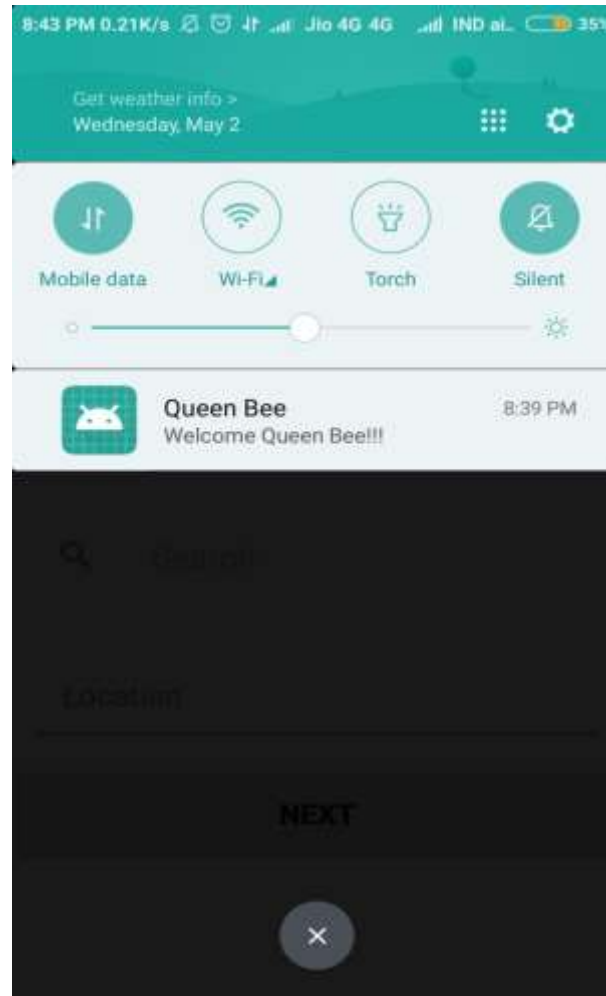
HOME PAGE



On clicking the image, it proceeds to the next page.

Queen Bee

WELCOME NOTIFICATION



Once you leave from home page,
welcome notification message
is sent to you.

Queen Bee

REGISTRATION



A screenshot of a mobile application registration screen. The status bar at the top shows various icons and the time 9:59 PM. The app's name 'Queen' is displayed in a blue header. Below this is a large pink banner with the word 'Welcome' in white. The registration form consists of several input fields: 'Name' (filled with 'Queen'), 'Date Of Birth' (filled with '03/05/90'), 'Mobile' (filled with '908986431267'), 'Email' (filled with 'queen@gmail.con'), and 'Password' (filled with seven dots). At the bottom of the form is a grey button labeled 'NEXT'. The Android navigation bar is visible at the very bottom.

Once entered, click next.
It proceeds to main screen.

Once home page is clicked, registration page opens up where you(app user) should enter your respective details.

Queen Bee

MAIN SCREEN



Main screen displays with three modules



Hello Queen

Are you..

If you are pregnant,
select pregnant?



Pregnant?

If you are new mom,
Select new mom?



New Mom?

If you are planning for
pregnancy, select
planning pregnancy?



Planning Pregnancy?

Queen Bee





PREGNANT?? PROFILE PAGE

Queen

PROFILE

Last period date
01/02/18

Height
160

Weight
59

Spouse's Phone Number
9047871939

Chennai - Theni Highway

NEXT

Queen

2018
Thu, 1 Feb

February 2018

S	M	T	W	T	F	S
				1	2	3
4	5	6	7	8	9	10
11	12	13	14	15	16	17
18	19	20	21	22	23	24
25	26	27	28			

CANCEL OK

NEXT

chennai

Chennai - Theni Highway
Bathra Kaliyamman, Konduraja Line, Th...

Chennai Trade Centre
Poonthottam Colony, Nandambakkam,...

Chennai - Villupuram - Trichy - Kan...
Tamil Nadu, India

Chennai - Nagapattinam Highway
Chennai, Tamil Nadu, India

chennai Chennai's

q w e r t y u i o p

a s d f g h j k l

z x c v b n m

?123 , .

Once pregnant? module is selected , fill the profile page with your details.

Last period date is selected using calendar.

Location is picked using google location.

CONGRATULATION!!!



Queen

PROFILE

Last period date
01/02/18

Height
160

Weight
59

Spouse's Phone Number
9047871939

Chennai - Theni Highway

Chennai - Theni Highway

NEXT

Once profile is filled, click next.

draw

Queen Bee

Congratulations!!
You are 12 weeks pregnant

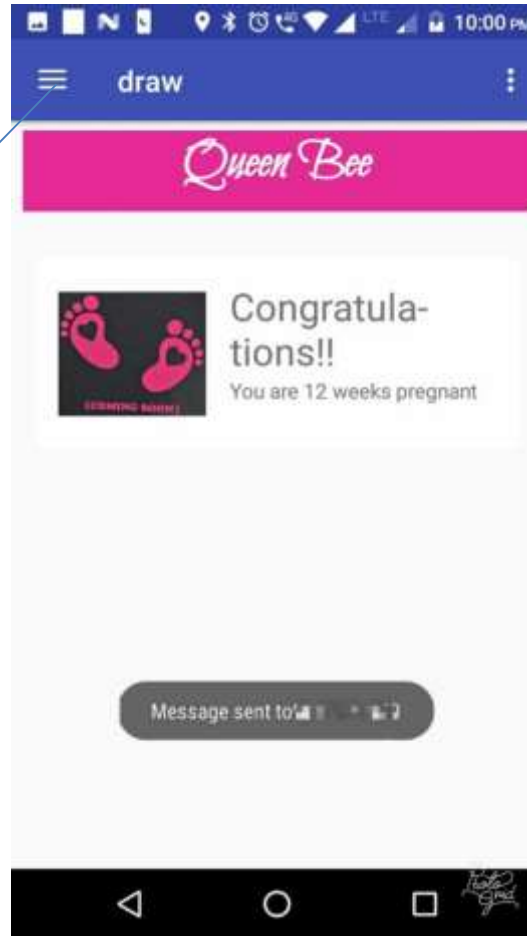
Message sent to: [phone number]

Next button proceeds to the congratulation page and message is sent to your number.

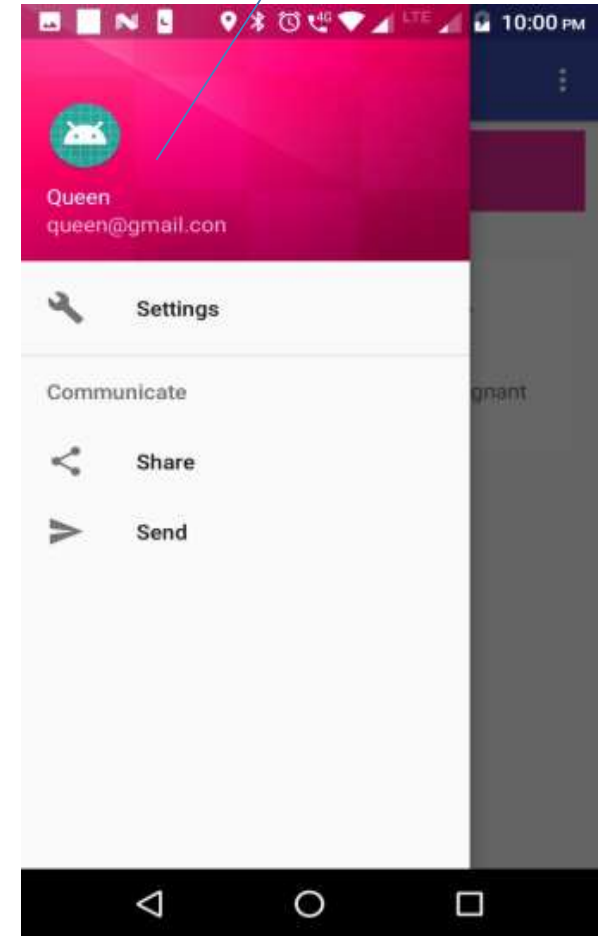
Queen Bee

HAMBURGER BUTTON

This is an hamburger button.
On clicking this button it expands.



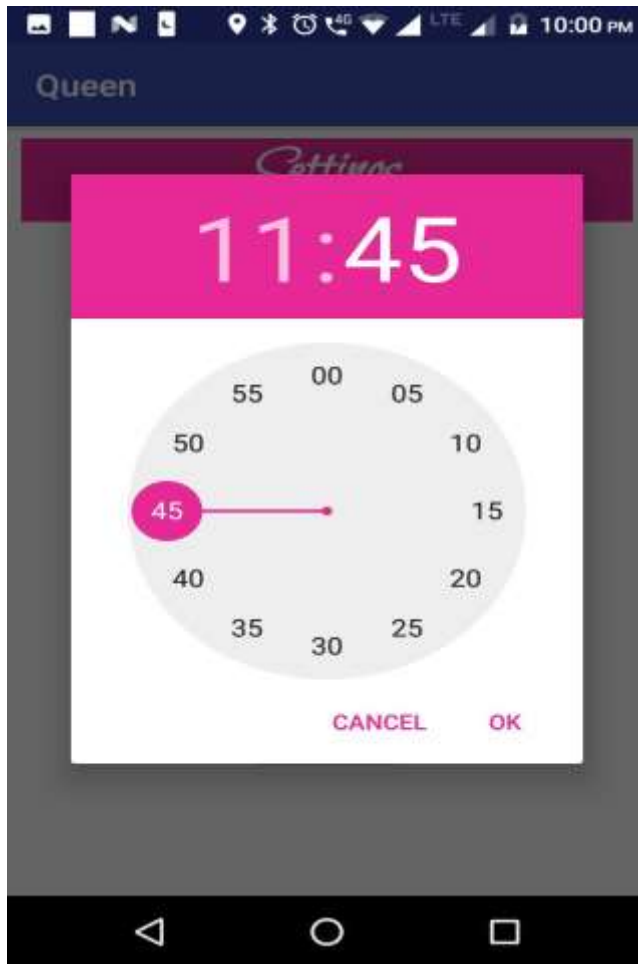
Your profile image, name and mail-id are displayed.



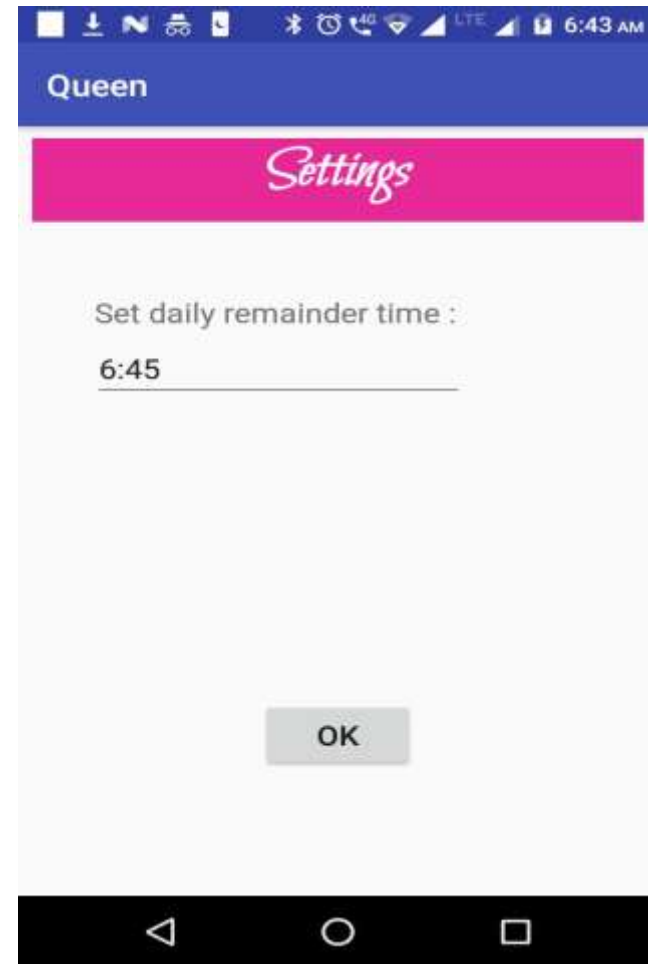
Select settings.

Queen Bee

SETTINGS



On clicking settings, time setting clock is opened. It is to set reminder time with your comfort so that reminder notification is sent on that time



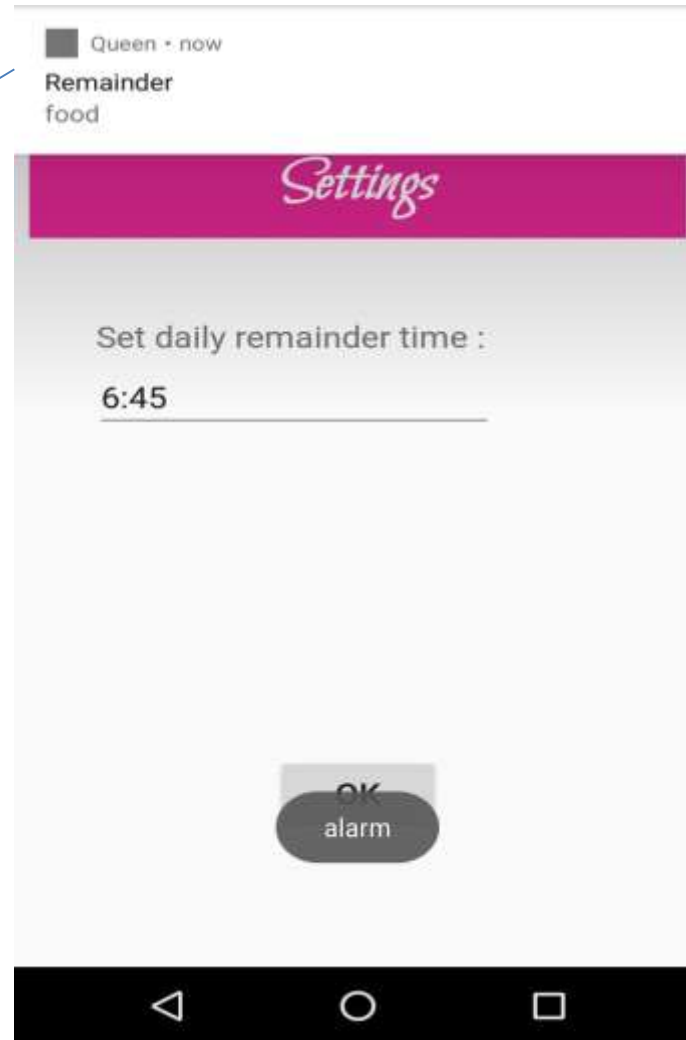
Once time is set, select OK

Queen Bee

ALARM

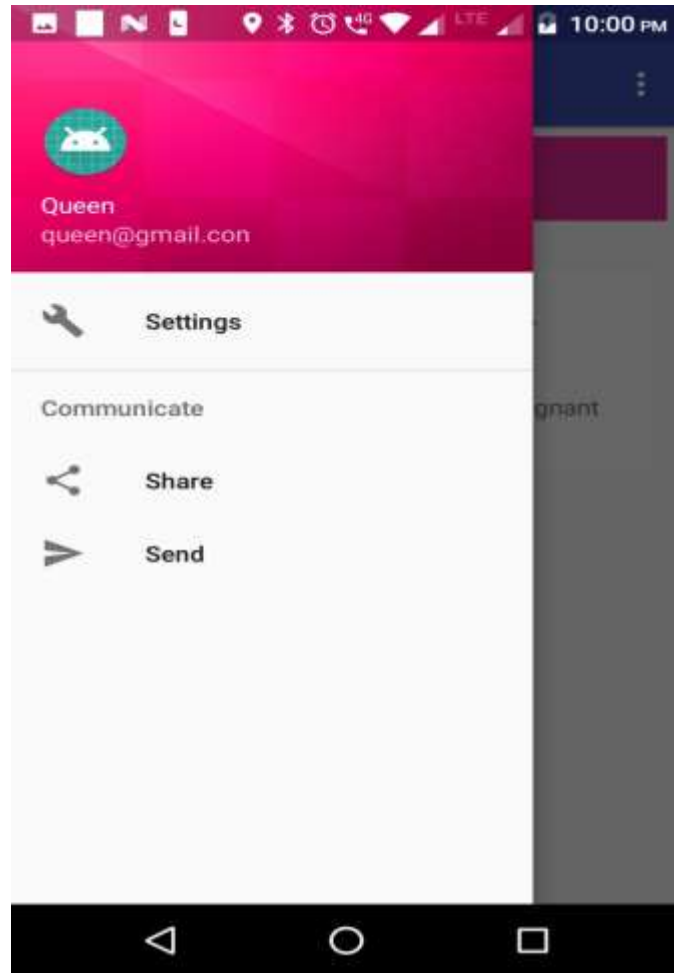


Alarm message is sent to your number at specified time




Queen Bee

SEND



Send button is used to send emergency message to your spouse number and an emergency call to 919.



Once send button is clicked, universal emergency symbol appears. Once the symbol is clicked emergency message is sent to spouse number and call to 919.

Queen Bee

SPOUSE NOTIFICATION



This is the message sent
to your spouse during emergency.

NEW MOM? PROFILE PAGE



8:53 PM ... 2.93K/s 4G VoLTE 34%

Queen

PROFILE

Weight(In kg)

5

Baby's D.O.B

27/01/18

Location

Madurai-Rameshwaram Road

NEXT

If you are new mom? Select new mom module and it proceeds to a profile page. Fill respective details here.

Queen Bee

PLANNING PREGNANCY PROFILE



8:52 PM ... 2.61K/s 4G VoLTE 34%

Queen

PROFILE

Last period date
01/04/18

Height
159

Weight
60

Spouse's Phone Number
8123456799

Madurai-Rameshwaran

Location
Madurai-Rameshwaram Road

NEXT

If you are planning for pregnancy. Select planning pregnancy? module and it proceeds to a profile page. Fill respective details here.

Queen Bee



THE END

Queen Bee