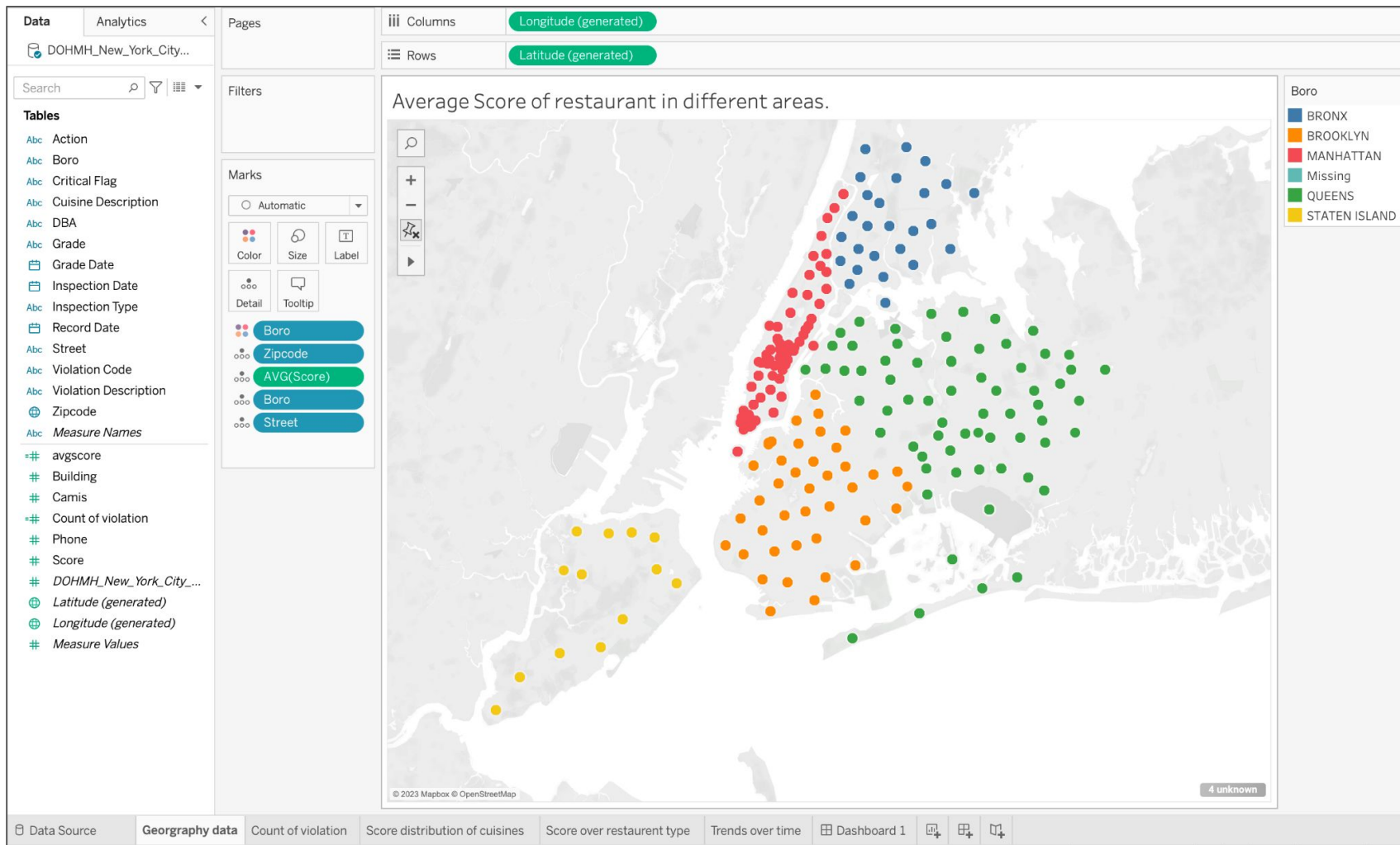
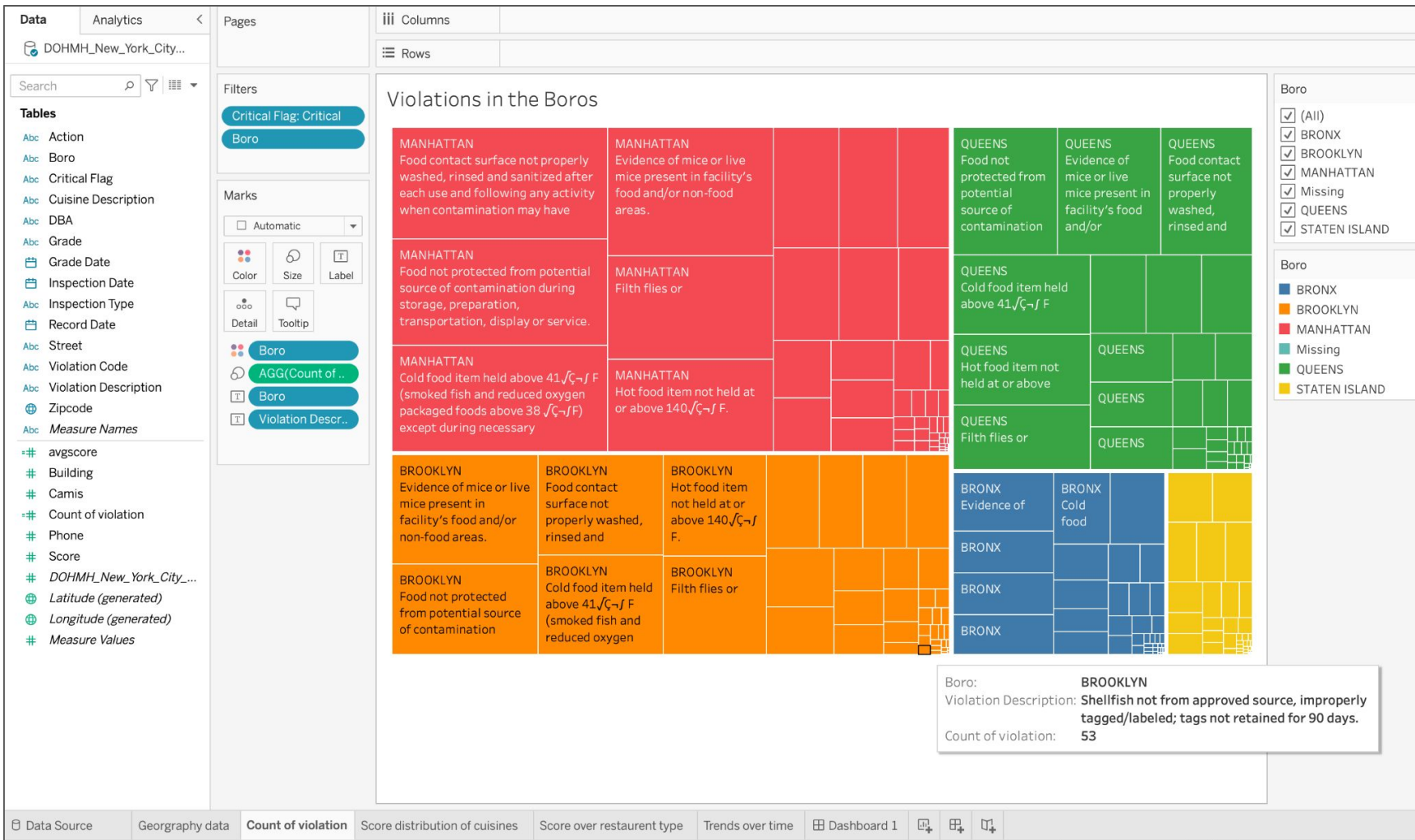




NYC Restaurant Data

Team Golden Toffee







DOHMH_New_York_City...

Search

Tables

Abc Action

Abc Boro

Abc Critical Flag

Abc Cuisine Description

Abc DBA

Abc Grade

Abc Grade Date

Abc Inspection Date

Abc Inspection Type

Abc Record Date

Abc Street

Abc Violation Code

Abc Violation Description

Abc Zipcode

Abc Measure Names

avgscore

Building

Camis

Count of violation

Phone

Score

DOHMH_New_York_City...

Latitude (generated)

Longitude (generated)

Measure Values

Pages

Filters

Marks

Square

Color

Size

Label

Detail

Tooltip

AVG(Score)

SUM(Score)

Columns

Boro

Rows

Cuisine Description

Score distribution of cuisines

AVG(Score)

4.0038.88

Cuisine Descrip..	BRONX	BROOKLYN	MANHATTAN	QUEENS	STATEN ISLAND
Afghan		1,005	798	2,953	
African	9,523	5,985	10,924	267	375
American	90,657	3,00,288	7,40,977	2,09,328	55,547
Armenian	39	1,075	3,756	2,899	14
Asian	579	18,470	52,950	35,429	4,212
Australian		650	3,217	505	
Bagels/Pretzels	811	14,726	17,791	12,401	3,275
Bakery	18,918	62,931	57,278	55,204	7,461
Bangladeshi	1,762	4,798	3,018	9,786	
Barbecue	857	4,716	6,593	824	
Basque			356		
Bottled bevera..	679	3,746	4,595	7,907	
Brazilian		1,443	4,082	2,753	
Caf/É-©/Coffe..	10,856	72,143	1,24,816	32,068	1,690
Cajun		483		975	420
Californian		182	1,025		
Caribbean	34,428	1,32,229	12,750	61,330	354
Chicken	18,926	33,228	22,898	24,172	2,304
Chilean			566	487	
Chinese	61,057	2,33,401	2,18,110	2,20,275	21,003
Chinese/Cuban	313	2,507	3,329	735	
Chinese/Japan..		3,673	9,652	3,752	219
Continental	389	1,577	5,782	7,691	77
Creole		10,039	186	2,779	
Creole/Cajun	463	1,182		541	
Czech		47		164	
Delicatessen	5,575	14,907	65,100	24,384	5,427
Donuts	11,913	13,204	18,867	23,516	5,160
Eastern Europe..	711	9,719	4,223	5,096	984
Egyptian		1,340	542	424	
English		509	3,704	96	

Boro: STATEN ISLAND

Cuisine Description: Bakery

Avg. Score: 20.96

Score: 7,461

Data Source

Geography data

Count of violation

Score distribution of cuisines

Score over restaurent type

Trends over time

Dashboard 1

Search

Tables

Abc Action
Abc Boro
Abc Critical Flag
Abc Cuisine Description
Abc DBA
Abc Grade
Abc Grade Date
Abc Inspection Date
Abc Inspection Type
Abc Record Date
Abc Street
Abc Violation Code
Abc Violation Description
Abc Zipcode
Abc Measure Names

avgscore
Building
Camis
Count of violation
Phone
Score
DOHMH_New_York_City_...
Latitude (generated)
Longitude (generated)
Measure Values

Filters

Marks

Square

Color Size Label

Detail Tooltip

AVG(Score)
SUM(Score)

Score distribution of cuisines

Cuisine Descrip..	Boro				
	BRONX	BROOKLYN	MANHATTAN	QUEENS	STATEN ISLAND
Barbecue	857	4,716	6,593	824	498
Basque			356		
Bottled bevera..	679	3,746	4,595	7,907	160
Brazilian		1,443	4,082	2,753	
Caf./E-@/Coffe..	10,856	72,143	1,24,816	32,068	1,690
Cajun		483		975	420
Californian		182	1,025		
Caribbean	34,428	1,32,229	12,750	61,330	354
Chicken	18,926	33,228	22,898	24,172	2,304
Chilean					
Chinese	61,057	2,33,401			1,003
Chinese/Cuban	313	2,507			
Chinese/Japan..		3,673			219
Continental	389	1,577			77
Creole		10,039			
Creole/Cajun	463	1,182			
Czech		47		164	
Delicatessen	5,575	14,907	65,100	24,384	5,427
Donuts	11,913	13,204	18,867	23,516	5,160
Eastern Europe..	711	9,719	4,223	5,096	984
Egyptian		1,340	542	424	
English		509	3,704	96	
Ethiopian		547	3,787		
Filipino		116	2,259	12,886	618
French	306	13,234	63,694	4,123	
Fruits/Vegetab..		199	180		392
German		1,282	5,022	3,388	1,372
Greek	1,210	3,770	13,571	13,915	1,384
Hamburgers	10,884	13,257	26,454	18,290	3,368
Hawaiian	719	529	3,000	260	
Hotdogs	49	1,360	1,840	286	

AVG(Score)

4.00 38.88

✓ Keep Only Exclude

Boro: MANHATTAN
Cuisine Description: Chinese
Avg. Score: 23.19
Score: 2,18,110



DOHMH_New_York_City...

Search

Filters

Tables

avgscore

Building

Camis

Count of violation

Phone

Score

DOHMH_New_York_City...

Latitude (generated)

Longitude (generated)

Measure Values

Pages

Columns

Rows

Cuisine Description

Filters

Marks

Square

Color

Size

Label

Detail

Tooltip

AVG(Score)

SUM(Score)

Score distribution of cuisines

Cuisine Descrip..

BRONX

BROOKLYN

MANHATTAN

QUEENS

STATEN ISLAND

Chinese/Cuban	313	2,507	3,329	735	
Chinese/Japan..		3,673	9,652	3,752	219
Continental	389	1,577	5,782	7,691	77
Creole		10,039	186	2,779	
Creole/Cajun	463	1,182		541	
Czech		47		164	
Delicatessen	5,575	14,907	65,100	24,384	5,427
Donuts	11,913	13,204	18,867	23,516	5,160
Eastern Europe..	711	9,719	4,223	5,096	984
Egyptian		1,340	542	424	
English		509	3,704	96	
Ethiopian		547	3,787		
Filipino		116	2,259	12,886	618
French	306	13,234	63,694	4,123	
Fruits/Vegetab..		199	180		392
German		1,282	5,022	3,388	1,372
Greek	1,210	3,770	13,571	13,915	1,384
Hamburgers	10,884	13,257	26,454	18,290	3,368
Hawaiian	719	529	3,000	260	
Hotdogs	49	1,360	1,840	286	
Hotdogs/Pretz..	245	267	984	80	236
Ice Cream, Gela..	2,268	11,692	13,463	10,106	3,336
Indian	2,764	22,866	52,318		
Indonesian		358			
Iranian					
Irish	2,586	1,819	32,7		
Italian	16,509	45,509	1,65,5		
Japanese	3,957	51,667	1,51,292	35,300	10,503
Jewish/Kosher	3,468	57,944	20,758	16,067	977
Juice, Smoothi..	6,673	10,431	25,225	7,880	622
Korean	190	6,224	21,402	57,301	

AVG(Score)

4.00

38.88

Keep Only

Exclude

Boro:

MANHATTAN

Cuisine Description:

Indian

Avg. Score:

21.44

Score:

52,318

Data Source

Geography data

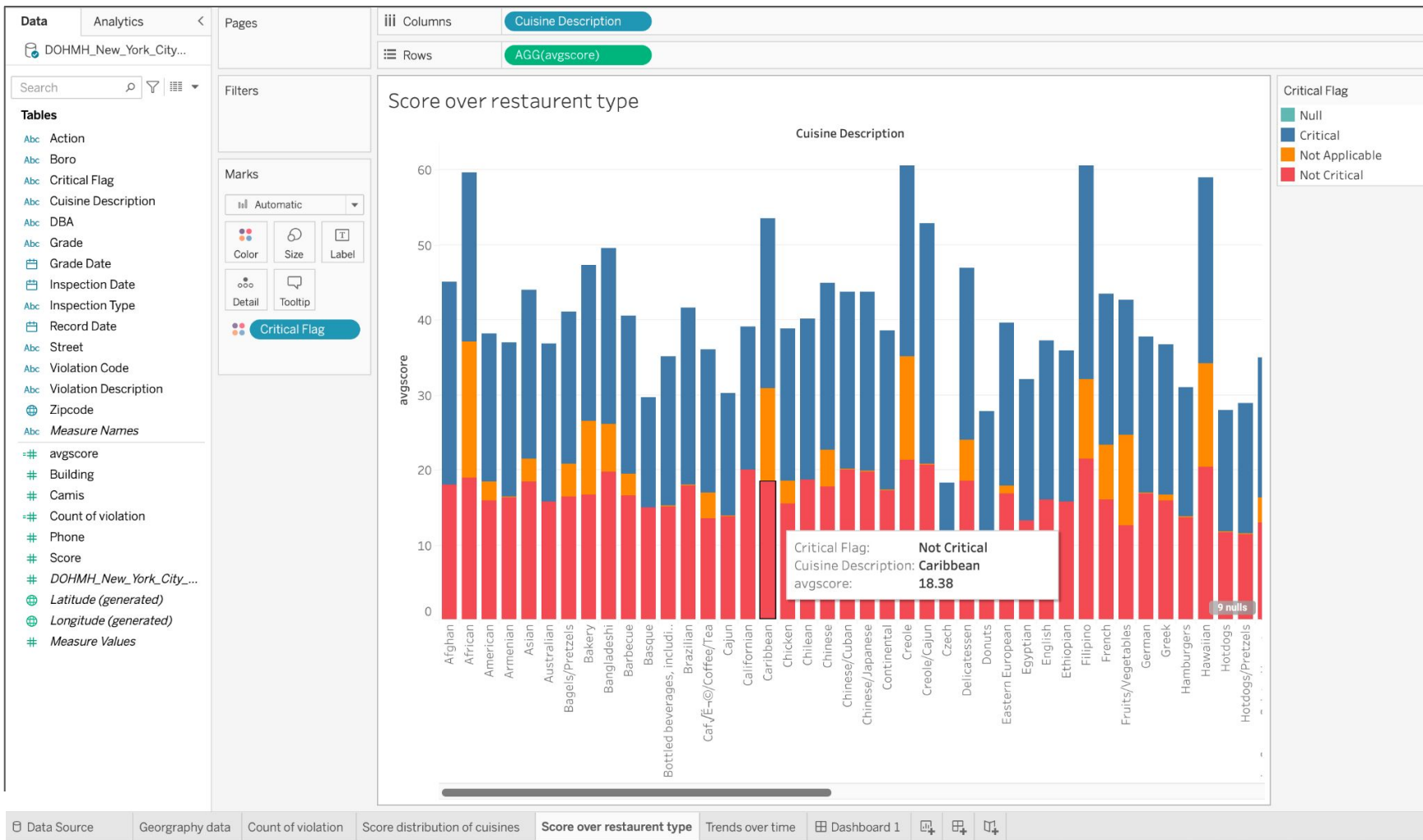
Count of violation

Score distribution of cuisines

Score over restaurant type

Trends over time

Dashboard 1



Tables

- Abc Action
- Abc Boro
- Abc Critical Flag
- Abc Cuisine Description
- Abc DBA
- Abc Grade
- Grade Date
- Inspection Date
- Abc Inspection Type
- Record Date
- Abc Street
- Abc Violation Code
- Abc Violation Description
- Zipcode
- Abc Measure Names
- avgscore
- Building
- Camis
- Count of violation
- Phone
- Score
- DOHMH_New_York_City_...
- Latitude (generated)
- Longitude (generated)
- Measure Values

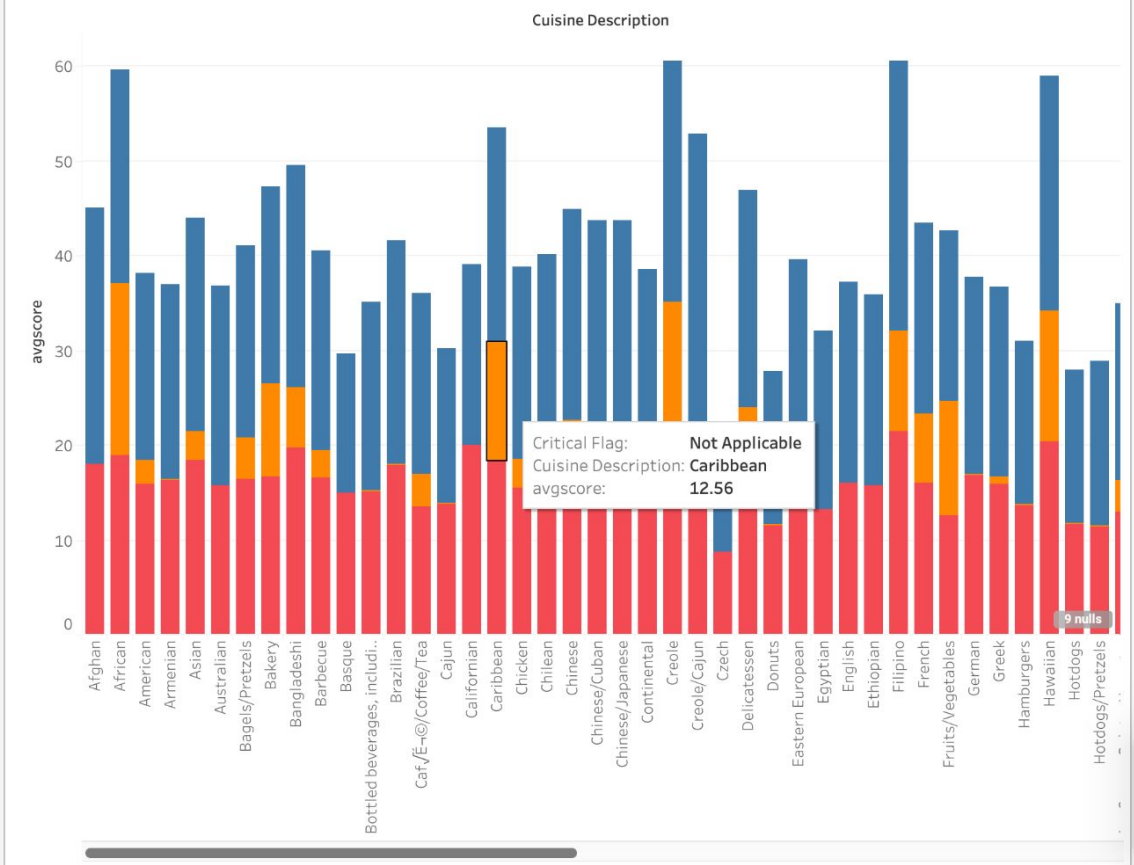
Automatic

Color Size Label

Detail Tooltip

Critical Flag

Score over restaurent type



Data Analytics

DOHMH_New_York_City...

Search

Tables

- Abc Action
- Abc Boro
- Abc Critical Flag
- Abc Cuisine Description
- Abc DBA
- Abc Grade
- Grade Date
- Inspection Date
- Inspection Type
- Record Date
- Street
- Violation Code
- Violation Description
- Zipcode
- Measure Names
- avgscore
- Building
- Camis
- Count of violation
- Phone
- Score
- DOHMH_New_York_City_...
- Latitude (generated)
- Longitude (generated)
- Measure Values

Pages

Filters

Marks

Automatic

Color Size Label

Detail Tooltip

Critical Flag

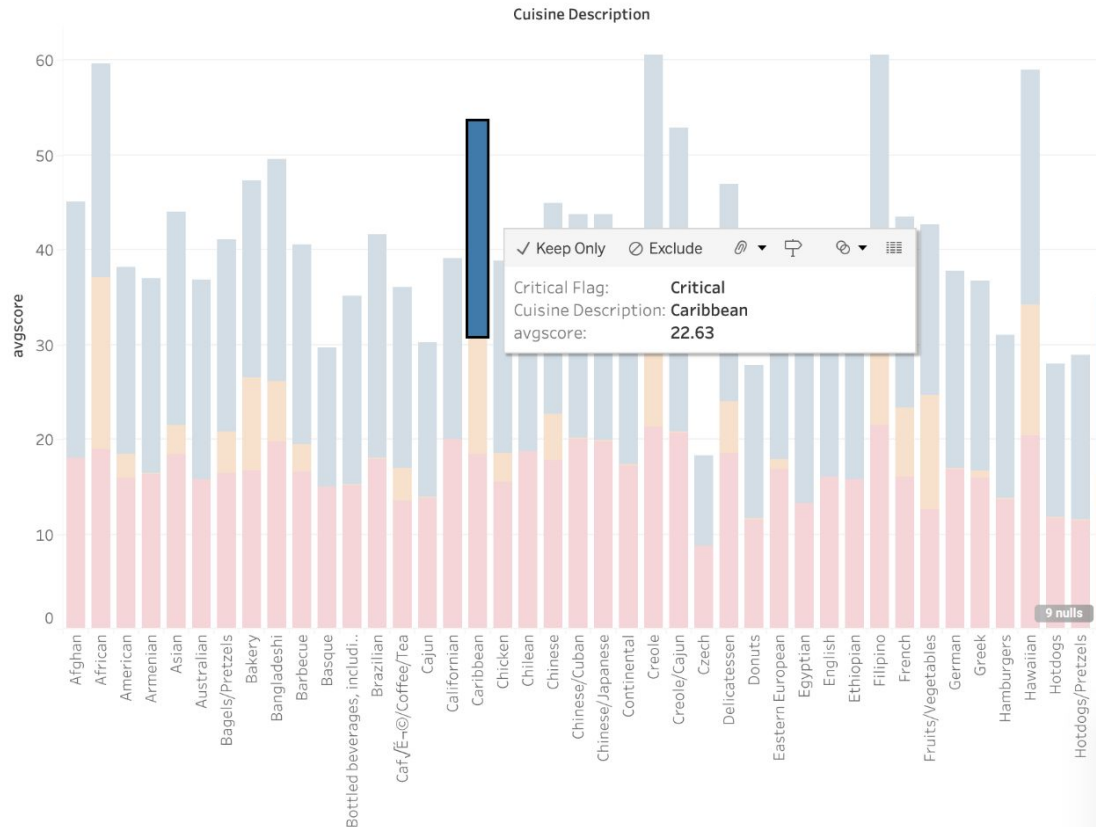
Columns

Cuisine Description

Rows

AGG(avgscore)

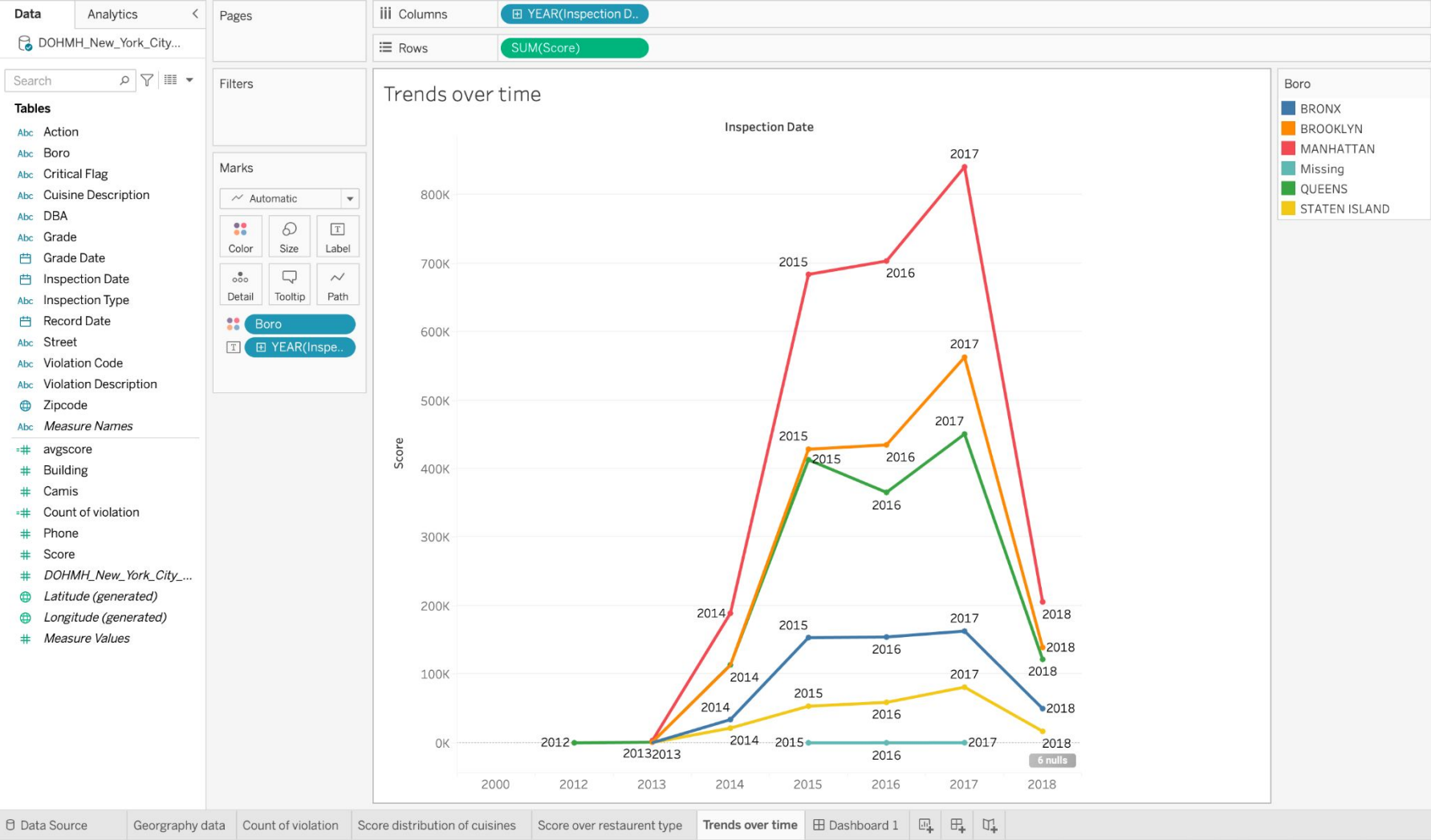
Score over restaurent type

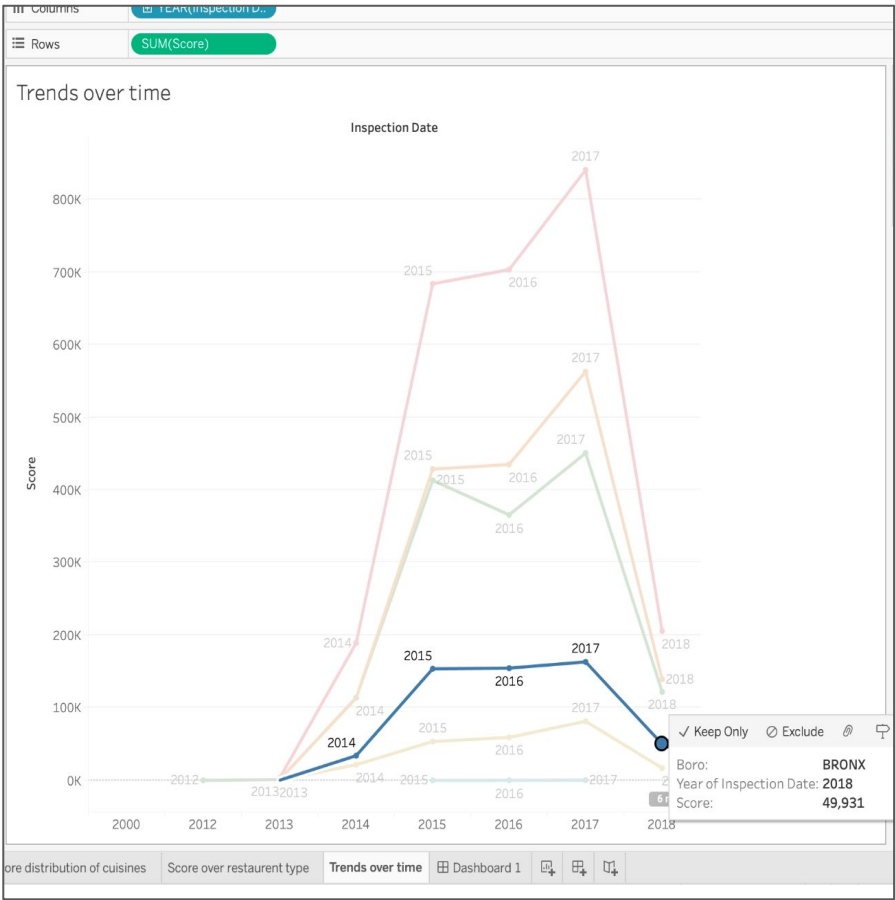
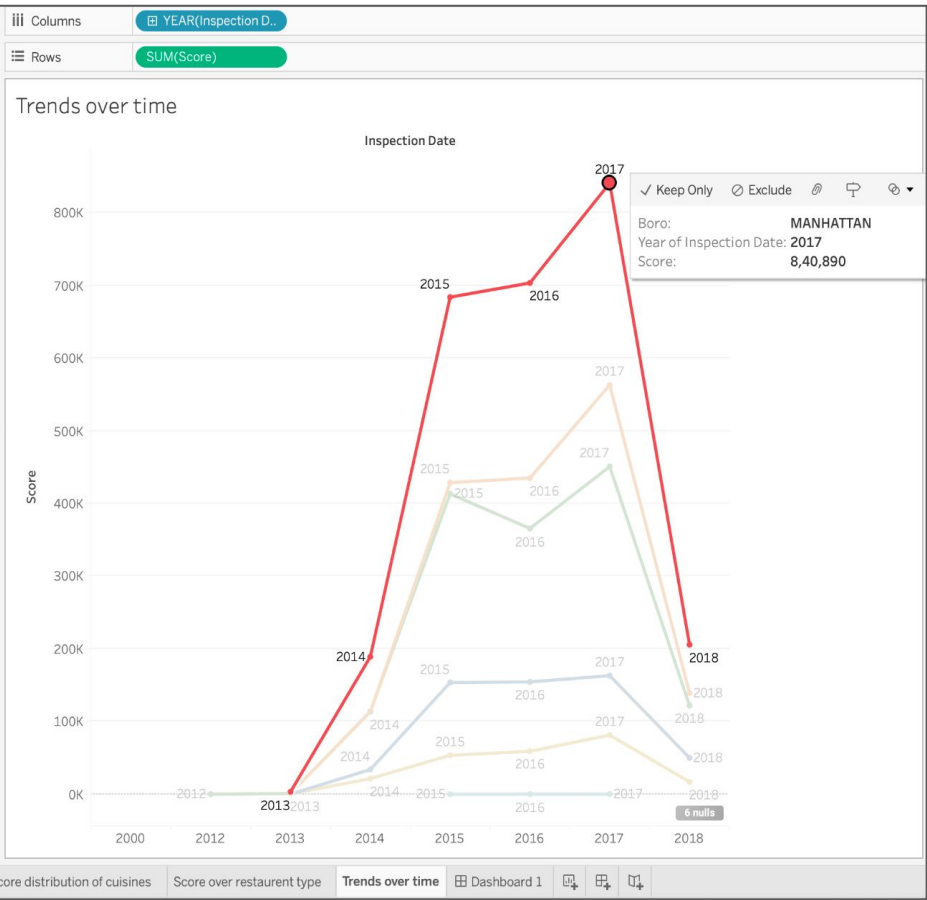


Critical Flag

- Null
- Critical
- Not Applicable
- Not Critical







Dashboard

Layout

Default

Phone

Device Preview

Size

Desktop Browser (1000 x 8...

Sheets

Geography data

Count of violation

Score distribution o...

Score over ...

Trends over time

Objects

Horizontal Container

Vertical Container

Text

Extension

Ask Data

Data Story

Image

Blank

Workflow

Web Page

Tiled

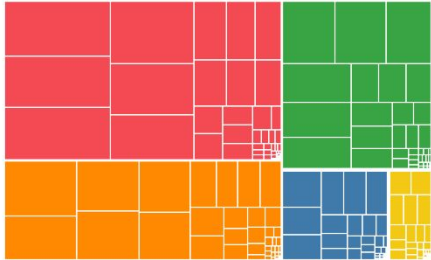
Floating

Show dashboard title

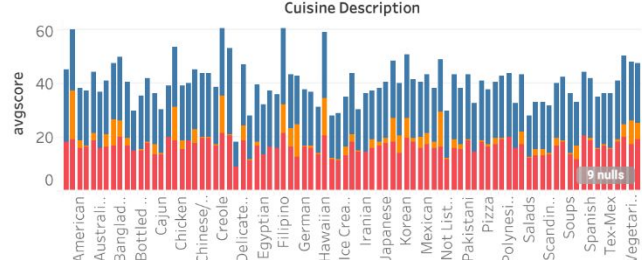
Average Score of restaurant in different areas.



Violations in the Boros



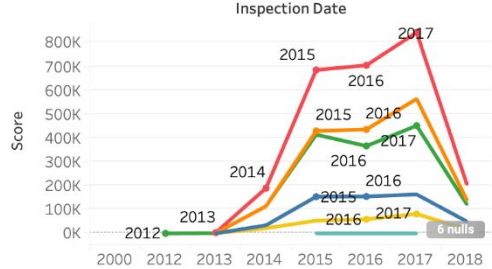
Score over restaurent type



Score distribution of cuisines

Cuisine Des..	BRONX	BROOKLYN	MANHATTAN
Afghan		1,005	
African	9,523	5,985	
American	90,657	3,00,288	
Armenian	39	1,075	
Asian	579	18,470	
Australian		650	
Bagels/Pret..	811	14,726	
Bakery	18,918	62,931	

Trends over time



Boro

☒ (All)

☒ BRONX

☒ BROOKLYN

☒ MANHATTAN

☒ Missing

☒ QUEENS

☒ STATEN IS.

Boro

☒ (All)

☒ BRONX

☒ BROOKLYN

☒ MANHATTAN

☒ Missing

☒ QUEENS

☒ STATEN IS.

Critical Flag

☒ Null

☒ Critical

☒ Not Applic..

☒ Not Critical

Avg. Score

4.00

38.88