

Mobility Services Analytics Dashboard: Sales, Performance & Customer Insights

Total Revenue

15,593,730

Order Value

Total Number of Orders

2,513.00

No : of Orders

Average Revenue per Service Category

7,796,865.00

avg

Minimum Order Value by Service Type

6,965,320.00

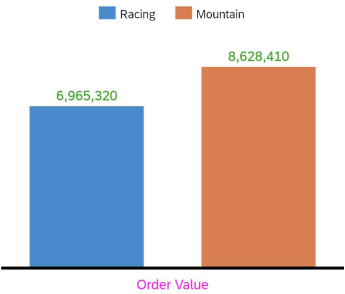
min_val

Maximum Order Value by Service Type

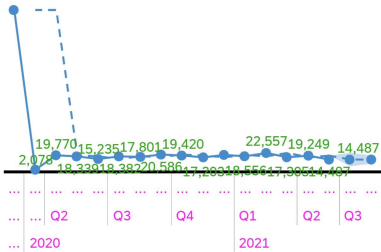
8,628,410.00

max_val

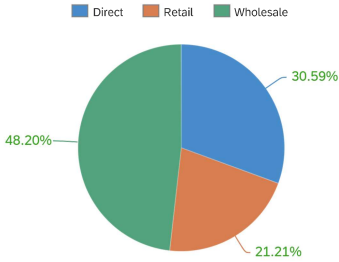
Revenue by Service Type



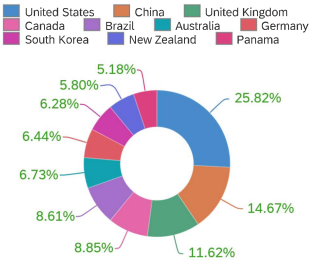
Sales Performance over Time



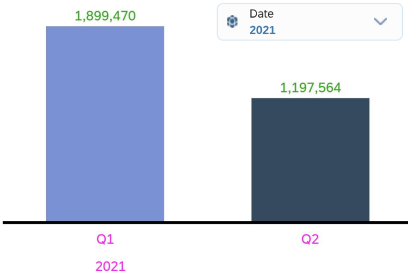
Revenue Contribution by Customer Type



Revenue Contribution by Customer Type



Quarterly Revenue Comparison



Revenue of 2019, Revenue of 2020 and others

