

title

# super market sales dashboard

total income

15.45K

Sum of gross income

totoal quantity

5580

Sum of Quantity

average

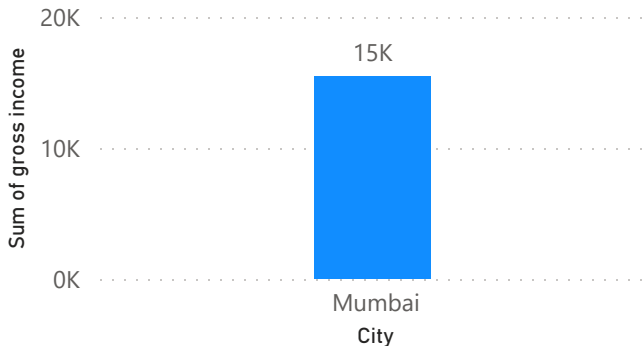
6.87

Average of Rating

City

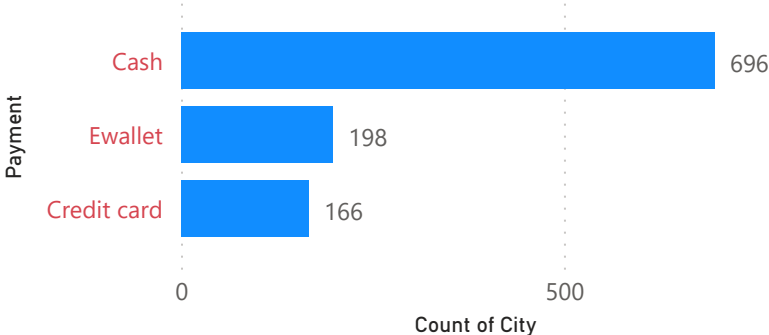
- ☐ Delhi
- ☐ Hyderabad
- ☒ Mumbai

Sum of gross income by City

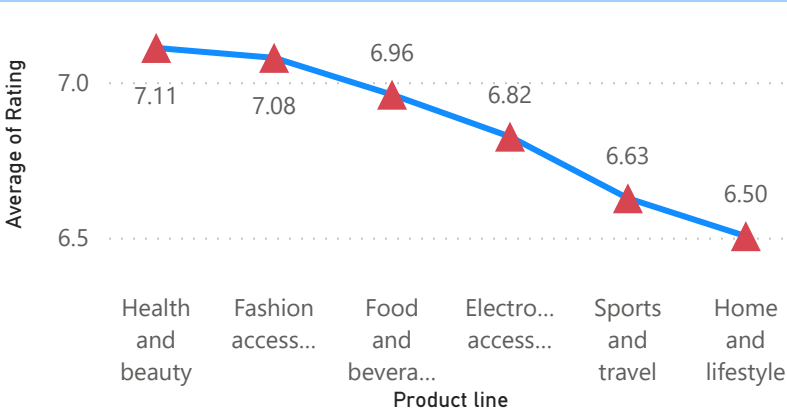


Count of City by Payment and City

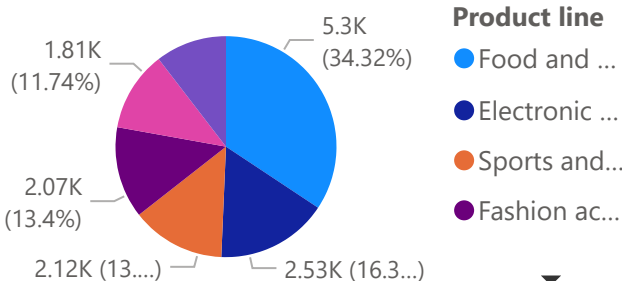
City ● Mumbai



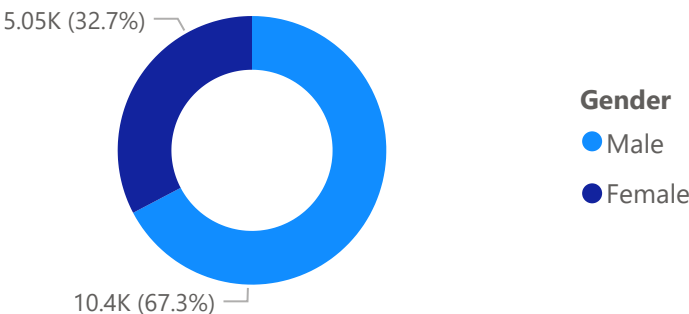
Average of Rating by Product line



Sum of gross income by  
Product line



Sum of gross income by Gender



Product line

Average of Rating

Electronic accessories	6.82
Fashion accessories	7.08
Food and beverages	6.96
Health and beauty	7.11
Home and lifestyle	6.50
Sports and travel	6.63
Total	6.87

## Build visuals with your data

Select or drag fields from the **Data** pane onto the report canvas.

