

MADHAV ECOMMERCE SALES DASHBOARD

Qtr 1

Qtr 2

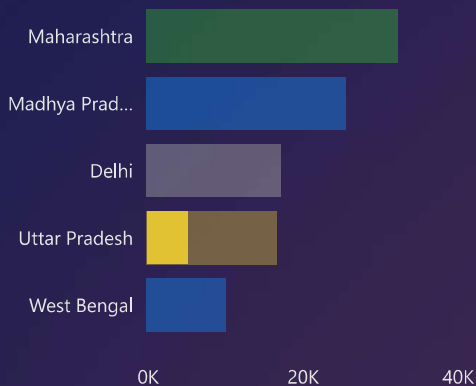
Qtr 3

Qtr 4

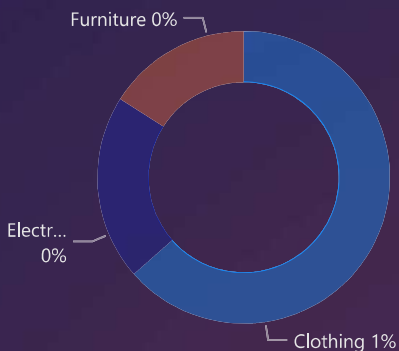
All




Sum of Amount by State



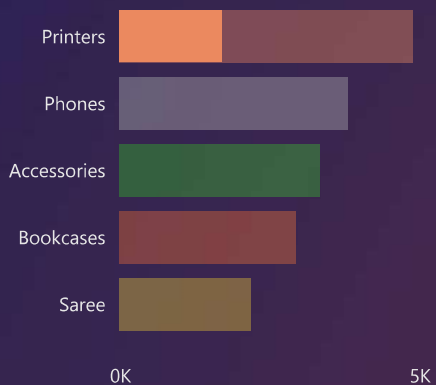
Payment Mode by Category



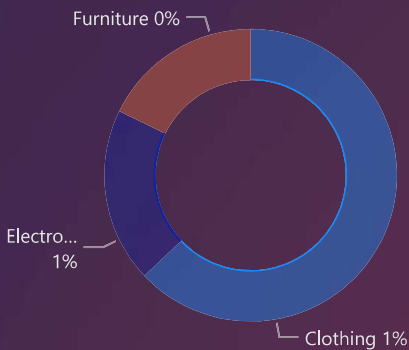
Profit by Month



Sum of Profit by Sub-Category



Quantity by Category



Total Sales

5228

Total Quantity

40

Total Profit

1970

Sum of AvgOrderValue

465

Top-Spend Customers

