


# SUPER STORE SALES DASHBOARD

Category



Region



Sales

522.4K

Profit

67.9K

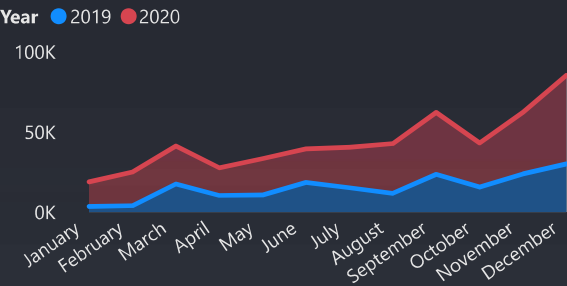
Orders

7298

Ship Days

4

YoY Monthly Sales



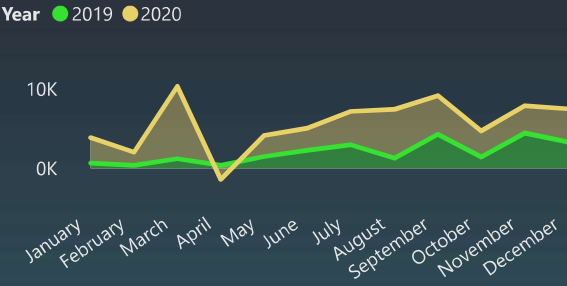
Sub-Category



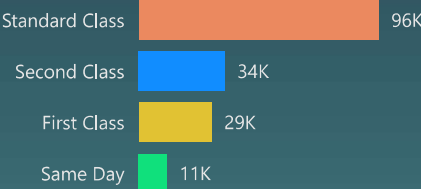
Sum of Sales and Sum of Profit by State



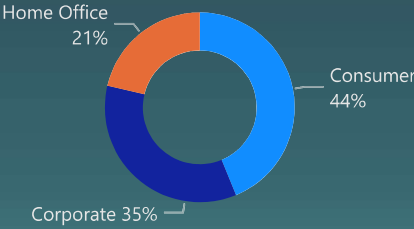
YoY Monthly Profit



Ship Mode



Segment



Region



Payment Mode

