

Employee Count

1470

Active Employees

1233

Attrition Count

237

Attrition Rate

16.1%

Average Age

36.92



# HR EMPLOYEE ATTRITION DASHBOARD



Gender

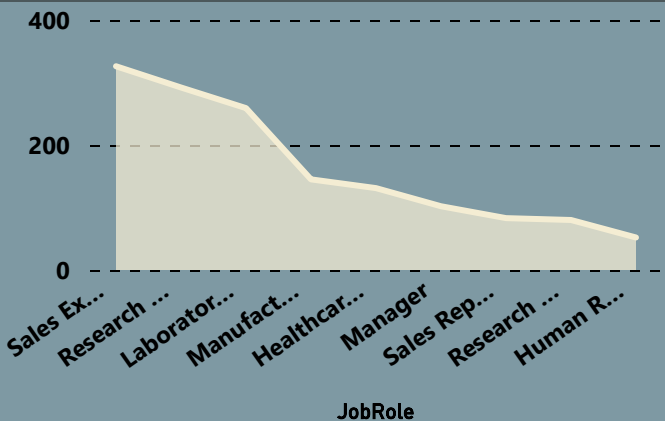
Female

Male

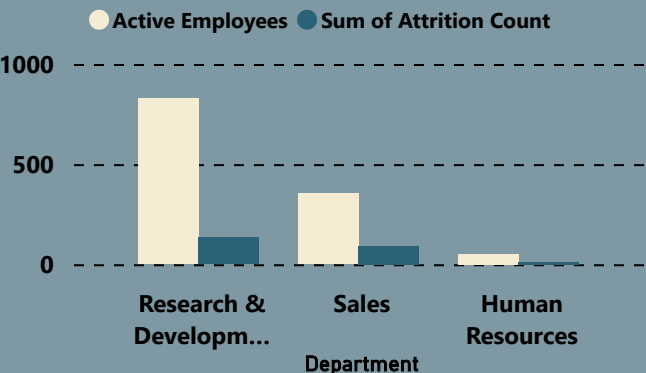
MaritalStatus

All

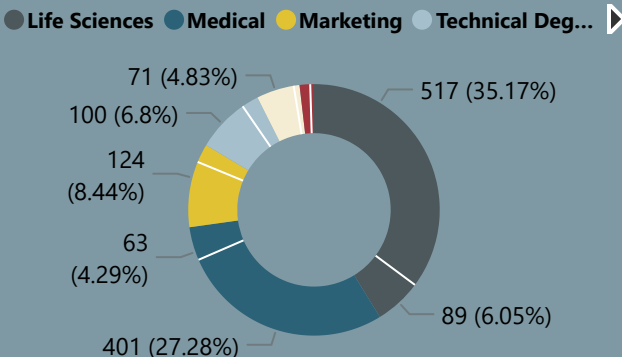
Attrition by JobRole



Active Employees and Attrition Count by Department

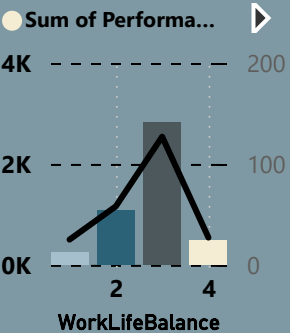


Active Employees and Attrition by EducationField

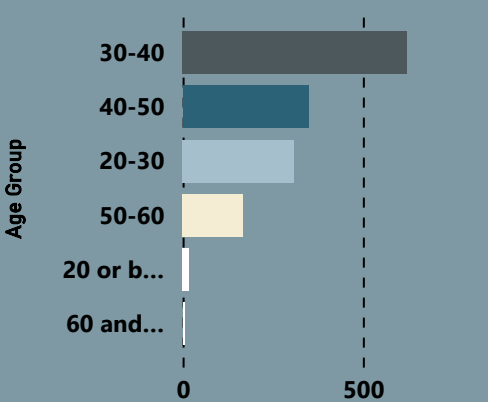


JobRole	1	2	3	4
Healthcare Representative	24	17	42	10
Human Resources	5	14	10	5
Laboratory Technician	36	40	54	10
Manager	20	19	26	10
Manufacturing Director	24	30	45	10
Research Director	15	15	26	10
Research Scientist	41	43	75	10
Sales Executive	53	45	73	10
Total	223	234	369	40

PerformanceRating and Count of Attrition by Work...



Attrition by Age Group



Attrition by YearsAtCompany

