

CAR SALES DASHBOARD | OVERVIEW

Sales Insight

Menu

Overview Dashboard

Details Dashboard

Filters

Body Style

All

Dealer_Na...

All

Transmissi...

All

Engine

All

YTD Total Sales

\$70.8M

23.59%

\$371.2M

MTD Total Sales : \$54.28M

YTD Avg Price

(\$0.12K)

-0.41%

\$28.1K

MTD Avg Price : \$28.26K

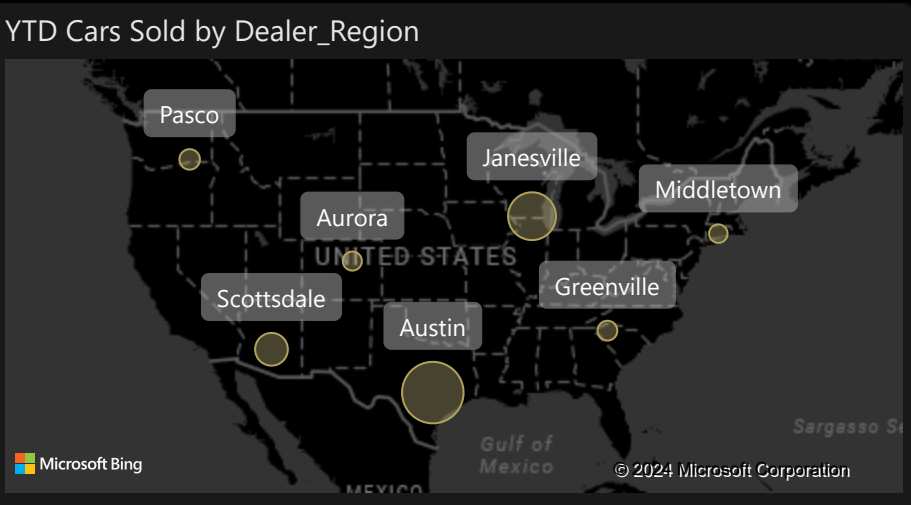
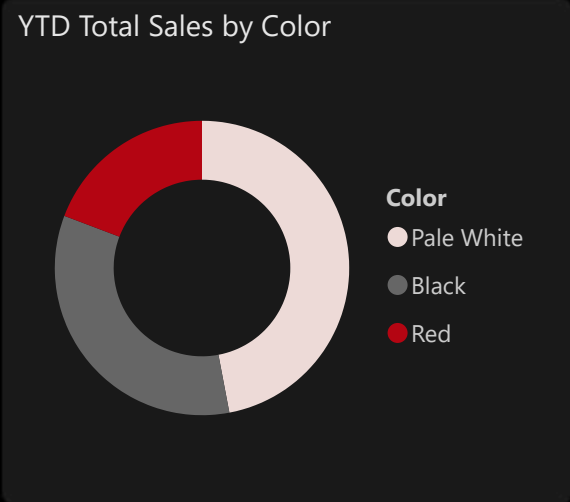
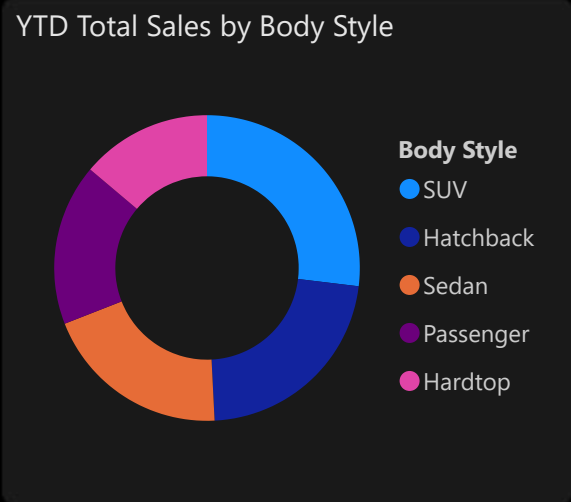
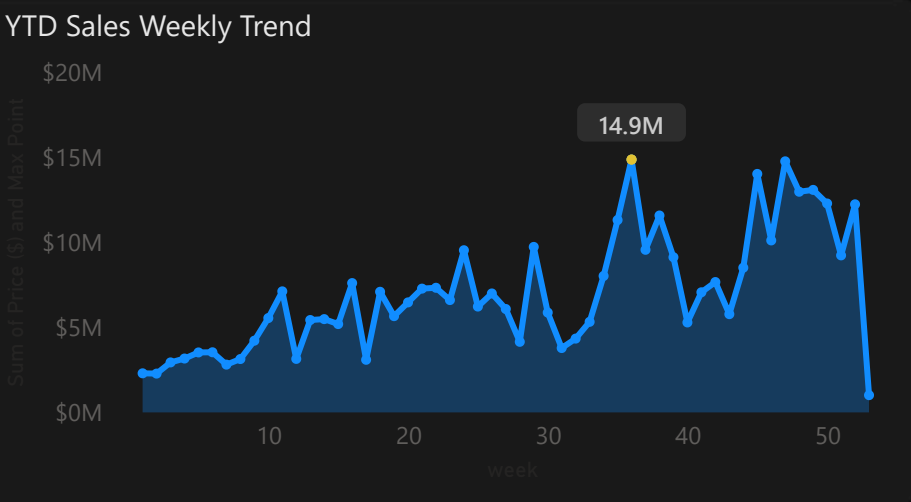
YTD Cars Sold

2.62K

19.73%

13.3K

MTD Cars Sold : \$1.92K



Company Wise Sales Trends

Company	YTD Avg Price	YTD Cars Sold	YTD Total Sales	%GT YTD Total Sales
Acura	25.28K	376.0	\$9.3M	2.52%
Audi	22.40K	259.0	\$5.8M	1.55%
BMW	25.09K	445.0	\$11.4M	3.08%
Buick	31.06K	243.0	\$7.8M	2.11%
Cadillac	42.77K	363.0	\$15.3M	4.13%
Chevrolet	25.39K	1043.0	\$27.1M	7.30%
Chrysler	24.94K	618.0	\$16.0M	4.31%
Dodge	25.84K	949.0	\$25.0M	6.74%