

Food & Beverage Sales Analysis Dashboard

Total Revenue

\$17.91M

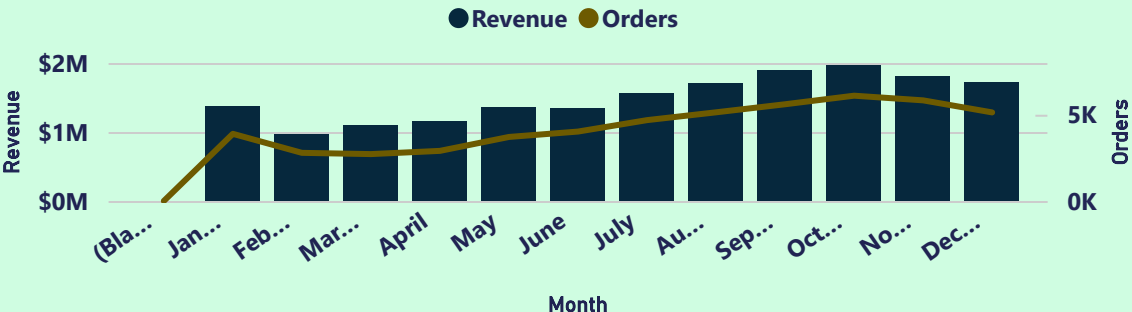
ATP

\$340.7

Total Orders

52.6K

Revenue and Orders by Month

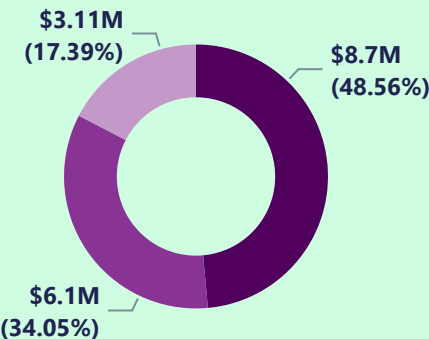


Revenue and Orders by Quarter



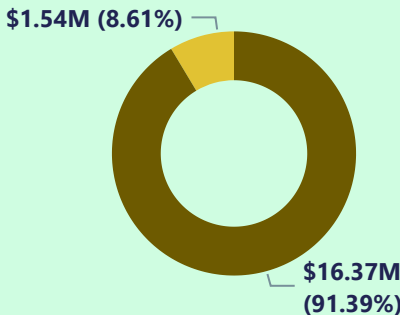
Revenue by Channel

Chan... ● Retail ● Distributor ● Online



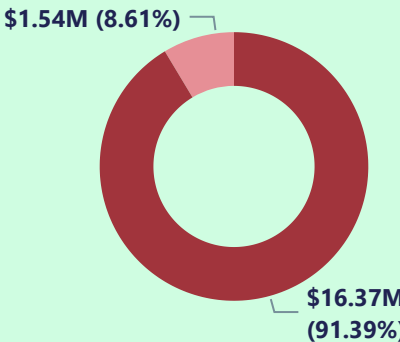
Revenue by ProductCategory

Prod... ● Food ● Drink



Revenue by ProductCategory

Prod... ● Food ● Drink



Salesperson	Orders	ATP	Revenue
Carla Ferreira	9570.0	\$491.9	\$47,07,402.550000007
Estevan Souza	1455.0	\$240.5	\$3,49,897.2200000001
Felipe Goncalves	6285.0	\$266.7	\$16,76,337.0999999997
Gustavo Barros	2497.0	\$266.0	\$6,64,172.2999999996
Gustavo Gomes	6790.0	\$360.4	\$24,47,136.239999999
Isabella Sousa	1772.0	\$491.1	\$8,70,301.8400000002
Julia Silva	2973.0	\$219.3	\$6,52,072.5299999998
Julieta Gomes	99.0	\$263.2	\$26,053.50999999999
Julio Lima	10022.0	\$329.4	\$33,01,482.319999999
Kaua Araujo	2429.0	\$338.2	\$8,21,424.6100000008
Leonardo Cardoso	5901.0	\$272.4	\$16,07,711.699999984
Mateus Costa	2767.0	\$283.8	\$7,85,240.5700000061
Total	52560.0	\$340.7	\$1,79,09,232.48999999

Revenue by Salesperson



Orders by Salesperson



Revenue by ProductGroup

