

Hospital Overview Dashboard

Total Patients

10.00K

Total Revenue

1.03bn

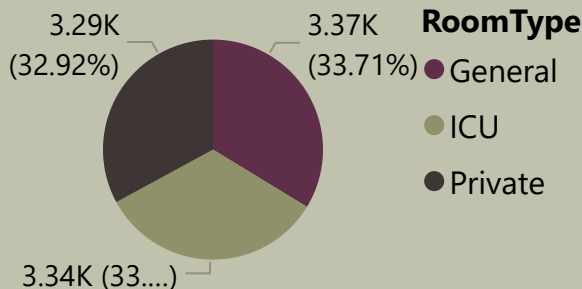
Avg. Feedback Rating

2.99

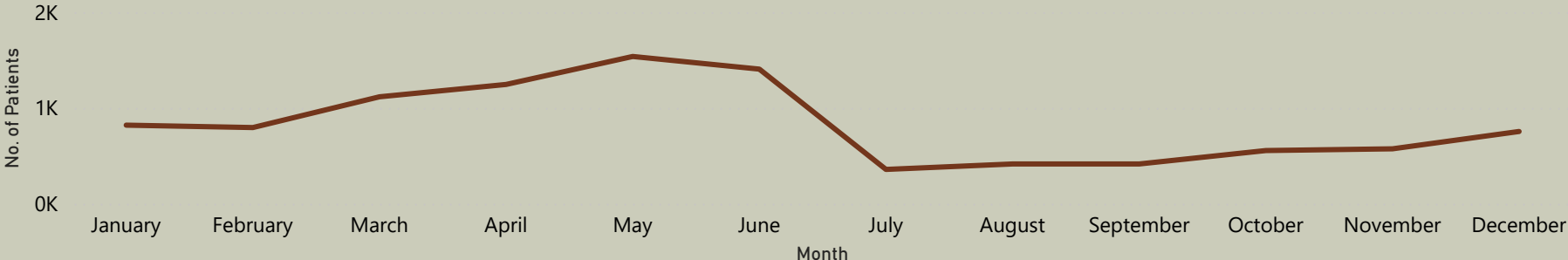
Pending Payment

523.18M

ICU, General, Private occupancy



monthly patient admission trends



Department

All

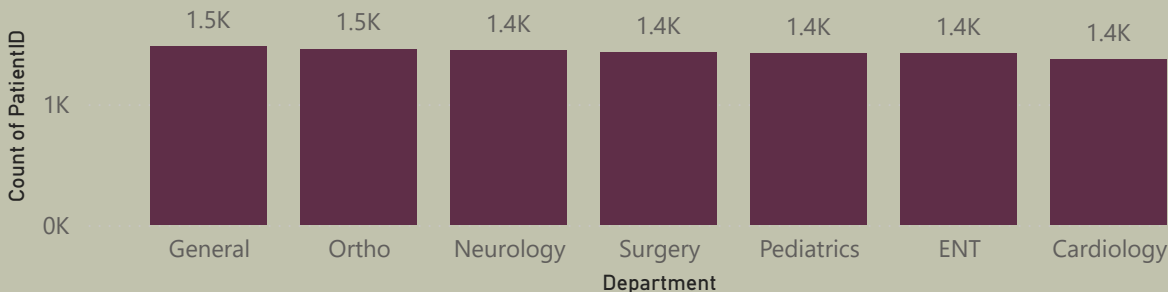
Payment Mode

All

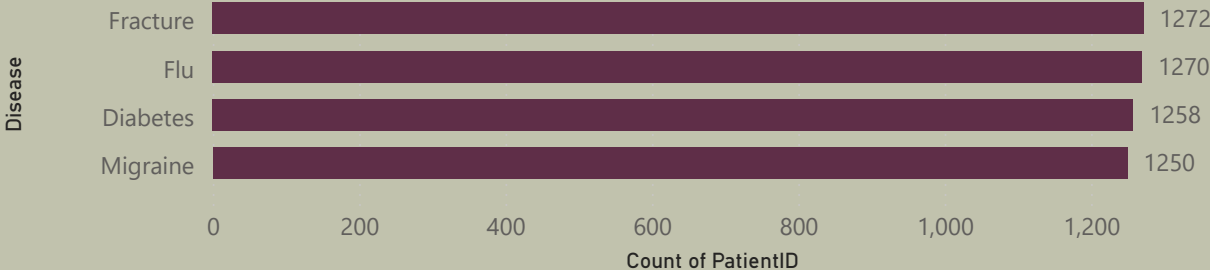
Admission Date

All

Department-wise Patient Count



Top 10 Disease by Patient Count



Doctor & Finance Insights (2024–2025)

DEPARTMENT

☐ Cardiology

PAYMENT MODE

☐ Card

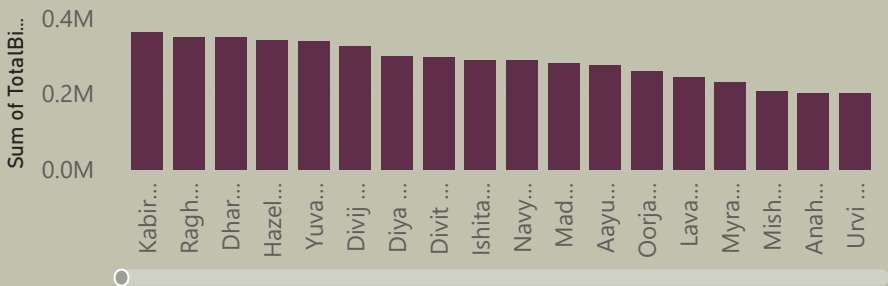
GENDER

☐ Female

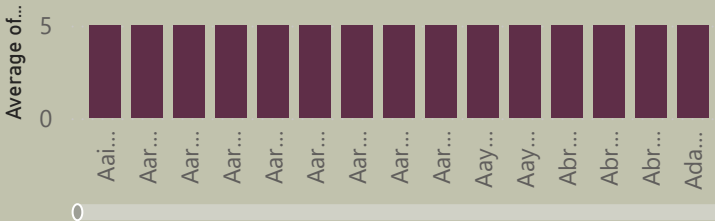
Doctor-wise Patient Count (Consultations)



Doctor-wise Total Revenue



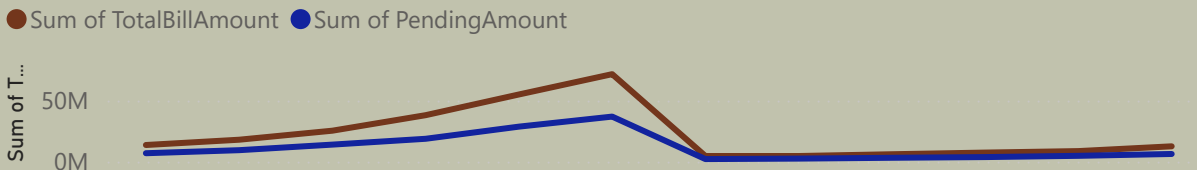
Average Feedback Rating per Doctor



Top 10 Diseases by Patient Volume



Monthly Revenue vs Pending Payments



Doctor Summary Table

DoctorName	Department	Count of PatientID	Sum of TotalBillAmount	Average of FeedbackRating	Sum of PendingAmount
Aarav Dar	Cardiology	1	31,687.65	4.00	25,772.64
Aarna Dutt	Cardiology	1	169,120.70	1.00	106,452.54
Aarna Keer	Cardiology	1	144,636.69	4.00	142,098.06
Aarna Kuruvilla	Cardiology	1	180,800.41	5.00	19,309.99
Total		2549	265,339,717.23	3.02	136,717,100.18



☐ Cardiology

☐ Adoni

☐ Female

Gender

- Other
- Male
- Female

Gender	Count	Percentage
Other	491	34.43%
Male	483	33.87%
Female	452	31.7%

AgeGroup	Count of PatientID
65+	400
0-18	300
19-35	250
36-50	220
51-65	200

Department	Patients
Surgery	1100

AgeGroup ● 0-18 ● 19-35 ● 36-50 ● 51-65 ● 65+



Gender ● Female ● Male ● Other

Payment Method	Female	Male	Other
Insurance	120	110	140
Cash	110	110	130
Card	110	110	130
UPI	100	120	130

Age Group	Count of Patient
2	308
4	289
	276
	267
	286

PatientID	PatientName	AgeGroup	Gender	City	Department	PaymentMode	Sum of FeedbackRating
0082a1da-6249-44f7-822d-5f356616ed4e	Eshani Bhatt	51-65	Female	Nashik	Surgery	Card	5
00e99344-962d-4295-89c4-6fcae8bf4d2c	Nehmat Dutt	0-18	Female	Kolkata	Surgery	Insurance	5
021440f1-2ac6-4a3d-9bb8-08270a47057f	Nakul Ramesh	51-65	Other	Munger	Surgery	UPI	5
Total							4212

Total

4212

Disease Insights (2024–2025)

DEPARTMENT

☐ Cardiology

AGE GROUP

☐ 0-18

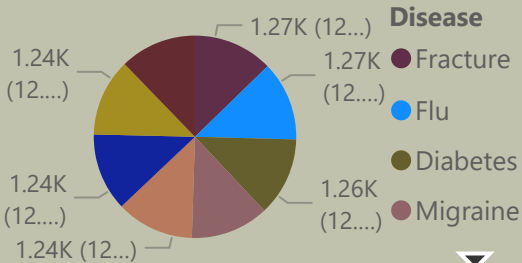
GENDER

☐ Female

CITY

☐ Adoni

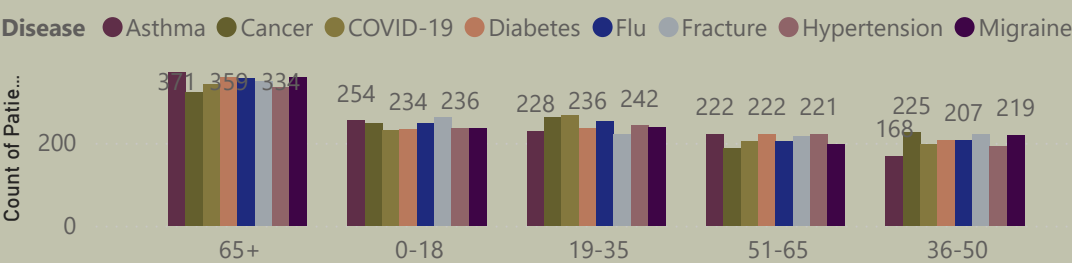
Disease Distribution



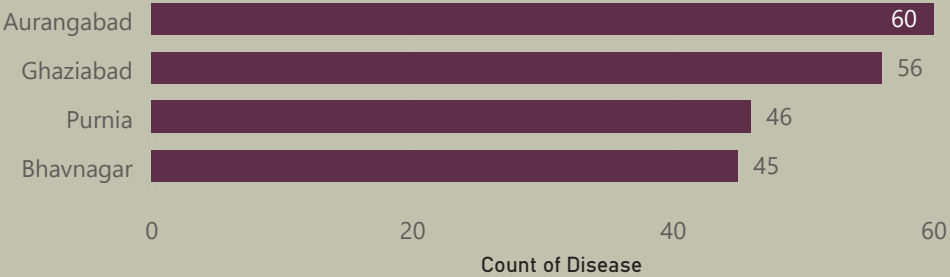
Top 10 Diseases by Patient Count



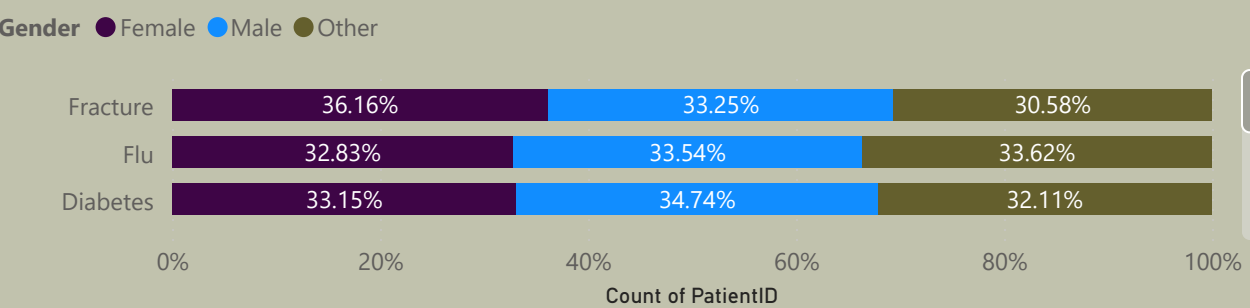
Disease Count by Age Group



Disease Count by City



Disease Count by Gender



Disease	PatientID	Sum of FeedbackRating	Sum of TotalBillAmount	Gender	AgeGroup
Fracture	00045fb8-3844-44cb-9cc2-709320d753e5	1	82,946.22	Male	0-18
Asthma	00197d8a-fc03-41c1-a1c3-ba5f17bb39fe	4	149,901.21	Female	65+
Fracture	001b92c5-b021-4e38-b267-0d3efb1d5350	4	65,411.26	Other	51-65
Total		29930	1,033,409,702.90		

Executive Summary & Key Insights

Most Common Disease:

Flu (225 patients)

Highest Age Group:

19–35 years

Top Patient City:

Delhi NCR

Most Active

Department:

- **Flu and Diabetes are the most common diseases.**
- **Cancer and Asthma show seasonal behavior.**
- **Lifestyle diseases form a major portion.**

- **Majority patients fall in the 19–35 age range.**
- **Male patients slightly higher than female.**
- **Delhi NCR contributes maximum patient load.**

- **Cardiology and General Medicine are busiest.**
- **UPI and Cash are top payment methods.**
- **Average patient feedback is 3.9/5.**

- **Cardiology generates highest revenue.**
- **Cancer and Surgery cases bring high billing.**
- **Pending payments are minimal.**

Recommendations:

1. **Increase staff allocation in Cardiology & General Medicine.**
2. **Improve digital payment awareness for 50+ age patients.**