

Superstore sales Dashboard

Sum of Sales

678.78K

Sum of Profit

91.52K

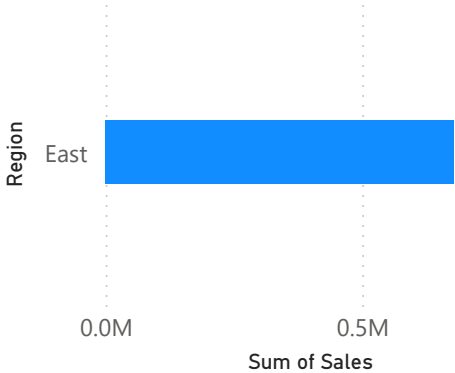
Sum of Quantity

11K

Sum of Discount

414.00

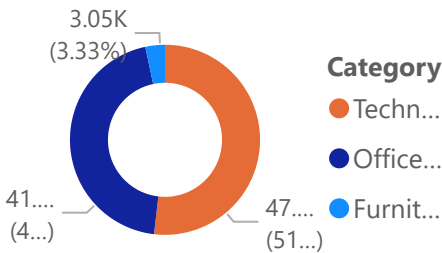
Sum of Sales by Region



Category

- Furniture
- Office Supplies
- Technology

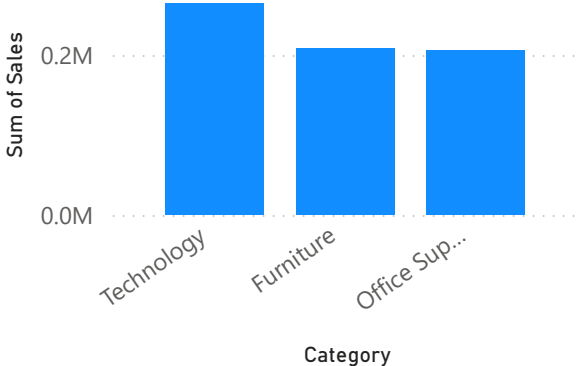
Sum of Profit by Category




Region

- Central
- East
- South
- West

Sum of Sales by Category



Sum of Sales by Sub-Category



Sum of Sales by Order Date

