



Overview	Detailed Analysis	Sentiment Analysis	Customer Portfolio
----------	-------------------	--------------------	--------------------

		Market Cap	Volume (24H)	Price	24H %	Circulating Supp..
BTC		793,110,170,209	28,380,705,331	41,705	▼ -1.98%	532,149,315
ETH		373,138,790,362	15,531,907,399	3,098	▲ 2.85%	3,367,904,896
USDT		83,018,929,064	66,601,365,547	1	▼ 0.00%	2,389,830,135,478
BNB		68,950,465,869	2,038,100,810	422	▲ 4.13%	4,619,589,736
USDC		49,885,979,443	4,138,996,217	1	▼ -0.03%	1,430,153,124,475
XRP		36,399,921,282	1,781,369,628	1	▼ -9.01%	2,799,709,492,974
SOL		35,655,383,413	1,719,141,196	107	▲ 13.73%	14,325,274,488
ADA		31,920,428,976	824,749,134	1	▼ -12.85%	959,585,004,534
DOT		19,042,206,893	820,118,418	19	▼ -5.96%	30,892,497,188
DOGE		18,771,777,857	1,069,216,433	0	▲ 9.40%	3,714,781,400,400
WBTC		11,653,926,136	217,532,137	41,605	▼ -2.12%	7,730,145
ATOM		7,024,293,655	385,512,422	25	▼ -12.09%	0

Binance Coin

Bitcoin

Cardano

Cosmos

Dogecoin

Ethereum

Polkadot












Solana

Tether

USD Coin

Wrapped Bitcoin

XRP



Select any Date Range
8/17/2024 to 9/15/2024

Select any Key Performance Indicator (KPI) ,Crypto and/or Date range to change the visualization. The reference line can be set manually by clicking on any point on the graph.

Select any Key Performance Indicator Price

Price Analysis

Select any Key Performance Indicator ,Crypto and/or Date range to change the visualization.

Select any Crypto and/or Date range to change the visualization.

Select any Crypto and/or Date range to change the visualization.

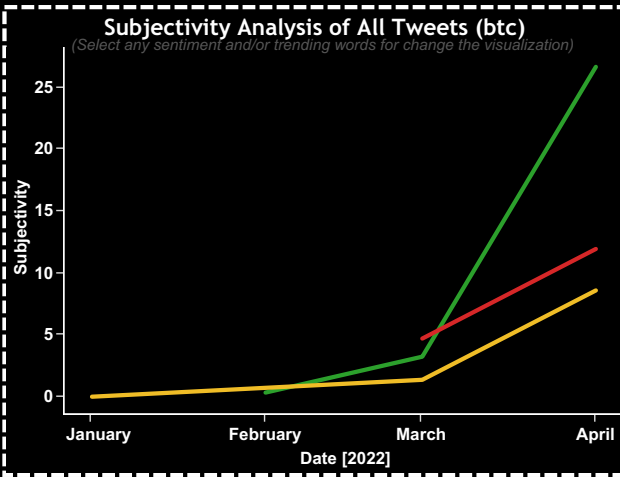
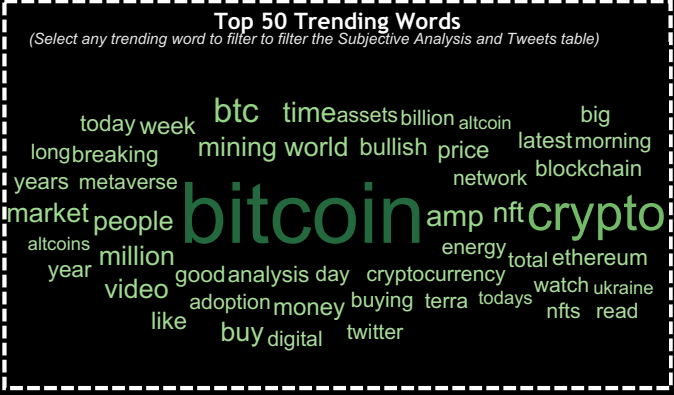
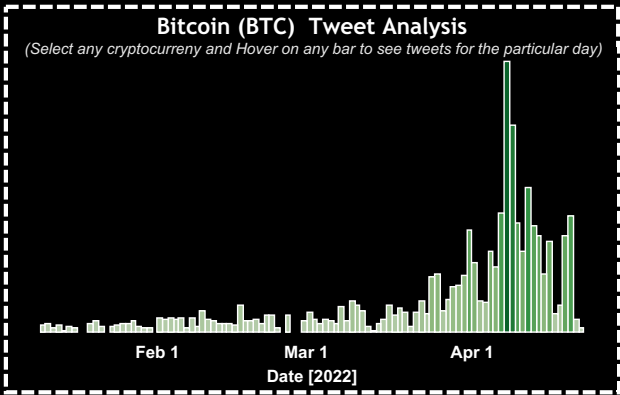
Price Prediction

Crypto Forecast Model (ML)

MarketCap Vs Volume

Select Any Cryptocurrency
Bitcoin (BTC)

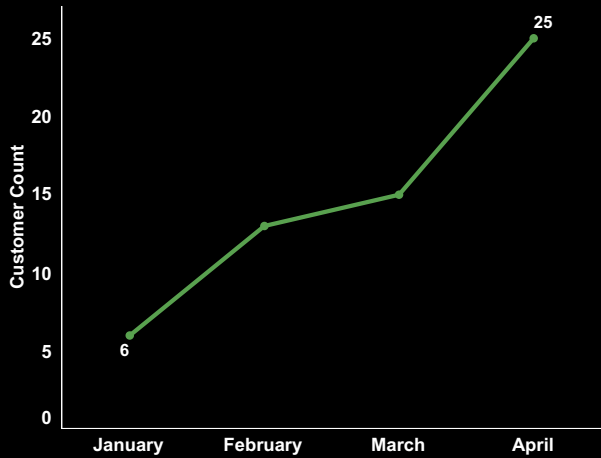
Number Of Occurrences
0 1,090



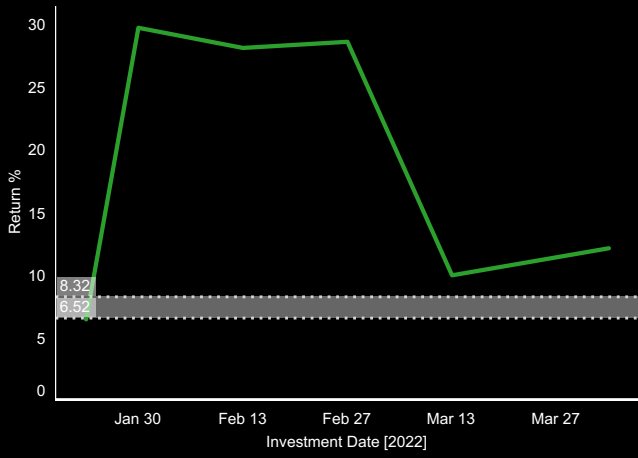
All Tweets for btc

BTC: not a perfect weekly close.	1
: \$BTC Great dip below 43.5k before a push to 50.1k. That's what I see, and that's what I am going with.	0.8
\$BTC Great dip below 43.5k before a push to 50.1k. That's what I see, and that's what I am going with.	0.8
It's good that she doesn't FULLY get it though ☺ Acceptance	

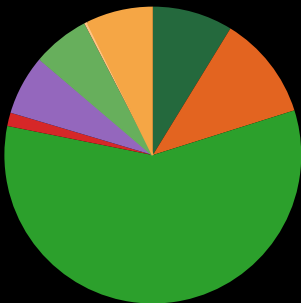
Customer Count



Growth Rate



Returns per Cryptocurrency



Investment Value Vs Current Market Value

