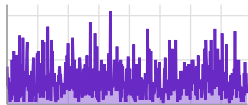
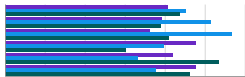


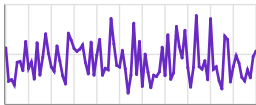
Quantity by Time



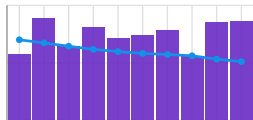
gross income by Product line colored by City



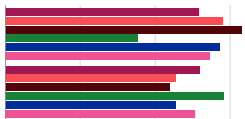
gross income by Date



Unit price and gross income by Date



gross income by Gender colored by Product line



gross income by Gender



gross income by City



gross income by Gender colored by Product line

