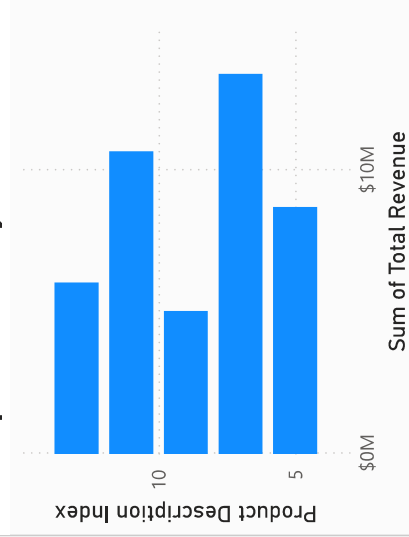


Sales Analytics Dashboard (2017–2019)

Total Revenue

\$79.96M

Top Products by Revenue



Filter by Channel

- Channel
- ☐ Distributor
 - ☐ Export
 - ☒ Wholesale

Filter by Region

Delivery Region Index

2 100

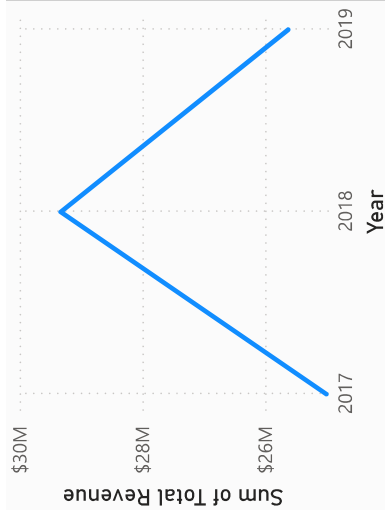
Filter by Date

OrderDate


12-02-2017

12-12-2019

Revenue Trend by Year



Revenue by Sales Channel



Sales by City (Geo Views)

