

blinkit

India's Last Minute App

FILTER PANEL

Outlet Location Type
All

Outlet Size
All

Item Type
All

\$1.20M

TOTAL SALES



\$141

AVG SALES



8523

NO OF ITEMS



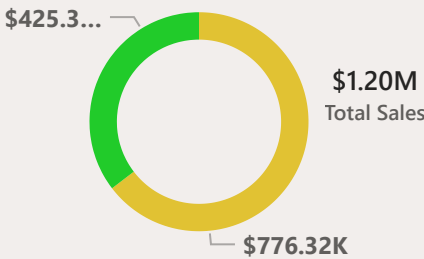
3.9

AVG RATING

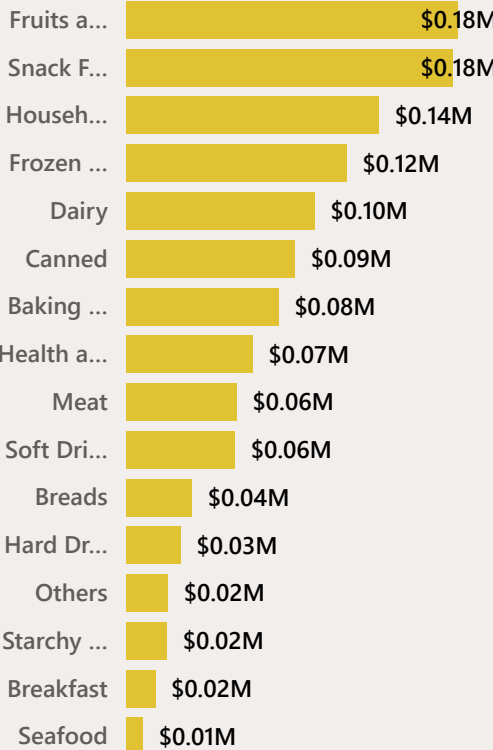


FAT CONTENT

Low Fat Regular

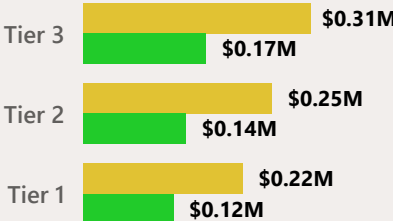


ITEM TYPE

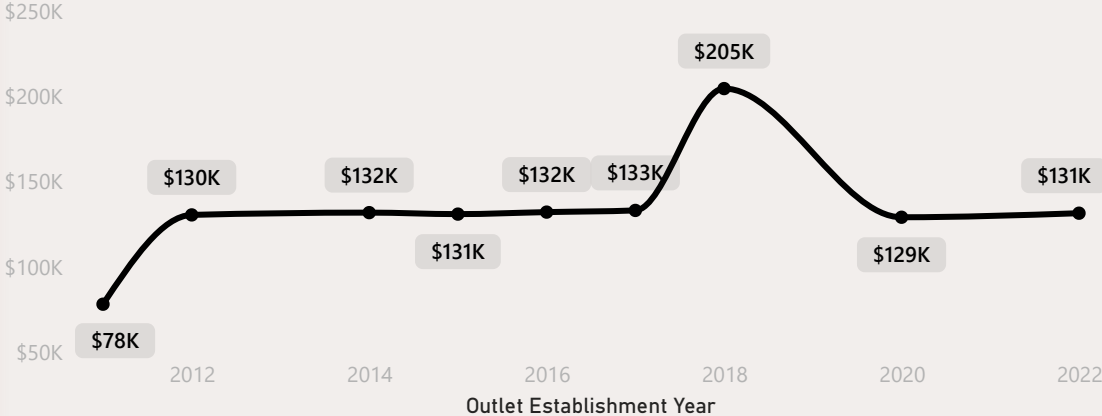


FAT BY OUTLET

Low Fat Regular

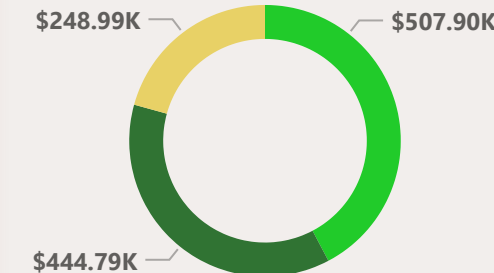


OUTLET ESTABLISHMENT

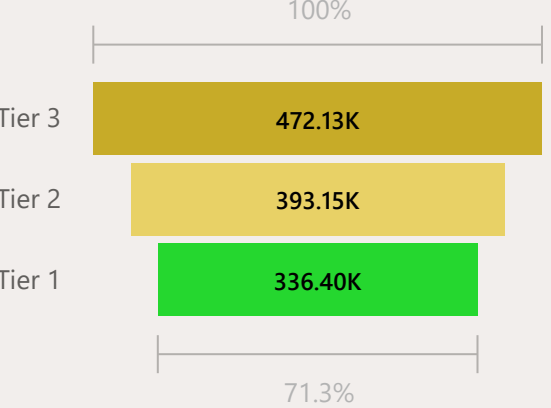


OUTLET SIZE

Medium Small High



OUTLET LOCATION



OUTLET TYPE

| Outlet Type | Total Sales | No of Items | Avg Sales | Avg Rating | Item Visibility |
|-------------------|-------------|-------------|-----------|------------|-----------------|
| Supermarket Type3 | \$130.71K | 935 | \$140 | 4 | 0.06 |
| Supermarket Type1 | \$787.55K | 5577 | \$141 | 4 | 0.06 |
| Grocery Store | \$151.94K | 1083 | \$140 | 4 | 0.10 |
| Supermarket Type2 | \$131.48K | 928 | \$142 | 4 | 0.06 |