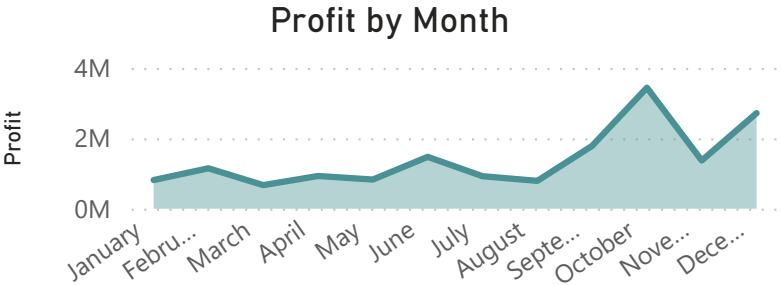
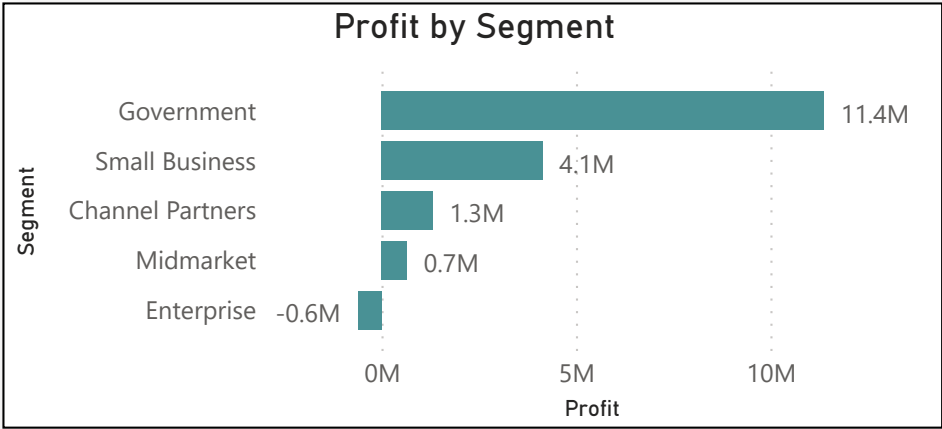
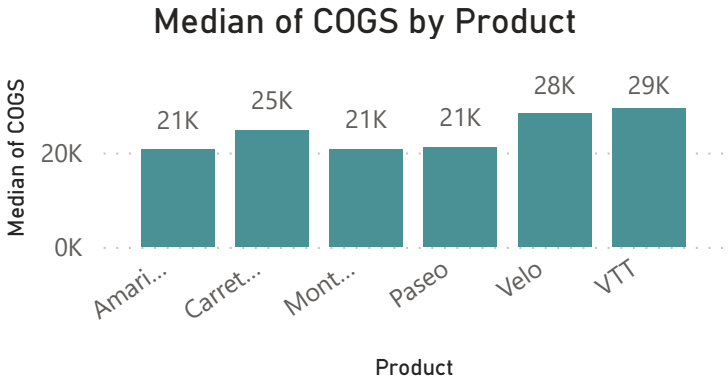
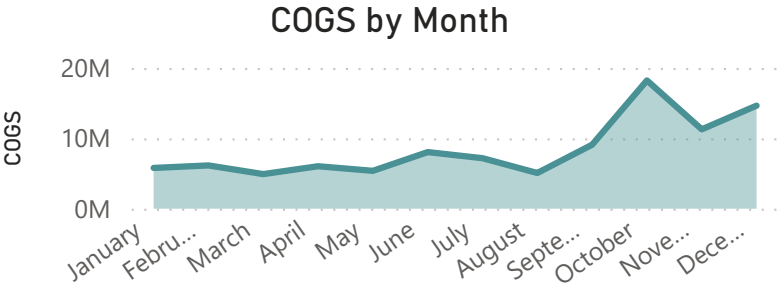
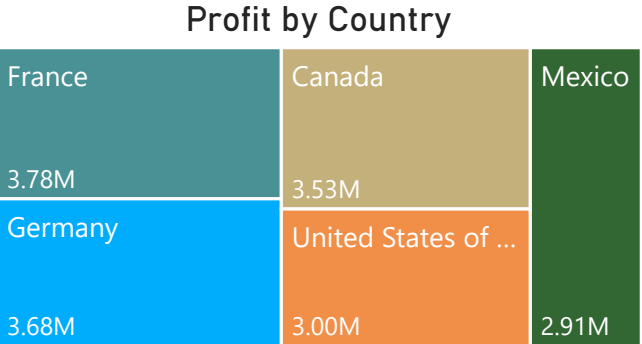
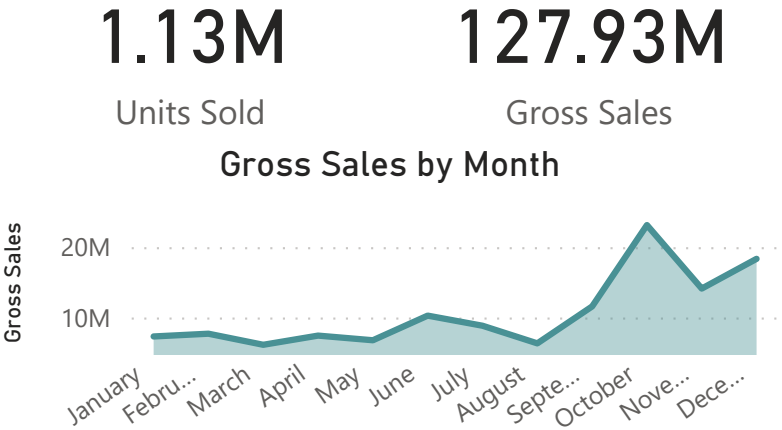
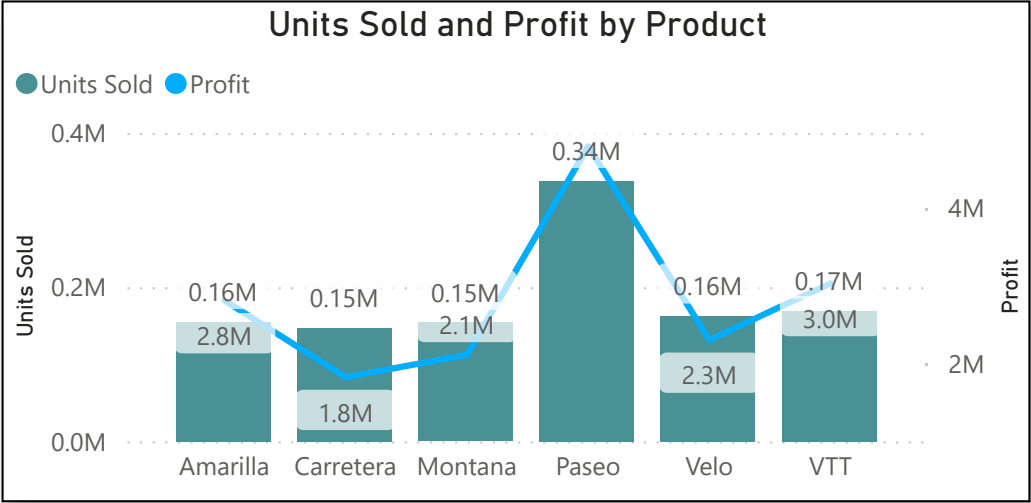



Financial Data Analysis Dashboard



Product	January	February	March	April	May	June	July	August	September	October	November	December	Total
Amarilla	-35,162.55	623,275.00	139,179.00	66,134.40	-32,255.50	126,849.03	26,787.54	106,916.40	635,721.23	682,620.89	75,846.75	398,191.87	2,814,104.06
Carretera	58,392.40	62,347.92	381,527.00	24,140.18	39,864.60	190,785.75	60,198.00	-46,515.31	53,872.32	315,991.72	49,675.27	636,525.04	1,826,804.89
Montana	293,968.40	7,220.82	35,667.90	337,205.50	353,733.16	115,545.32	44,378.65	162,685.90	364,726.62	266,049.36	55,395.43	78,177.82	2,114,754.88
Paseo	391,609.34	91,362.40	47,876.05	160,125.30	403,172.83	622,671.81	433,175.49	64,795.98	222,557.12	323,605.99	1,106,605.22	929,880.43	4,797,437.95
Velo	33,366.28	-20,943.75	55,917.36	89,802.30	23,387.31	385,862.35	333,606.00	71,311.45	11,556.90	1,079,709.31	85,740.28	156,676.68	2,305,992.47
VTT	71,854.82	385,285.00	9,699.56	252,576.90	40,737.66	32,039.56	25,720.00	431,872.00	498,301.08	771,803.75	-3,160.45	517,878.14	3,034,608.02
Total	814,028.68	1,148,547.39	669,866.87	929,984.57	828,640.06	1,473,753.82	923,865.68	791,066.42	1,786,735.27	3,439,781.02	1,370,102.50	2,717,329.98	16,893,702.26