

SALES ANALYSIS | AMAZON PRODUCTS



\$2.18M

YTD SALES

\$811.09K

QTD SALES

27.75K

YTD Products Sold

19.42M

YTD Reviews

FILTER

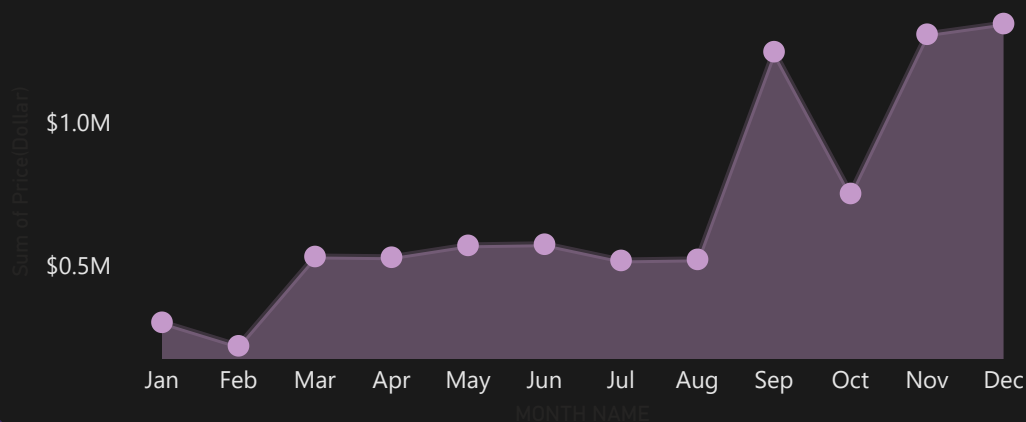
Product ...

All

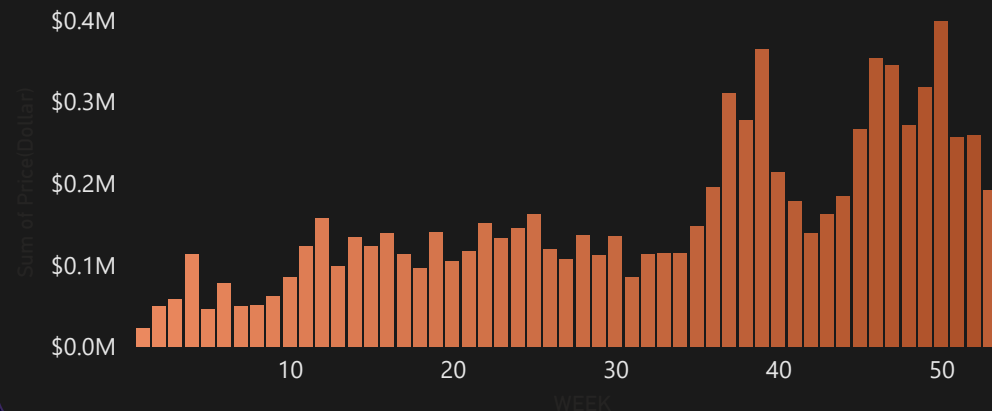
Qtr

All

Sales by Month




Sales be Week



Sales by Product Category

Product Category	YTD SALES	QTD SALES	% YTD SALES
Men Shoes	\$940,266.00	\$325,090	43.18%
Camera	\$492,521.00	\$188,381	22.62%
Men Clothes	\$357,644.00	\$136,700	16.42%
Car Accessories	\$237,290.00	\$91,359	10.90%
Toys	\$110,839.00	\$30,382	5.09%
Mobile & Accessories	\$39,178.00	\$39,178	1.80%
Total	\$2,177,738.00	\$811,090	100.00%

Top 5 Products by YTD Sales



Top 5 Products by YTD Reviews

