

SALES ANALYSIS

This report shows a summary of the sales and the financial performance of ABC Limited from September 2013-December 2014

Product: All Country: All Discount Band: All

Total Sales
118.73M

M/M +11.24%
Y/Y +349.46%

COGS
101.83M

M/M +10.86%
Y/Y +351.85%

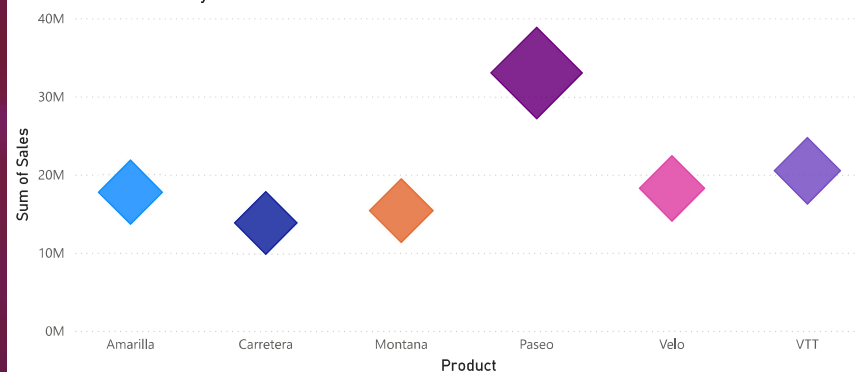
Units Sold
1.13M

M/M +10.00%
Y/Y +325.36%

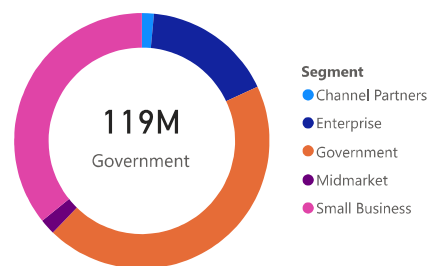
Profit Margin
14%

M/M +2.14%
Y/Y -3.09%

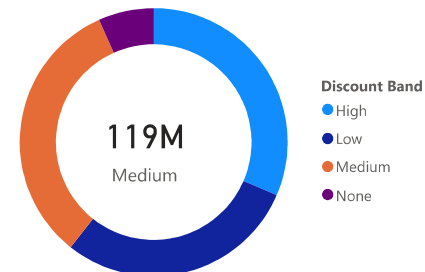
Sales and Units Sold by Product



Sum of Sales by Segment



Sum of Sales by Discount Band



Sales by Month Name

