

Customer Transaction Report

Revenue

55.3M

Interest

7.8M

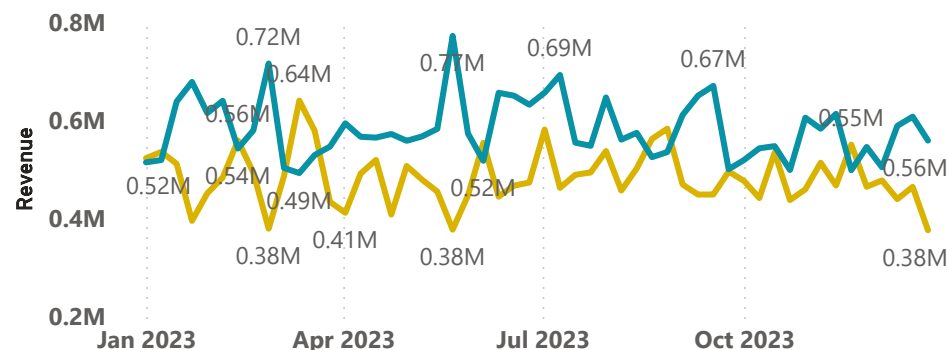
Income

576M

Customer
Satisfaction
Score

3.19

Revenue Vs Gender



Q4

Q3

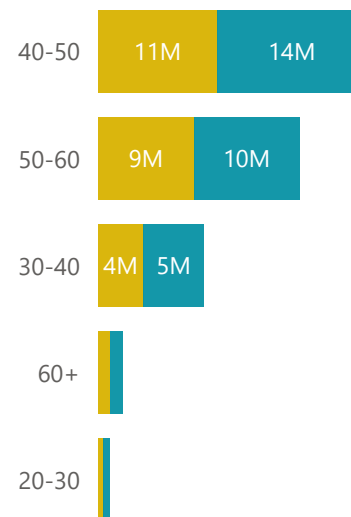
Q2

Q1

Week_Start_Date

All

Revenue by Age Group



M

30M

F

25M

medium

low

high

Silver

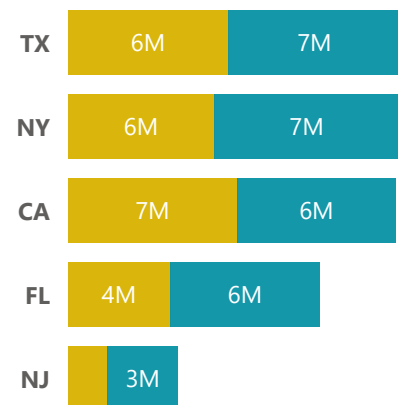
Blue

Gold

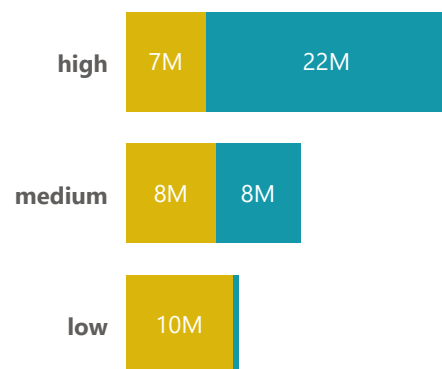
Platin...

Customer_Job	Sum of Revenue	Sum of Total_Trans_Amt	Sum of Income
Blue-collar	6904279	5488838	72262158
Businessman	17387832	14285412	186959919
Govt	8111701	6507875	88773989
Retirees	4535184	3623120	48675030
Selfemployed	8261758	6395026	75313288
White-collar	10114656	8221742	103930055
Total	55315410	44522013	575914439

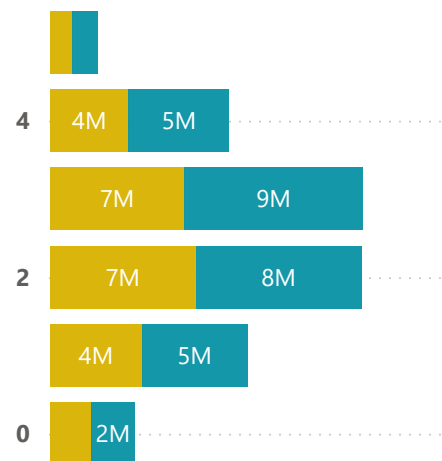
Top 5 States



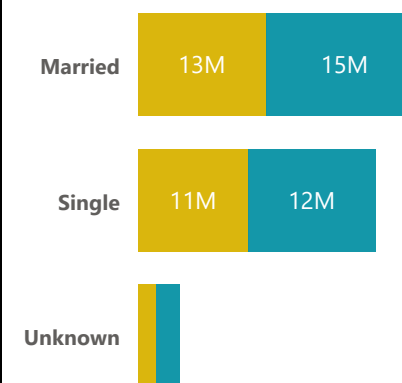
Salary Group



Dependent Count



Marital status



Education Level

