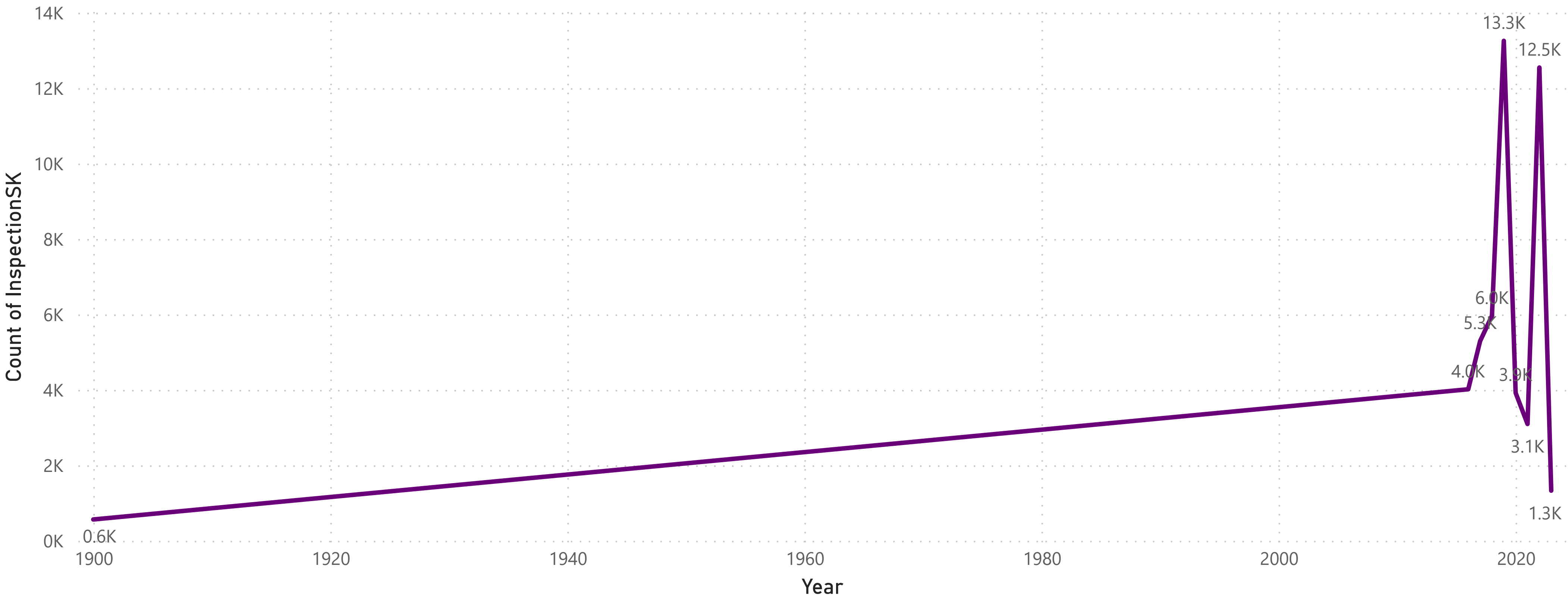


67.81K

Count of InspectionSK

Count of InspectionSK by Year



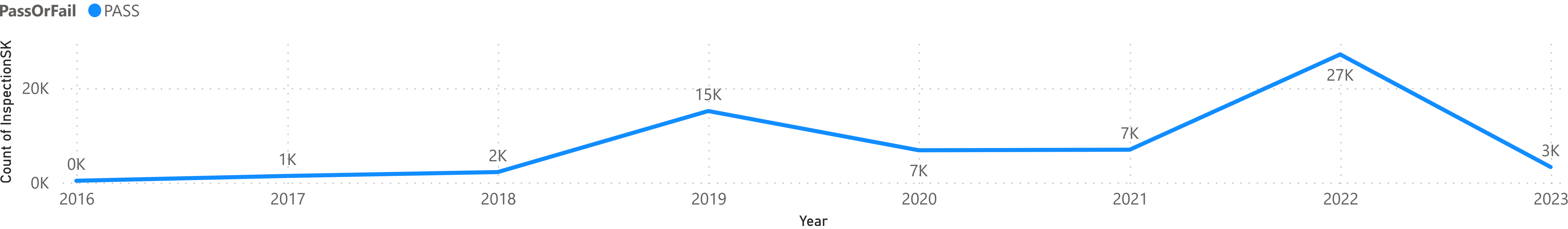
Year

1900

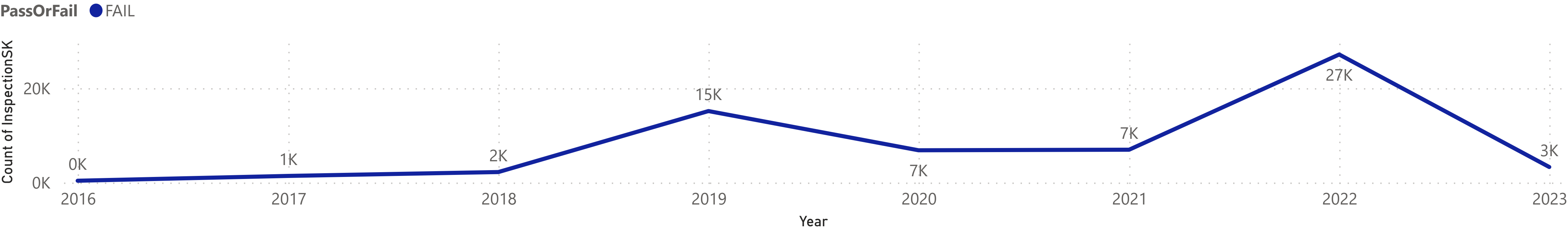
2023



Count of InspectionSK by Year and PassOrFail



Count of InspectionSK by Year and PassOrFail



GRADE

☐ Select all

☒ A

☒ B

☒ C

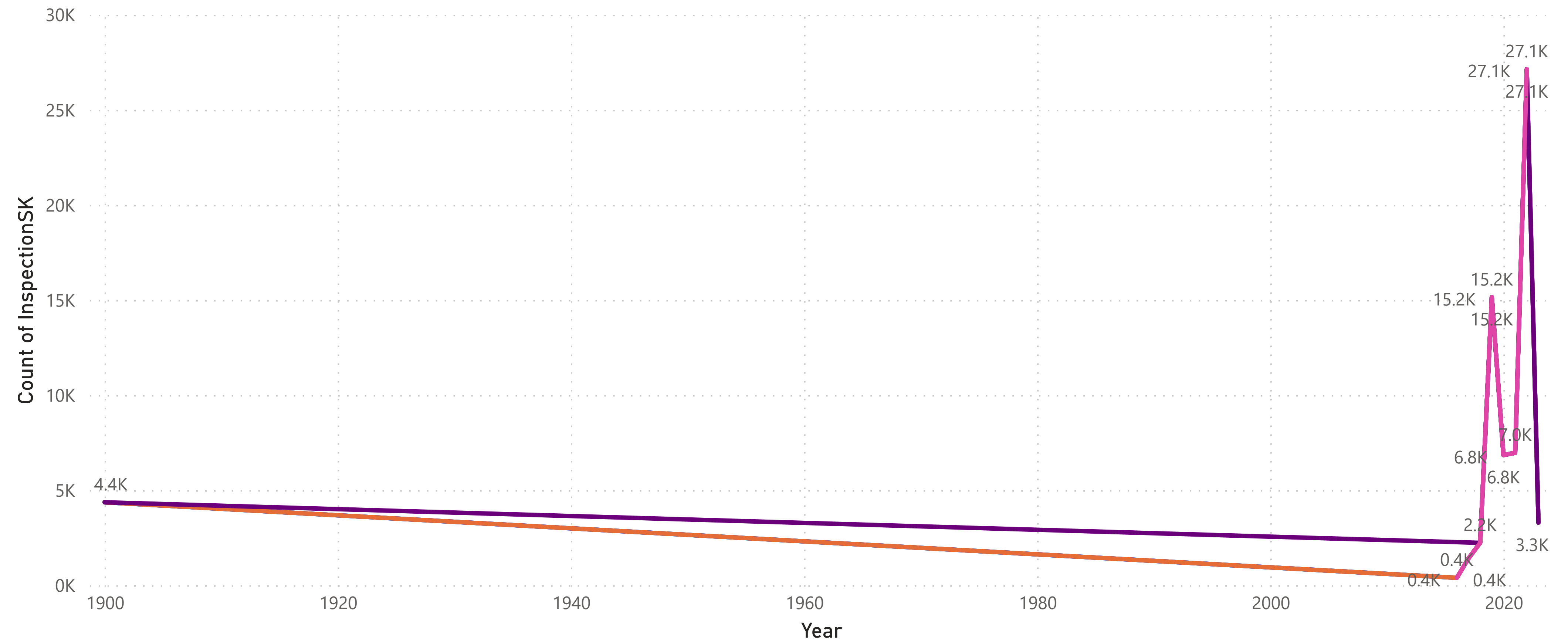
☒ N

☒ P

☐ Z

Count of InspectionSK by Year and GRADE

GRADE ● A ● B ● C ● N ● P



VIOLATION_CODE

☒ Select all

☒ 02A

☒ 02B

☒ 02C

☒ 02D

☒ 02F

☒ 02G

☒ 02H

☒ 021

☒ 03A

☒ 03B

☒ 03C

☒ 03D

☒ 03F

☒ 03G

031




CRITICAL_FLAG

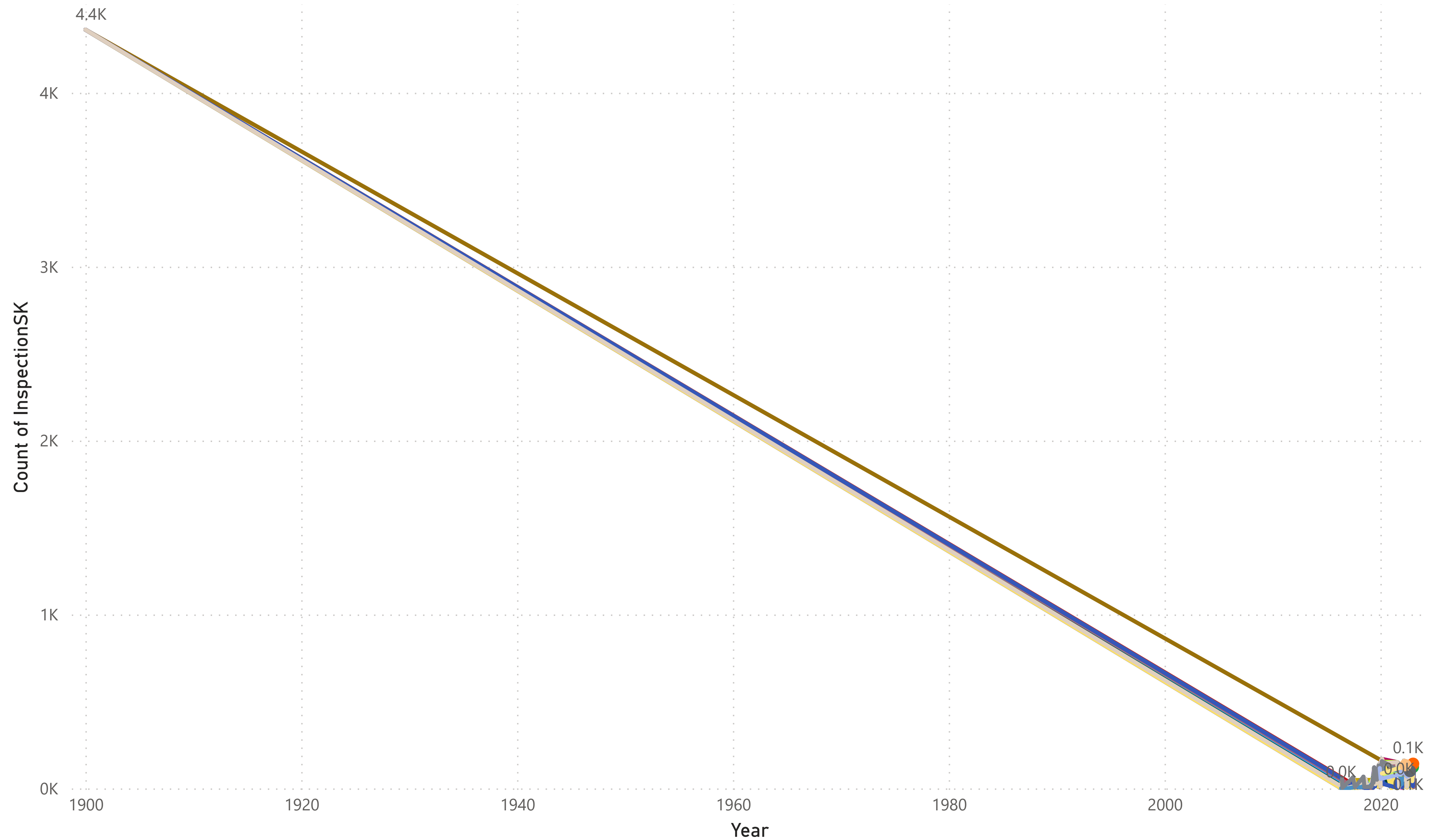
□ Critical

☐ Not Applicable

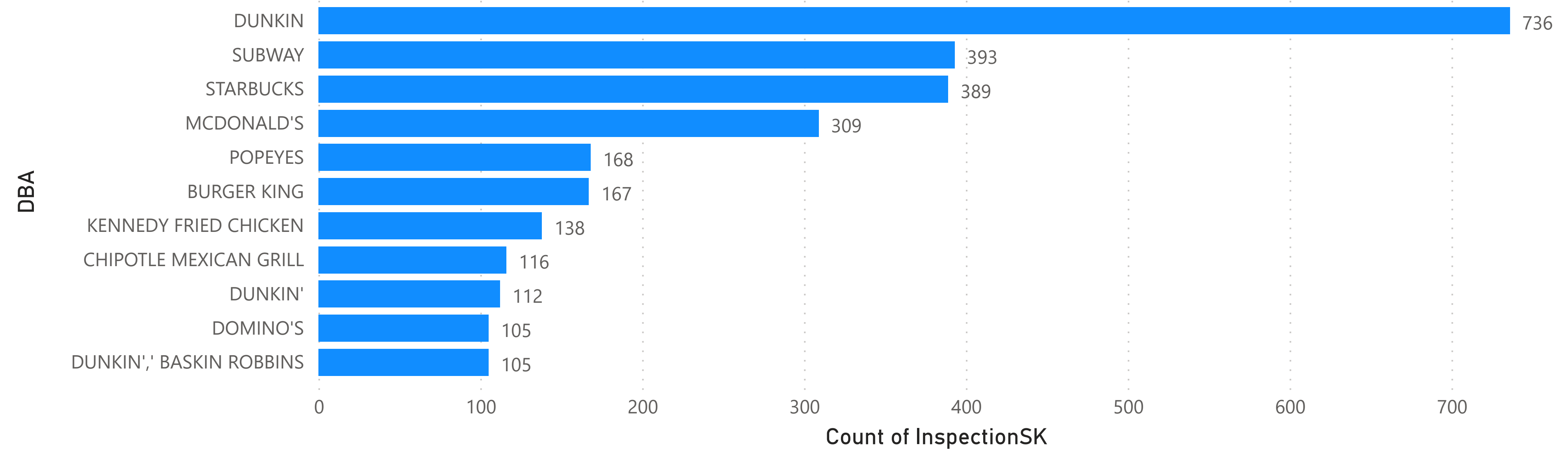
☐ Not Critical

Count of InspectionSK by Year, Month, Day and VIOLATION_CODE

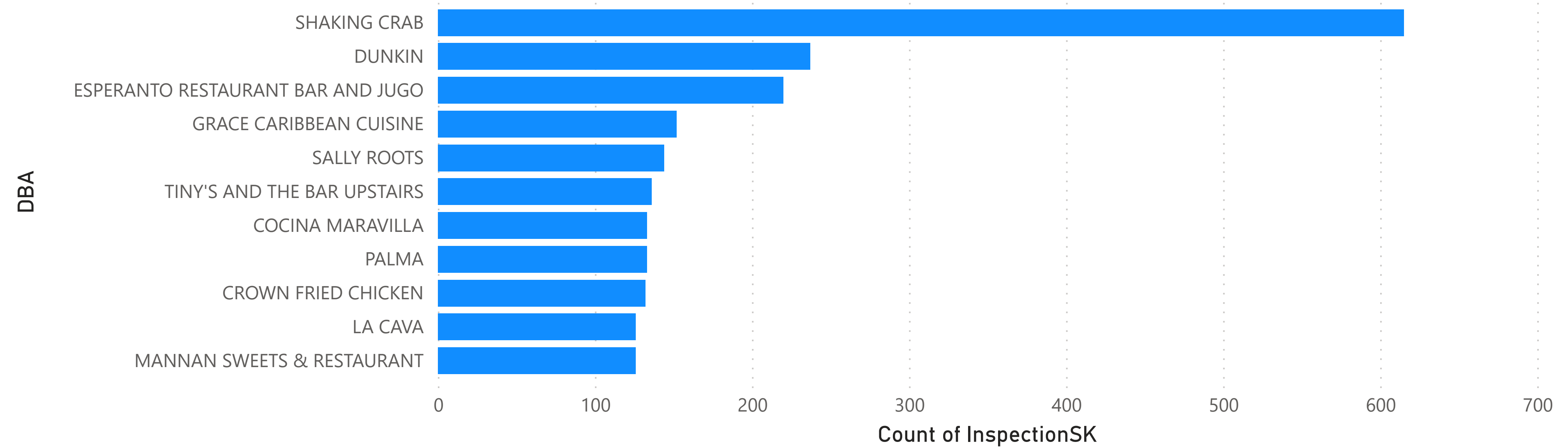
VIOLATION_CODE 02A 02B 02C 02G 02H 02I 03A 03B 03C 03I 04A 04C 04D 04F 04H 04J 04K 04L 04M 04N 04O 05A ▶



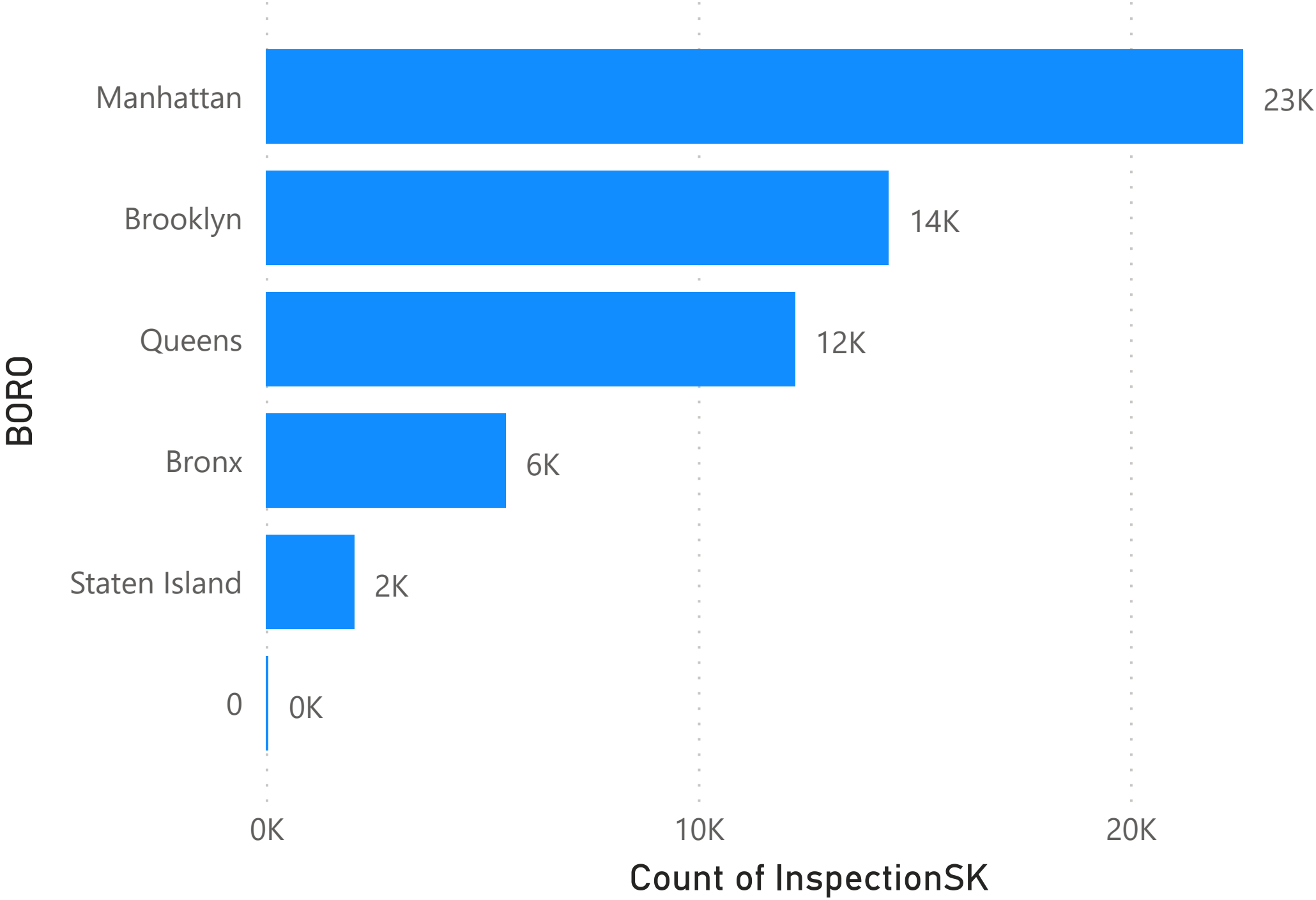
Count of InspectionSK by DBA



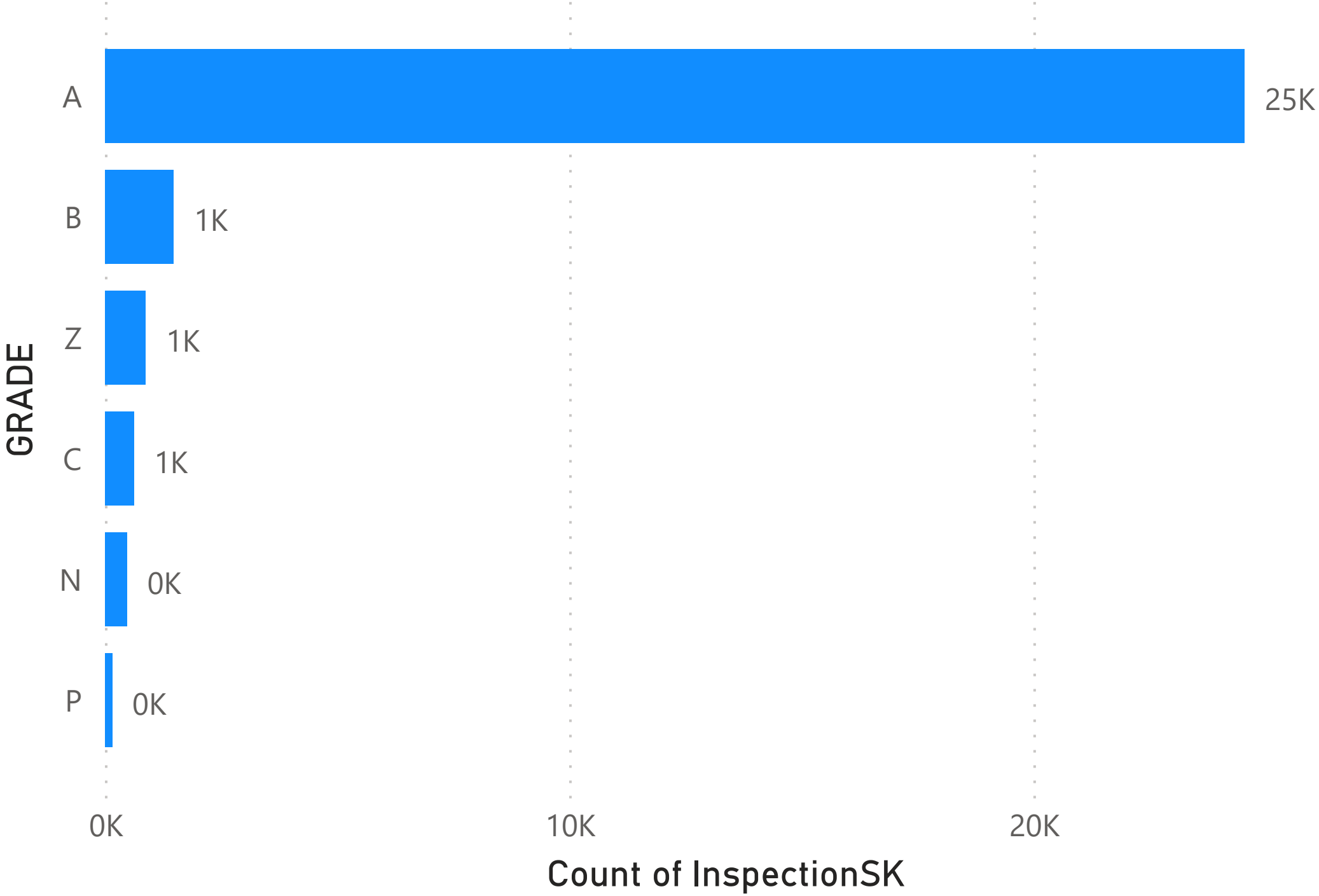
Count of InspectionSK by DBA



Count of InspectionSK by BORO



Count of InspectionSK by GRADE



Count of InspectionSK by ZIPCODE



GRADE

- ☐ Select all
- ☐ A
- ☐ B
- ☐ C
- ☐ N
- ☐ P
- ☐ Z

CUISINE_DESCRIPTION	A	B	C	N	P	Z	Total
American	15149	298	192	92	23	145	15899
Chinese	715	261	77	49	19	202	1323
Hotdogs	1161						1161
Pizza	843	54		57		38	992
Coffee/Tea	783	36	35	13	6	53	926
Latin American	483	196	54		10	118	861
Bottled Beverag	739	20					759
Italian	589	30		57	25	40	741
Mexican	396	122		31		39	588
Caribbean	429	39	56	8	12		544
Bakery Products	340	68		2	12	34	456
Tex-Mex	389	21	14	2			426
Chicken	349	30		7	6	32	424
Seafood	102	185	112	3		15	417
Japanese	256	85	30	12		24	407
Frozen Desserts	398						398
Spanish	216	69	66			36	387
Sandwiches	306	22	35				363
Donuts	330						330
Hamburgers	265	18					283
Asian/Asian Fus	186	17		34	6	30	273
Sandwiches/Sala	233					4	237
Brazilian	92	60			40	12	204
Thai	106		45	3		40	194
Jewish/Kosher	110	44		16	18		188
Middle Eastern	150	18		4			172
Indian	82		14	13		59	168
French	83		65	5		12	165
No Description	114	20	6	12		5	157
Mediterranean	108			21	16		145
Total	26764	1768	837	518	202	1045	31134

CUISINE_DESCRIPTION Count of InspectionSK

Vegetarian	221
Vegan	146
Turkish	173
Thai	830
Tex-Mex	859
Tapas	86
Steakhouse	220
Spanish	1587
Southwestern	5
Southeast Asian	249
Soups/Salads/Sa	149
Soups	25
Soul Food	156
Seafood	603
Scandinavian	22
Sandwiches/Sala	307
Sandwiches	1399
Salads	233
Russian	172
Portuguese	30
Polish	62
Pizza	4017
Peruvian	224
Pancakes/Waffle	83
Pakistani	86
Other	535
Nuts/Confection	20
Not Listed/Not	34
No Description	4363
New French	4
New American	34
Total	67807

Count of InspectionSK by CUISINE_DESCRIPTION and GRADE

GRADE A B C N P Z

