

HR DASHBOARD OVERVIEW



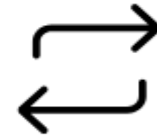
Frequency

Every Friday



overview

**This is an interactive
dashboard leverage an
HR analytics platform to
deeply explore this data
directly within the
dashboard**



Last refresh

3/19/2024 10:15:26 PM

First Last Refresh



Data source

Excel



Contact

sample@123gmail.com

HR Dashboard

HR Analysis



1000



HR ANALYSIS DASHBOARD

515

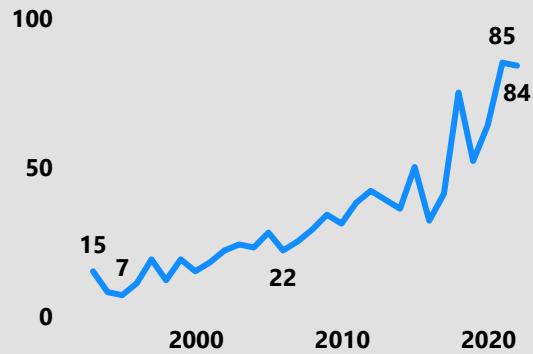
52%



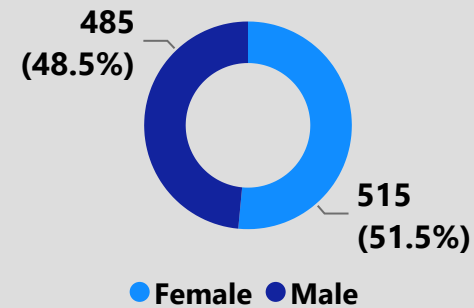
49%

485

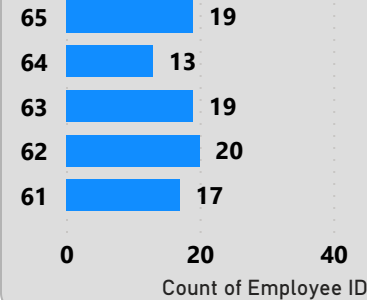
Employee Headcount Volume Trend



Employee Headcount Based on Gender



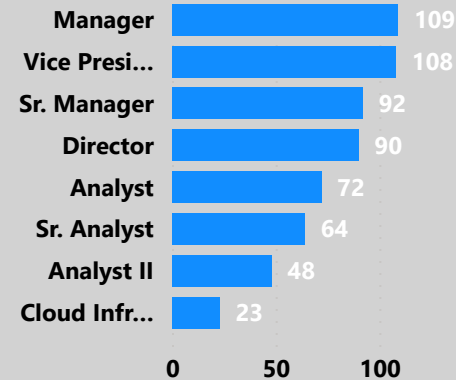
Employee Headcount By Age Group



Employee Headcount By Job Title



Employee Headcount By BU



Business Unit

- ☐ Corporate
- ☐ Manufacturing
- ☐ Research & Development

Date

4/30/1993



12/25/2022



Country

Total Count
1000

United States
634

China
227

Brazil
139

Country

- ☐ Brazil
- ☐ China
- ☐ United States

Full Name

All