

# Credit Card Transaction Report

week\_start\_date

All

Q4

Q3

Q2

Q1

Revenue

57M

Amount

46M

Total Interest

7.98M

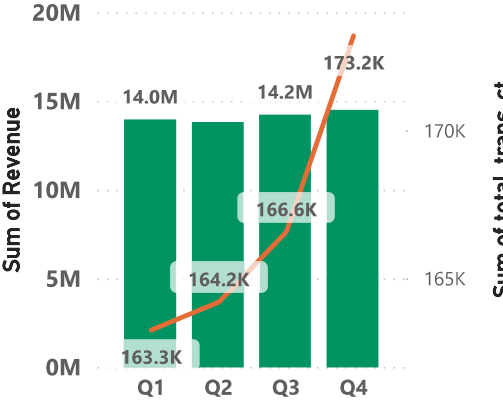
Count

667K

card_category	Sum of Revenue	Sum of total_trans_amt	Sum of interest_earned
Blue	47188612	37840749	6,614,172.62
Gold	2533682	2091362	384,755.16
Platinum	1135608	953314	161,629.05
Silver	5659109	4647596	821,922.98
Total	56517011	45533021	7,982,479.81

Qtr Revenue and total\_trans\_count

Sum of Revenue Sum of total\_trans\_ct



LOW

MED

HIGH


Gold

Silver

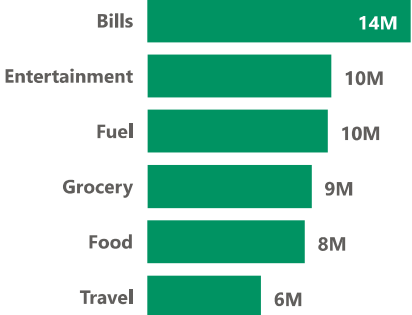
Blue

Platin...

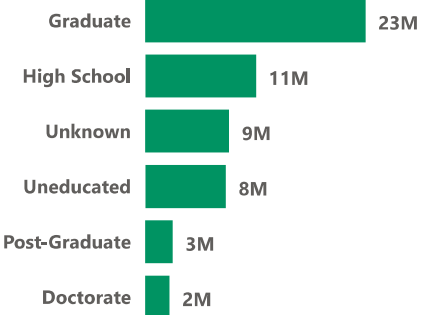
Revenue by Use Chip



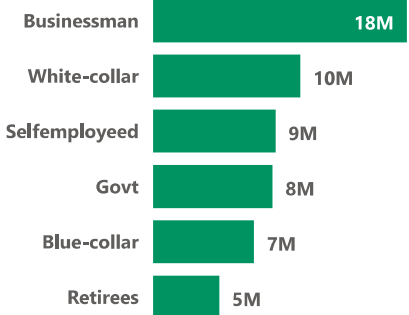
Revenue by Expenditure\_type



Revenue by Education



Revenue by Customer Job



Customer Acq Cost

