

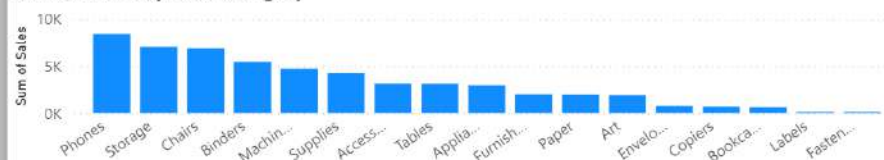
CTRL+click here to follow link

Details

Sales DashBoard - Monthly

year, Month
Multiple selections

Sum of Sales by Sub-Category



8513

Sum of Profit

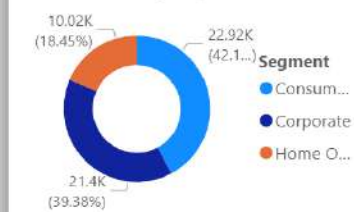
Sum of Sales by Day and Month



13.1%

Average of Discount

Sum of Sales by Segment



Customer Name	Sum of Sales
Arianne Irving	1,679.96
Beth Thompson	2,061.01
Brendan Sweed	1,280.99
Greg Maxwell	4,251.92
Lena Creighton	1,515.87
Maribeth Dona	1,476.83
Total	24,312.22

54.35K

Sum of Sales

Filters

Selection

Bookmarks

Visualizations

Data

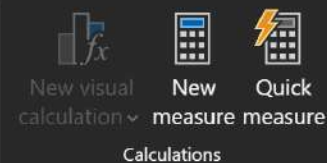
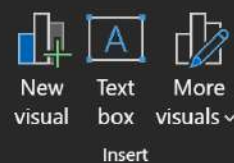
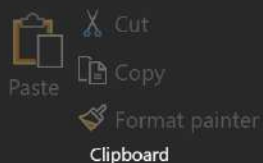


Page 1



File Home Insert Modeling View Optimize Help

Share



DashBoard

Details

Sales DashBoard - Monthly

year, Month

Multiple selections

Order ID	Year	Customer Name	Country	Sum of Sales	Sum of Profit	Sum of Quantity	Average of Discount	Product ID
CA-2014-100391	2014	Barry Weirich	United States	14.62	7	2	0.0%	OFF-PA-10001471
CA-2014-100678	2014	Kunst Miller	United States	317.06	-18	3	30.0%	FUR-CH-10002602
CA-2014-100678	2014	Kunst Miller	United States	2.69	1	2	20.0%	OFF-AR-10001868
CA-2014-100678	2014	Kunst Miller	United States	149.35	50	3	20.0%	OFF-EN-10000056
CA-2014-100678	2014	Kunst Miller	United States	227.98	28	3	20.0%	TEC-AC-10000474
CA-2014-101462	2014	Benjamin Patterson	United States	59.92	28	4	0.0%	FUR-FU-10000409
CA-2014-102085	2014	Joy Daniels	United States	29.24	14	4	0.0%	OFF-LA-10002475
CA-2014-102988	2014	Greg Maxwell	United States	22.96	7	7	0.0%	OFF-AR-10000127
CA-2014-102988	2014	Greg Maxwell	United States	22.96	8	7	0.0%	OFF-AR-10004757
CA-2014-102988	2014	Greg Maxwell	United States	12.96	6	2	0.0%	OFF-PA-10003349
CA-2014-102988	2014	Greg Maxwell	United States	4,164.05	83	5	0.0%	OFF-SU-10002881
CA-2014-102988	2014	Greg Maxwell	United States	28.99	8	1	0.0%	TEC-PH-10001615
CA-2014-103317	2014	Don Miller	United States	19.52	5	2	20.0%	FUR-FU-10001591
CA-2014-103317	2014	Don Miller	United States	213.22	16	3	20.0%	FUR-FU-10003192
CA-2014-103317	2014	Don Miller	United States	9.81	-7	5	70.0%	OFF-BI-10001787
CA-2014-103373	2014	Bruce Stewart	United States	779.80	-169	2	40.0%	TEC-PH-10002885
CA-2014-103429	2014	Laurel Workman	United States	235.95	78	3	0.0%	OFF-AP-10001005
CA-2014-103429	2014	Laurel Workman	United States	25.58	9	2	20.0%	OFF-BI-10004233
CA-2014-103429	2014	Laurel Workman	United States	39.96	18	4	0.0%	OFF-PA-10001712
CA-2014-103429	2014	Laurel Workman	United States	464.00	135	5	0.0%	TEC-PH-10003505
CA-2014-104780	2014	Bradley Talbott	United States	31.84	11	8	0.0%	OFF-AR-10003514
CA-2014-104808	2014	Mark Haberlin	United States	17.25	6	2	20.0%	OFF-BI-10003676
CA-2014-105172	2014	Paul Knutson	United States	18.90	9	6	0.0%	OFF-LA-10001641
CA-2014-105872	2014	James Galang	United States	70.37	26	4	20.0%	OFF-BI-10003684
CA-2014-106376	2014	Brendan Sweed	United States	1,113.02	111	8	20.0%	OFF-AR-10002671
CA-2014-106376	2014	Brendan Sweed	United States	167.97	63	4	20.0%	TEC-PH-10002726
Total				54,349.85	8513	1021	13.1%	

Filters
Selection
Bookmarks
Visualizations
Data

Page 1