

Credit Card Transaction Report

Revenue

55M

Transaction Amount

45M

Transaction Volume

656K

Interest Earned

7.84M

Q4

Q3

Q2

Q1

F



M

Week_Start_Date

All

Card_Category	Sum of Revenue	Sum of Total_Trans_Amt	Sum of Interest_Earned
Blue	46139398	36957875	6,495,887.74
Gold	2454072	2024078	373,784.16
Platinum	1135608	953314	161,629.05
Silver	5586332	4586746	812,081.28
Total	55315410	44522013	7,843,382.23

Revenue by Card Category

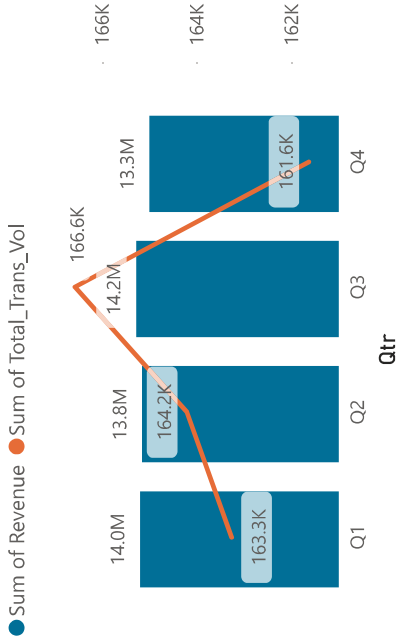


Med

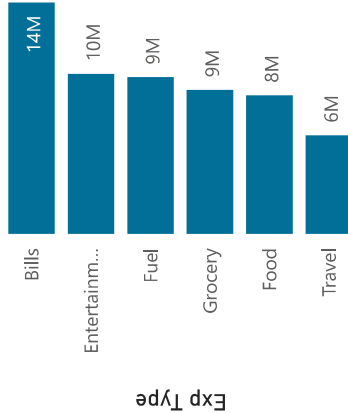
Low

High

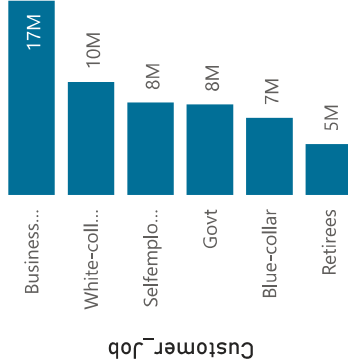
QTR Revenue and Total Transaction



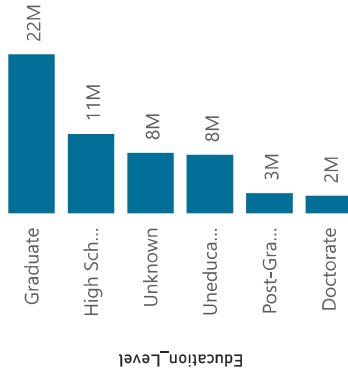
Revenue by Expenditure Type



Revenue by Job Type



Revenue by Education Type



Credit Card Customer Report

Revenue

55M

Interest Earned

7.84M

Income

576M

CSS

3.19

Week_Start_Date

All

Q4

Q3

Q2

Q1

M

F

Med

Low


High

Swipe

Online

Chip

Revenue by Week

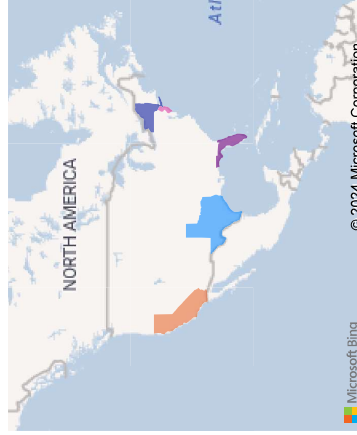


Customer_Job	Sum of Revenue	Sum of Interest_Earned	Sum of Income
Businessman	17387832	2,539,390.31	186959919
White-collar	10114656	1,441,073.93	103930055
Selfemployed	8261758	1,119,741.81	75313288
Govt	8111701	1,160,016.37	88773989
Blue-collar	6904279	952,800.57	72262158
Retirees	4535184	630,359.24	48675030
Total	55315410	7,843,382.23	575914439

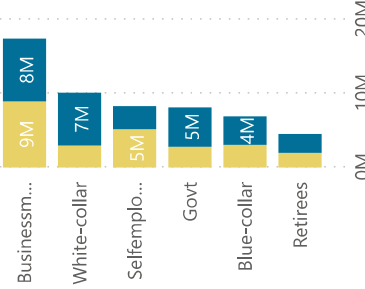
Silver	Pl...
Blue	
Gold	

Top 5 States

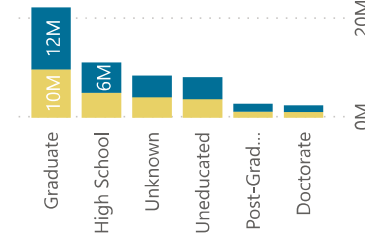
State ● TX ● NY ● CA ● FL ● NJ



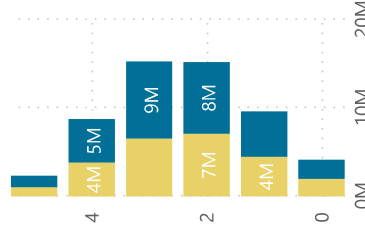
Revenue Job Category



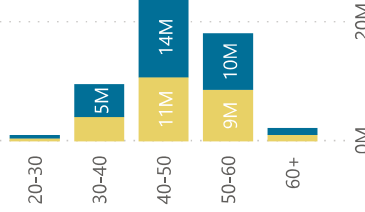
Revenue by Education Level



Revenue by Dependent



Age Group



Revenue by Income

