



SALES ANALYSIS DASHBOARD

\$3.83M

Profit Margin



106K

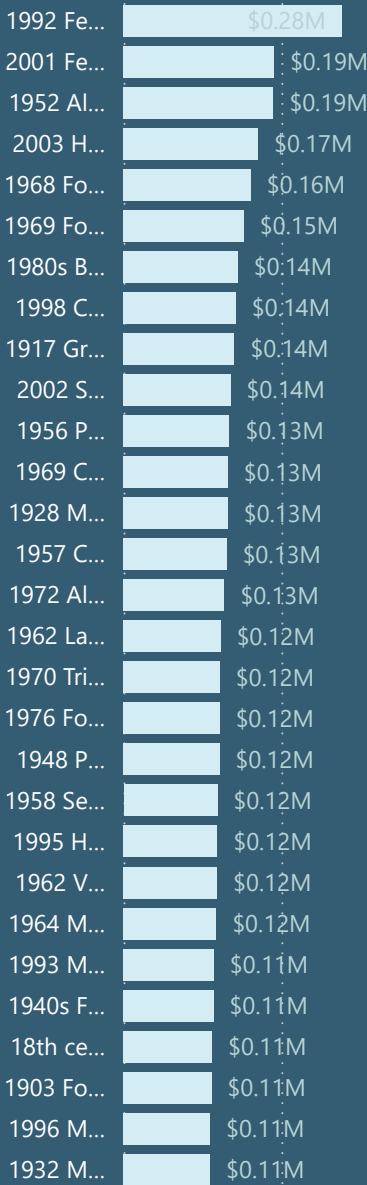
Quantity Ordered



1992 Ferrari 360 Spider red

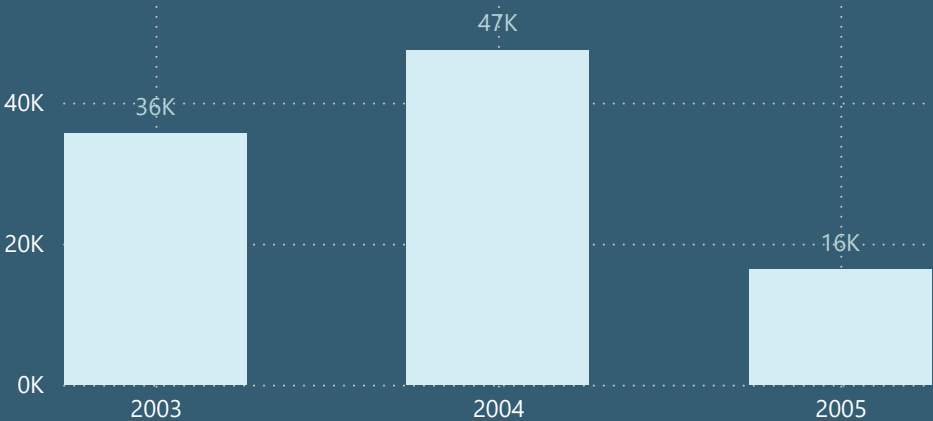
Most Ordered Product Name

Sum of Sales by productName

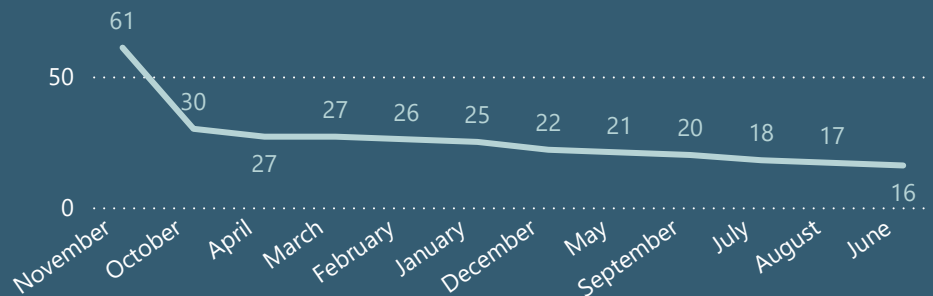


\$0.0M \$0.2M

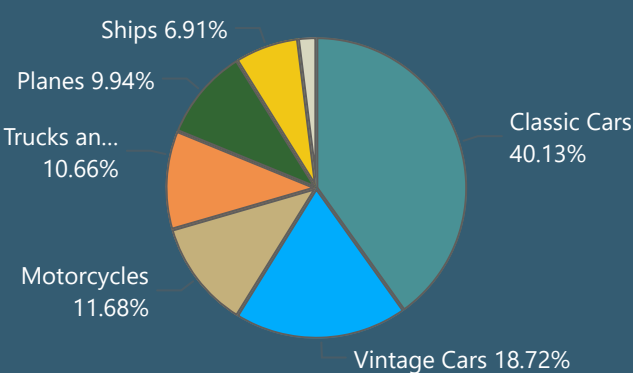
Sum of Quantity Ordered by year



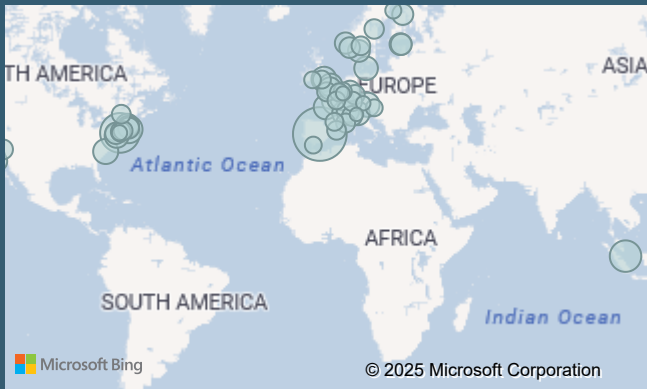
Total order by Months



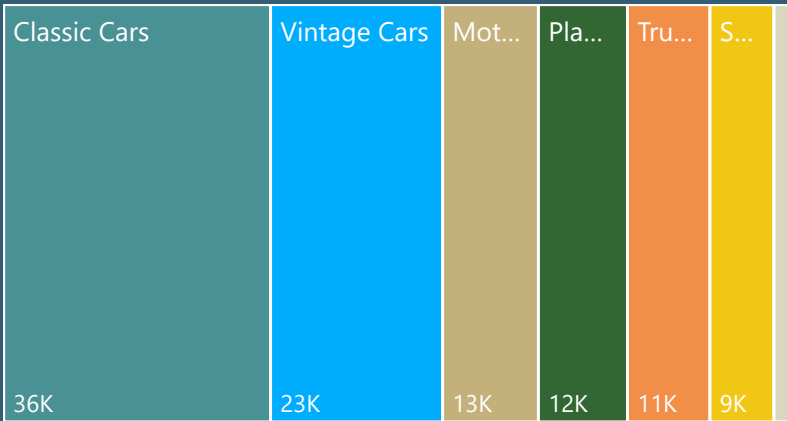
Sum of Sales by productLine



Sum of Sales by city



Sum of Quantity Ordered by productLine



Product Name	More stock
18th century schooner	not required
18th Century Vintage Horse Carriage	not required
1900s Vintage Bi-Plane	not required
1900s Vintage Tri-Plane	not required
1903 Ford Model A	not required
1904 Buick Runabout	not required
1911 Ford Town Car	required
1912 Ford Model T Delivery Wagon	not required
1913 Ford Model T Speedster	not required
1917 Grand Touring Sedan	not required

Sales 2004 based on months

₹ 0.28M

Goal: ₹ 0.24M (+19.9%)