

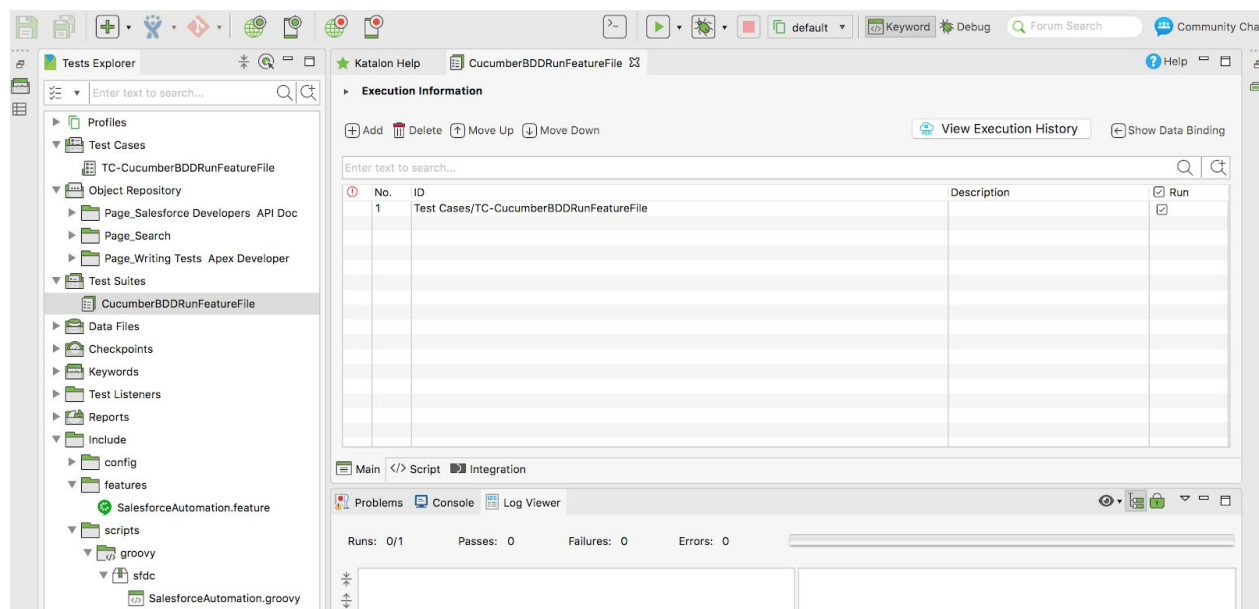
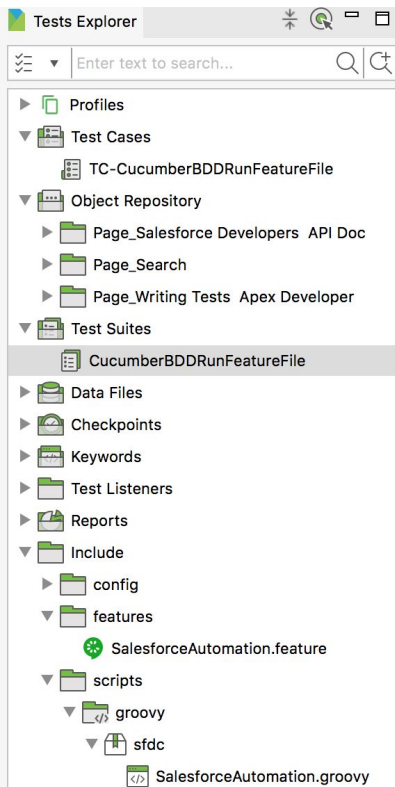
Readme

1. The Automation Scripts were scripted using a selenium based tool, Katalon Studio. To run the Automation Scripts, the Katalon Studio tool needs to be downloaded.

<https://www.katalon.com/download/>

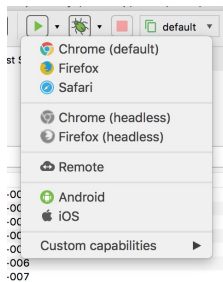
2. Unzip the folder and save it in any location.

Automation scripts folder structure.



Running the Scripts,

1. Unzip the project folder, and import it in the downloaded Katalon Studio software.
2. Open the CucumberBDDRunFeatureFile Test Suite under the "Test Suites" folder and run it in Chrome or firefox.(Click on Play button Dropdown Arrow)



3. After the Execution, the reports are found under the Reports folder in the project folder window.