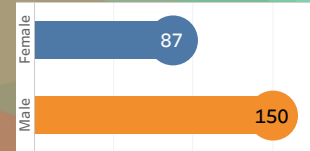


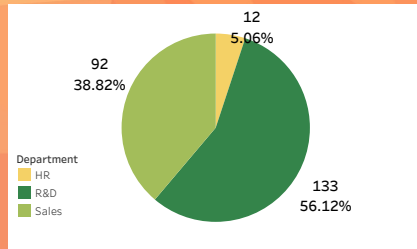
## HR ATTRITION ANALYTICS

Education  
All

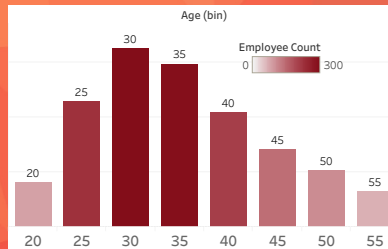
Employee Count	Attrition_Count	Attrition_Rate	Avg. Age	Avg. Years At Company
1,470	237	16.12%	37	7



### Department Wise Attrition



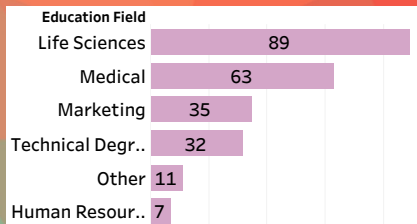
### Emp. Age Group



### Job Satisfaction

Job Role	Job Satisfaction				Grand To..
	1	2	3	4	
Healthcare Represen..	26	19	43	43	131
Human Resources	10	16	13	13	52
Laboratory Technician	56	48	75	80	259
Manager	21	21	27	33	102
Manufacturing Direct..	26	32	49	38	145
Research Director	15	16	27	22	80
Research Scientist	54	53	90	95	292
Sales Executive	69	54	91	112	326
Sales Representative	12	21	27	23	83
Grand Total	289	280	442	459	1,470

### Education Feild Wise Attrition



### Attrition Rate By Age Group

