



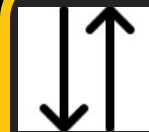
Customer



Dashboard



Credit



Spending

MITRO BANK
DASHBOARD

MITRO BANK

 Dashboard

 Customer

 Spending

 Credit

 Settings

Avg Credit Spend

₹ 36051479

Avg Utilization

0.43

Avg Spend Credit %

40.74%

Avg Spend

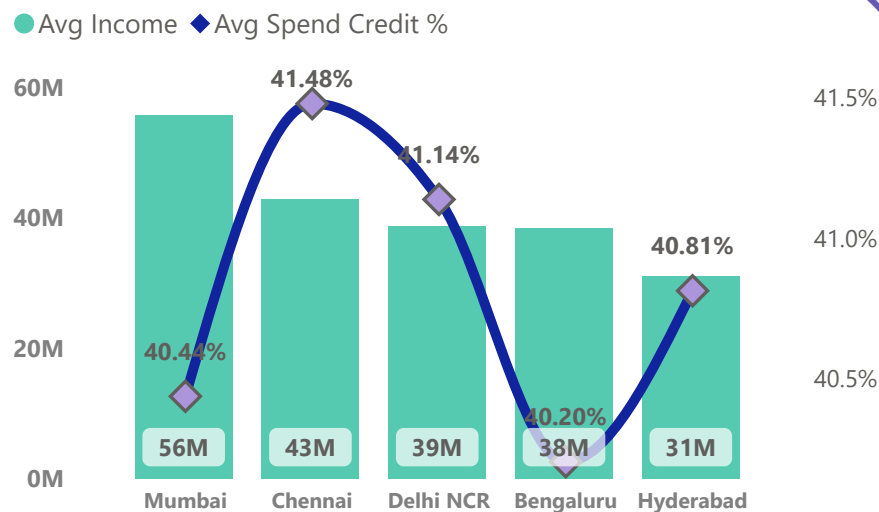
88.48M

Total Customer
4000

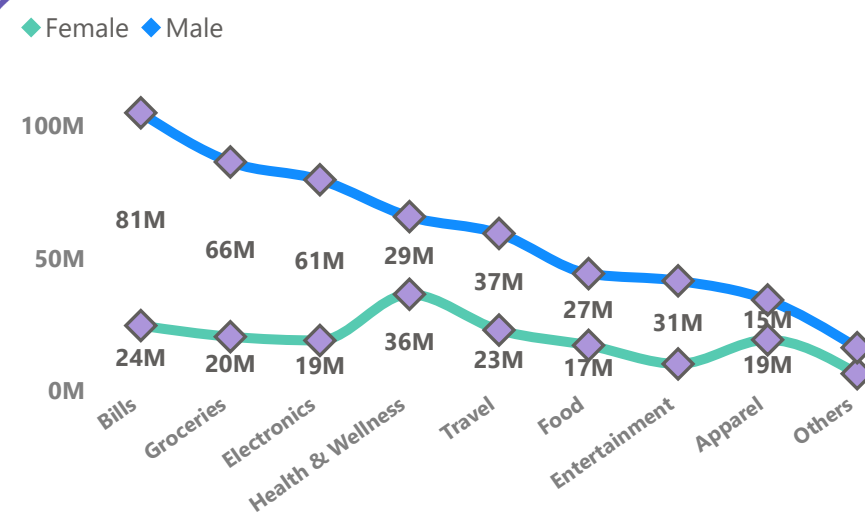
Total Spend
531M

Avg Income
207M

Comparison of Average Income vs. Average Spend by City



Total Spend By Categories (Male Vs Female)



MITRO BANK

 Dashboard

 Customer

 Spending

 Credit

 Settings

Avg Credit Spend

₹ 36051479

Avg Utilization

0.43

Avg Spend Credit %

40.74%

Avg Spend

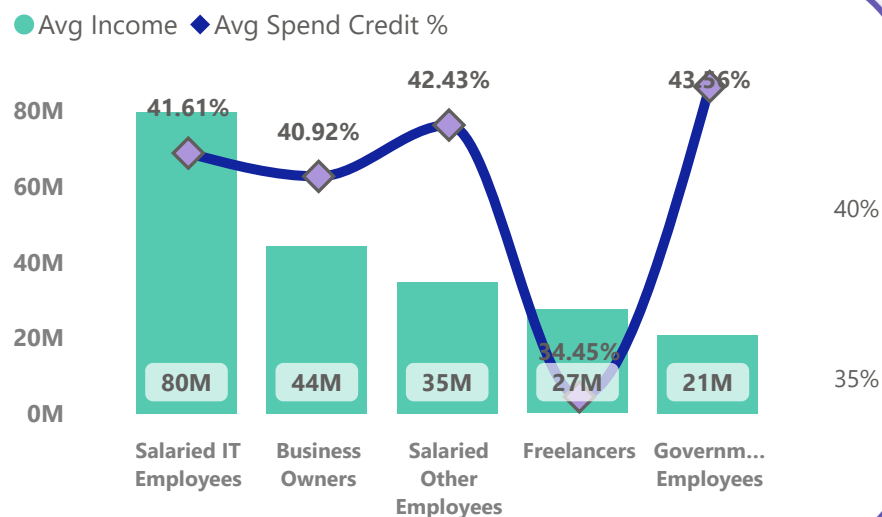
88.48M

Total Customer
4000

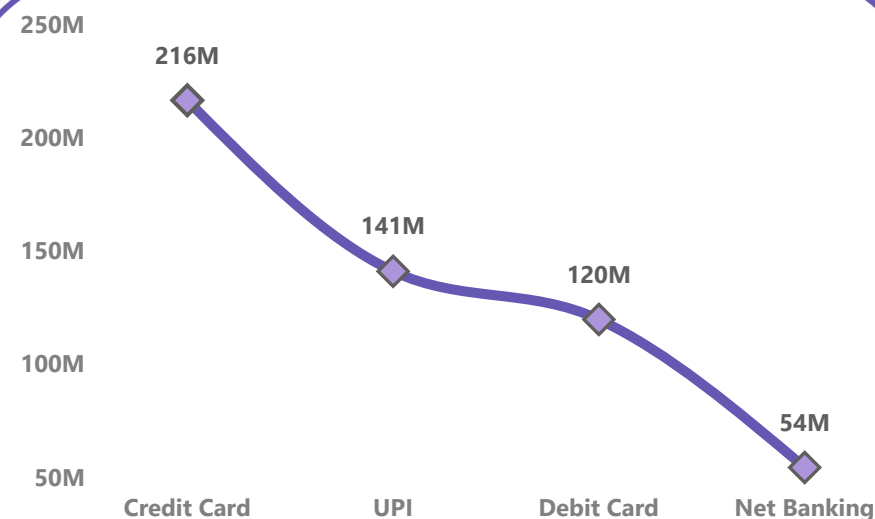
Total Spend
531M

Avg Income
207M

Comparison of Average Income vs. Average Spend by Occupation



Total Spend Breakdown by Payment Type



MITRO BANK

 Dashboard

 Customer

 Spending

 Credit

 Settings

Avg Credit Spend

₹ 36051479

Avg Utilization

0.43

Avg Spend Credit %

40.74%

Avg Spend

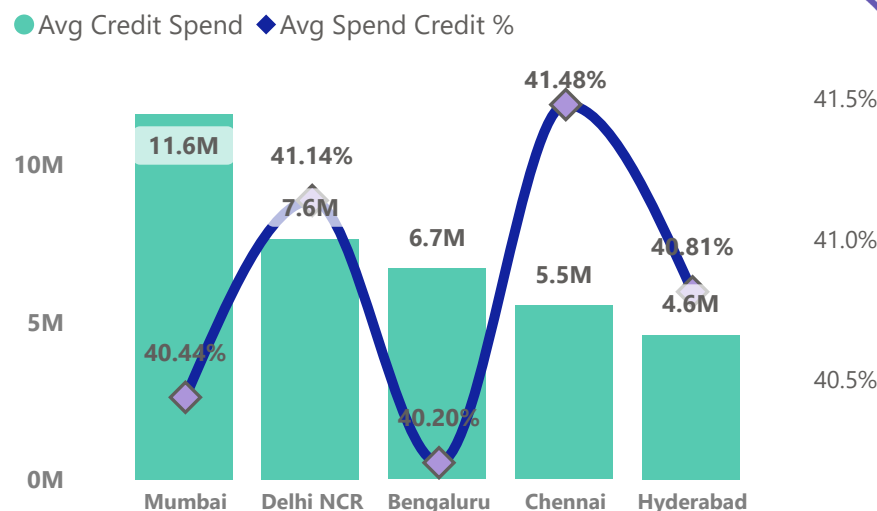
88.48M

Total Customer
4000

Total Spend
531M

Avg Income
207M

Comparison of Average Spend by City



Total Spend By Material Status (Married Vs Single)

