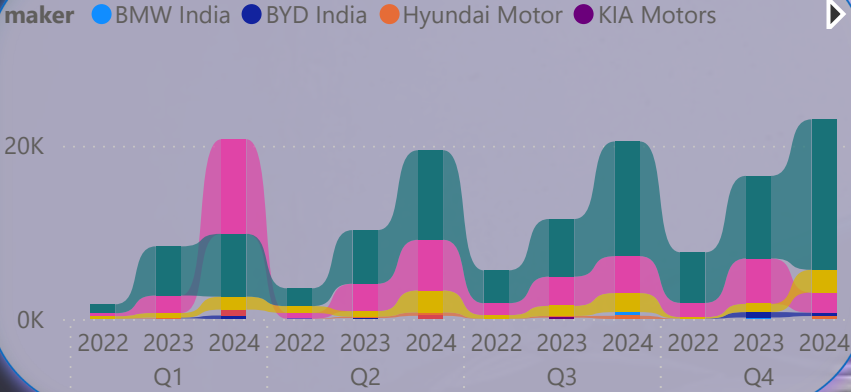
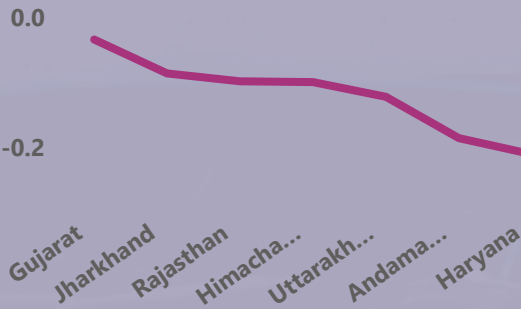


CAGR OF TOP 5 MANUFACTURER



CAGR OF TOP 5 MANUFACTURER

Sum of neg_pen by state



CAGR OF TOP 5 MANUFACTURER

STATE	CAGR in %age
Meghalaya	0.28
Goa	0.27
Karnataka	0.25
Delhi	0.23
Gujarat	0.21

Top & Bottom Cars Manufacturer

MANUFACTURER	RANKING	ELECTRIC VEHICLE SALE
OLA ELECTRIC	↑	475,072.00
TVS	↑	262,836.00
ATHER	↑	184,473.00
KINETIC GREEN	↓	9,585.00
JITENDRA	↓	8,563.00
BATTRE ELECTRIC	↓	4,841.00

Top & Bottom Cars Manufacturer


STATE	YEAR	Penetration_Rate
Chandigarh	2024	8.25%
Delhi	2024	9.40%
Gujarat	2024	6.24%
Odisha	2024	6.89%
Puducherry	2024	6.48%

CAGR OF TOP 5 MANUFACTURER

MANUFACTURER	CAGR in %age
BMW India	11.41
BYD India	5.67
Hyundai Motor	2.55
Mercedes -Benz AG	2.35
Volvo Auto India	9.71

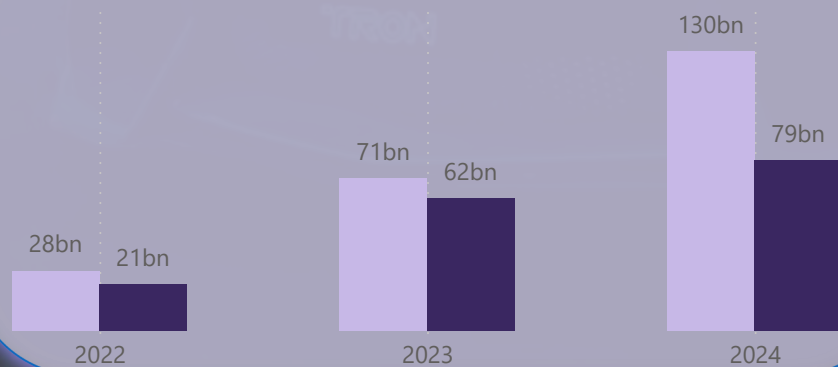
EV SALE & PENETRATION RATE DELHI VS KARNATAKA

● Delhi EV Sale ● Karnataka EV Sale ● PT Rate Delhi ● PT Rate Karnataka



AVERAGE 2-WHEELER & 4-WHEELER SALE 2022 Vs 2023 2023 Vs 2024

● Avg 2 Wheeler Sale ● Avg 4 Wheeler Sale



PROJECTED SALES OF TOP 10 STATES IN 2030



PEAK & LOW SEASON

