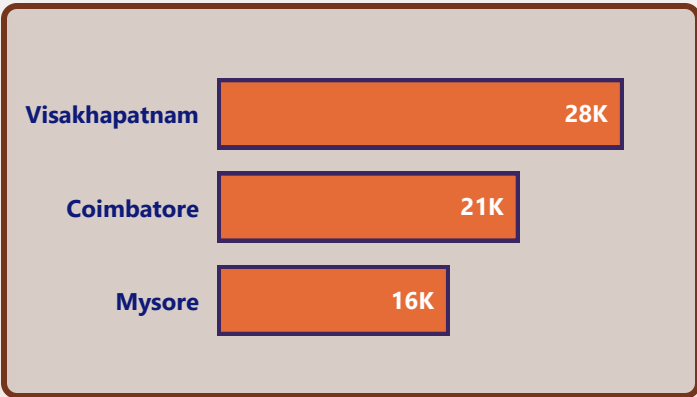

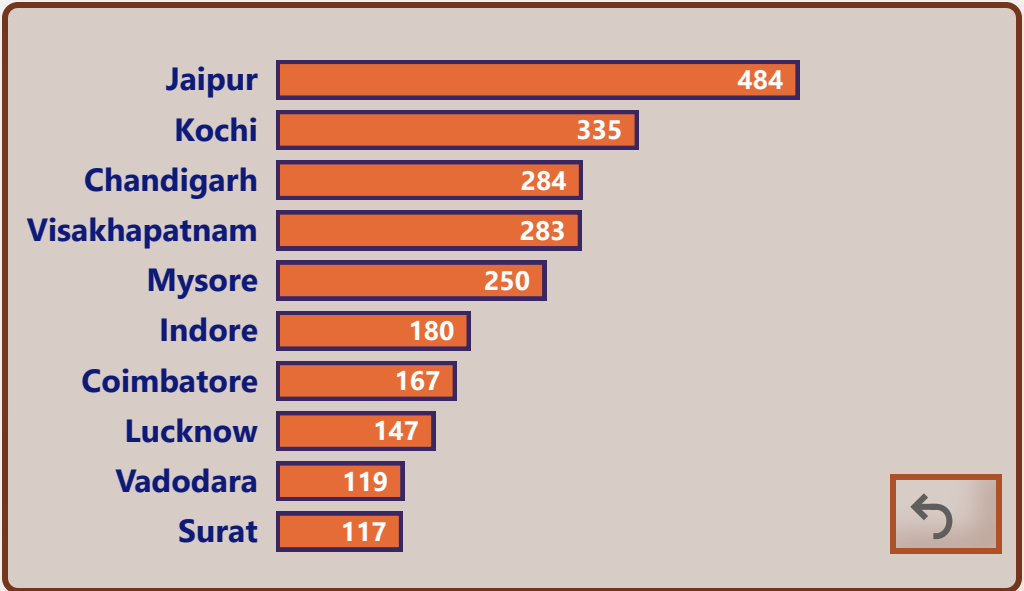


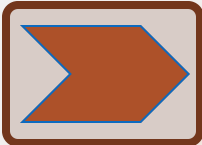
Top & Bottom Performing Cities



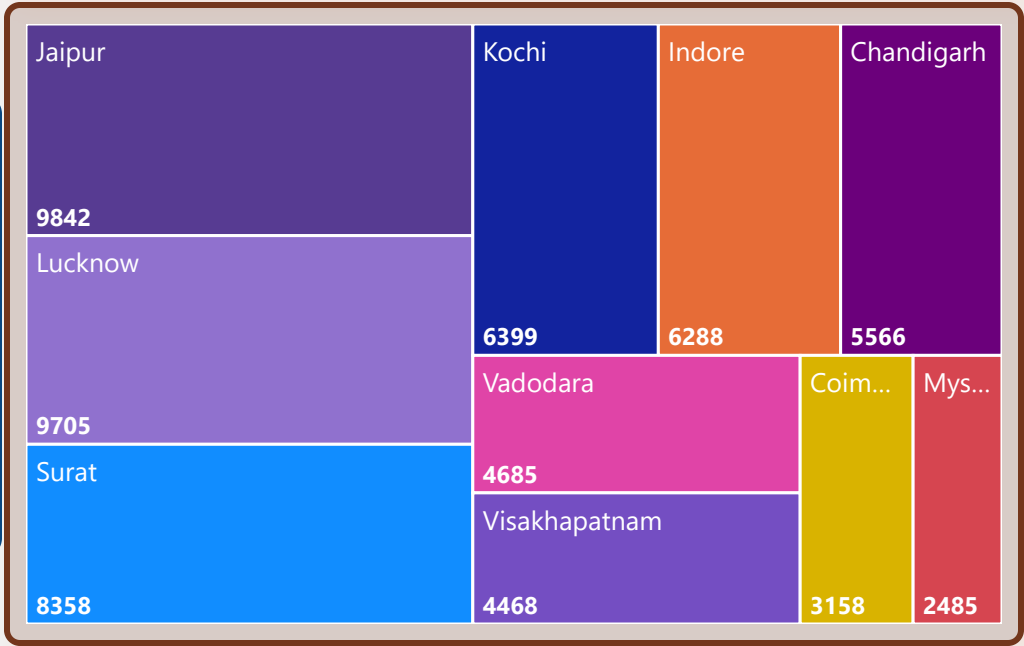
Average Fare Per Trip By Cities



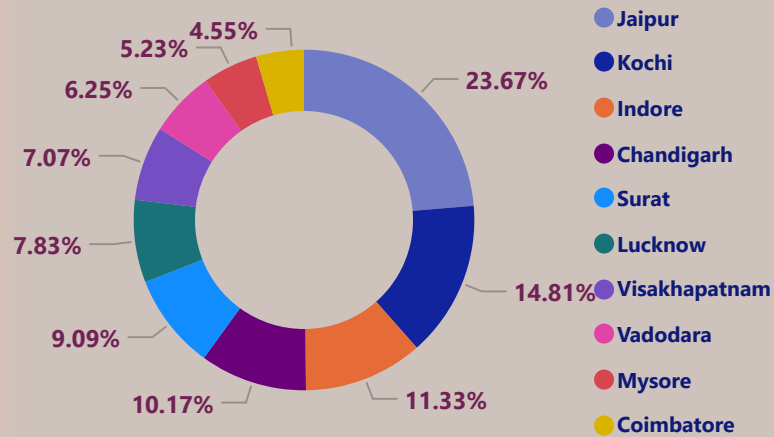
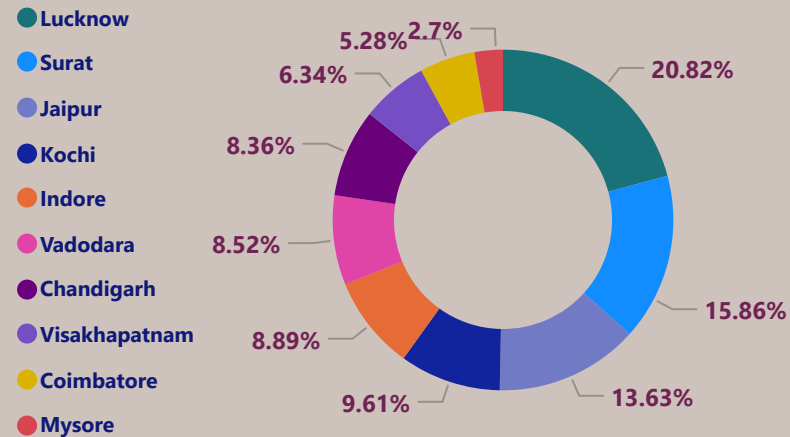
City And Driver Average Rating



Peak
&
Low
Demand
City



Weekend vs Weekday Demand



Total Passengers
238309



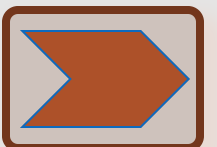
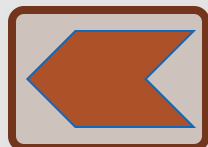
Repeat Passenger With City Contribution

City	10-Trips	2-Trips	3-Trips	4-Trips	5-Trips	6-Trips	7-Trips	8-Trips	9-Trips
Chandigarh	2%	32%	19%	16%	12%	7%	5%	3%	2%
Coimbatore	1%	11%	15%	16%	21%	18%	10%	6%	2%
Indore	2%	34%	23%	13%	10%	7%	5%	3%	2%
Jaipur	1%	50%	21%	12%	6%	4%	3%	2%	1%
Kochi	1%	48%	24%	12%	6%	4%	2%	2%	1%
Lucknow	1%	10%	15%	16%	18%	20%	11%	6%	2%

Total Passengers
Vs
Repeated Passengers

Repeated Passengers

61311



- Chandigarh
- Coimbatore
- Indore
- Jaipur
- Kochi
- Lucknow
- Mysore
- Surat

Trips Target

429.0K

City Name: All

99.28%

Missed

Target Achieved

Passenger Target

185.1K

City Name: All

95.62%

Missed

Target Achieved

Average Passenger Target

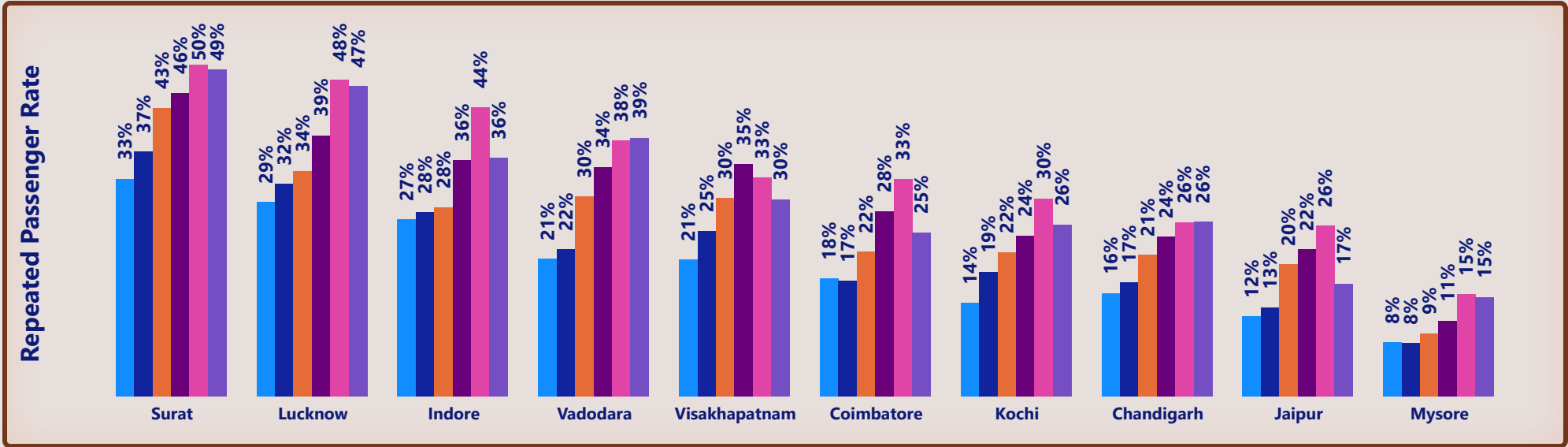
79.75

City Name: All

9.61%

Missed

Target Achieved



January

February

March

April

May

June

