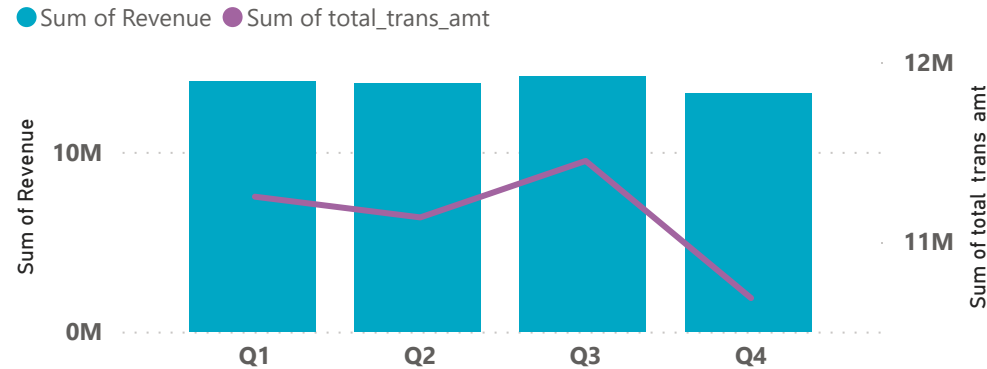



# Credit Card Transaction Report

QTR Revenue and Total Trans Count



card_category	Sum of Revenue	Sum of total_trans_amt	Sum of interest_earned
Blue	46,139,397.74	36957875	6,495,887.74
Silver	5,586,332.28	4586746	812,081.28
Gold	2,454,072.16	2024078	373,784.16
Platinum	1,135,608.05	953314	161,629.05
Total	55,315,410.23	44522013	7,843,382.23



Total Transaction Count

656K

Revenue

55M

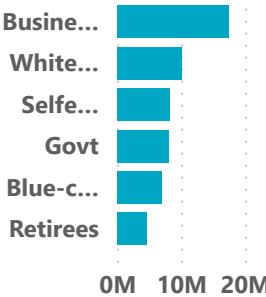
Total Transaction amount

45M

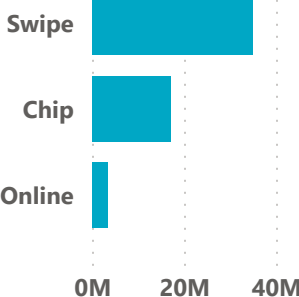
Interest

8M

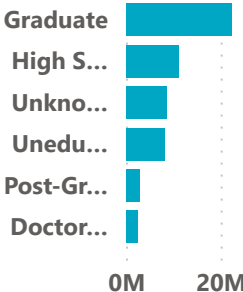
Revenue by Customer job



Revenue by use chip



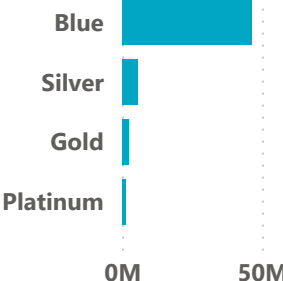
Revenue by Education\_level



week\_start\_date

All

Revenue by Card Category



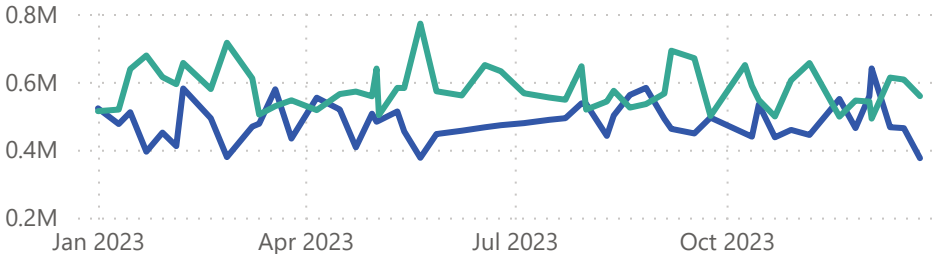
Revenue by Exp\_type



# Credit Card Customer Report



Revenue by week



customer_job	Sum of Revenue	Sum of interest_earned	Sum of income
Retirees	4,535,184.24	630,359.24	48675030
Blue-collar	6,904,278.57	952,800.57	72262158
Selfemployeed	8,261,757.81	1,119,741.81	75313288
Govt	8,111,701.37	1,160,016.37	88773989
White-collar	10,114,655.93	1,441,073.93	103930055
Total	55,315,410.23	7,843,382.23	575914439

Interest

8M

Income

576M

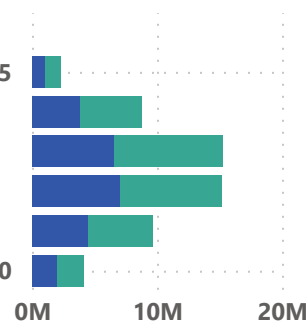
Revenue

55M

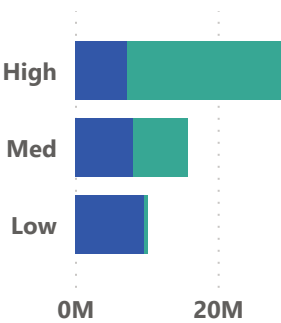
Customer  
Satisfaction

3.19

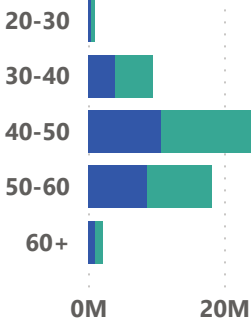
Revenue by Dependent count



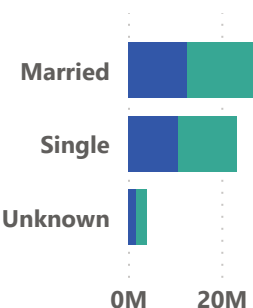
Revenue by income group



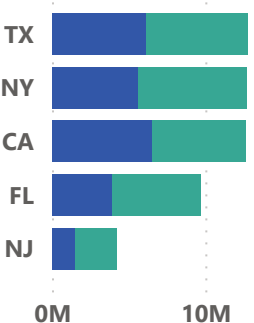
Revenue by Age



Revenue by Marital Status



Top 5 State



Revenue by Education level

