

PROJECT REPORT TEMPLATE

A COMPREHENSIVE ANALYSIS OF FINANCIAL PERFORMANCE: INSIGHTS FROM A LEADING BANKS

---By

LEADER: VASANTHAKUMAR M

OUR TEAM MEMBERS:

S. SANTHOSH

D. NEERAJ KUMAR

VR. VAISNAV

K. PRAVIN

1. INTRODUCTION:

Financial performance analysis includes analysis and interpretation of financial statement in such a way that it undertakes a full diagnosis of the profitability and financial soundness of the business. The financial analyst program provides vital methodologies of financial analysis.

Financial statement provides a formal record of a business' financial activities and position financial information is presented in an understandable and structured manner.

1.1 OVERVIEW:

To understand a bank's financial position-both on its own and within its industry-you need to review and analyse several financial statements in below:

- 1) Balance Sheet
- 2) Income Statement
- 3) Cash Flow Statement
- 4) Annual Report

1.2 PURPOSE:

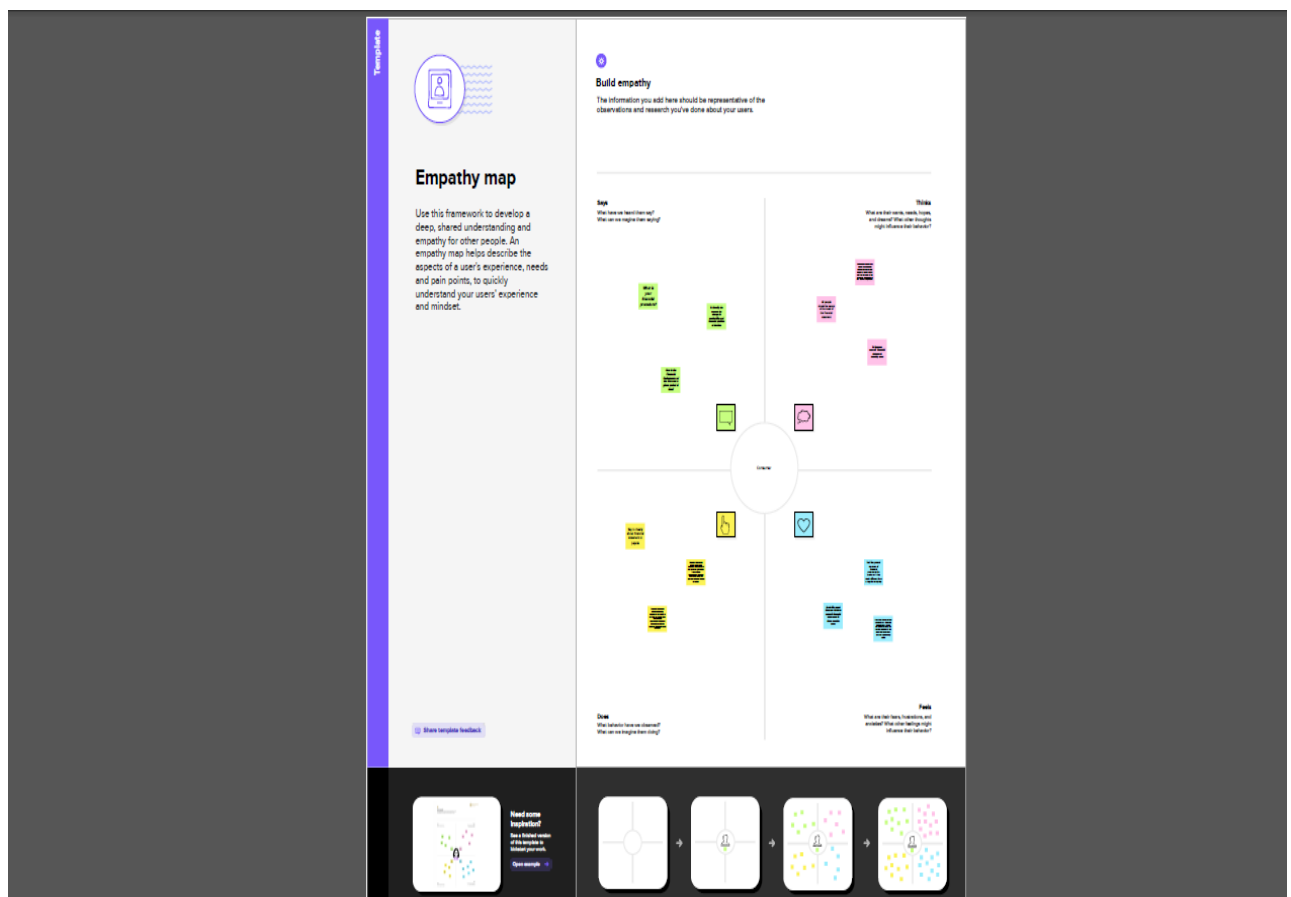
To knowledge of financial performance helps in predicting comparing and evaluating the earning ability of the bank. It also helps in investment and financial decisions. Bank provides financial information through financial information through financial statement and reports.

Financial performance analysis includes analysis and interpretation of financial statements in such a way that it undertakes a full diagnosis of the

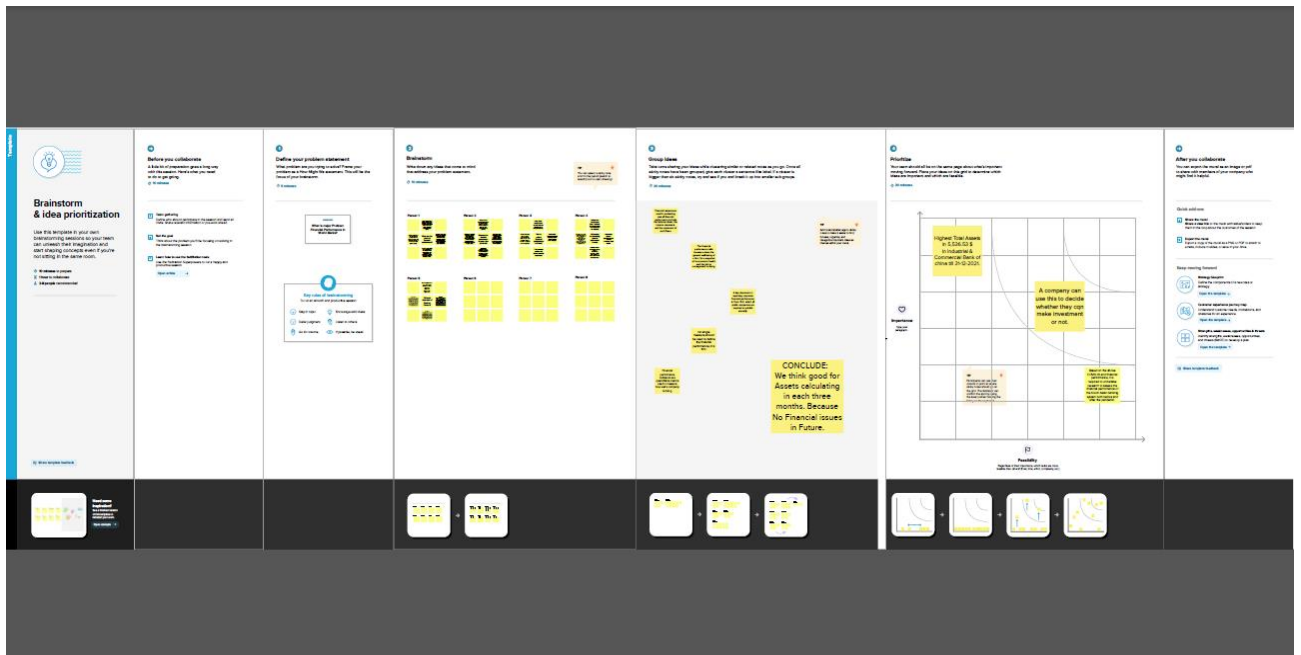
profitability and financial soundness of the business. The financial analyst program provides vital methodologies of financial analysis.

2. PROBLEM DEFINITION & DESIGN THINKING:

2.1 EMPATHY MAP:

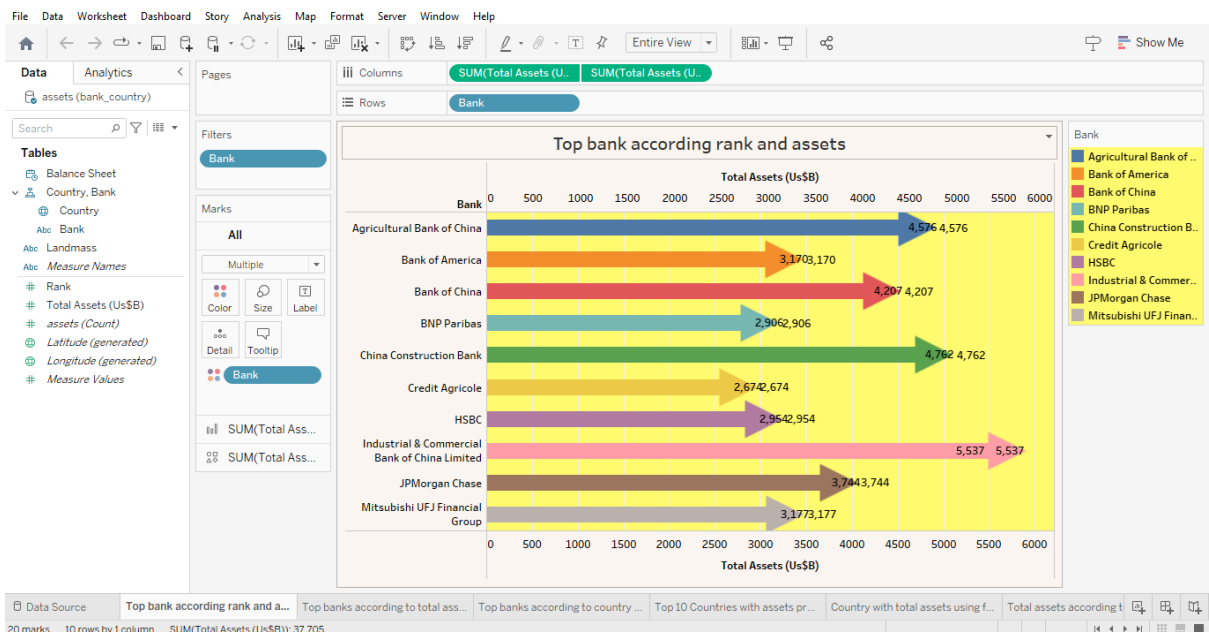


2.2 IDEATION & BRAINSTORMING MAP:

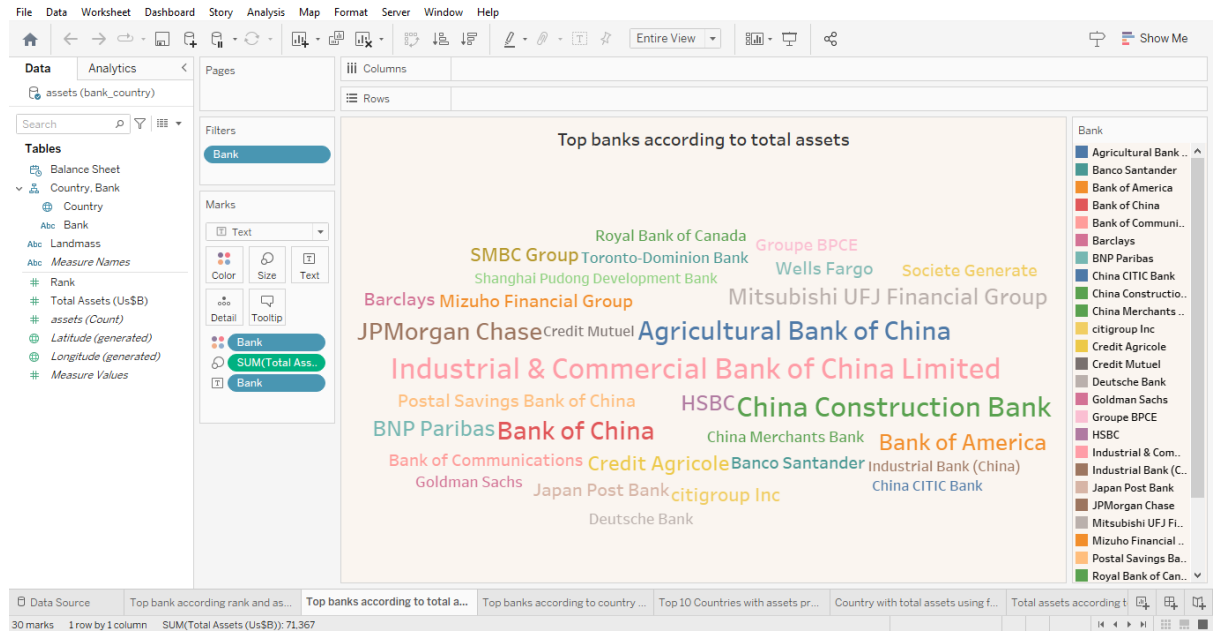


3. RESULT:

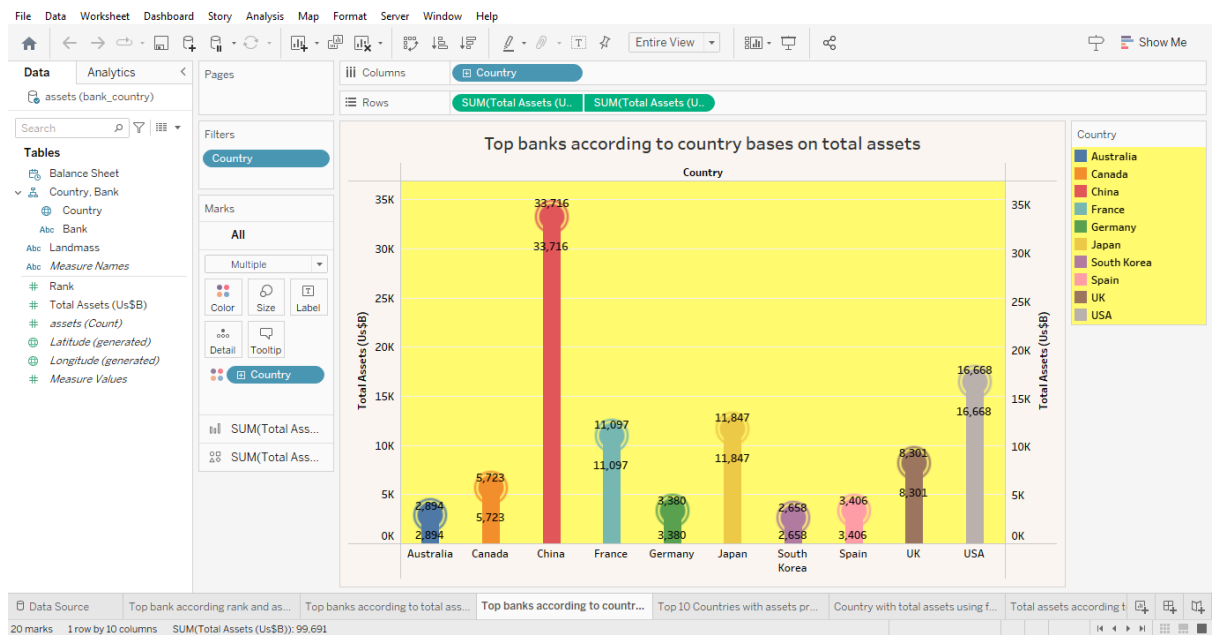
3.1 Top banks according rank and assets:



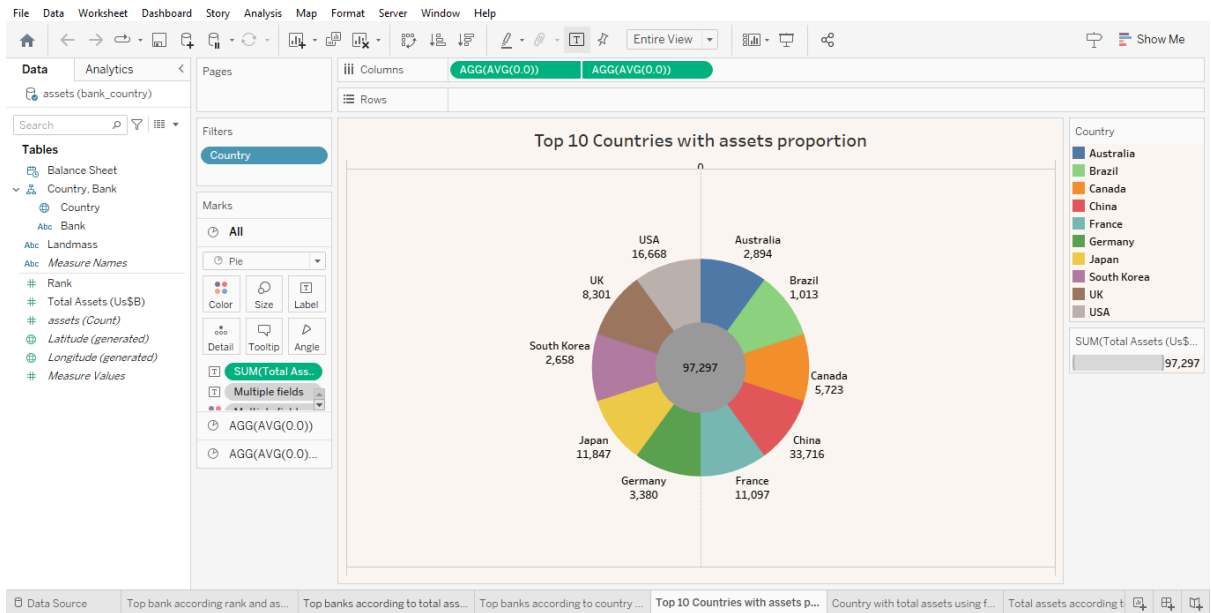
3.2 Top banks according to total assets:



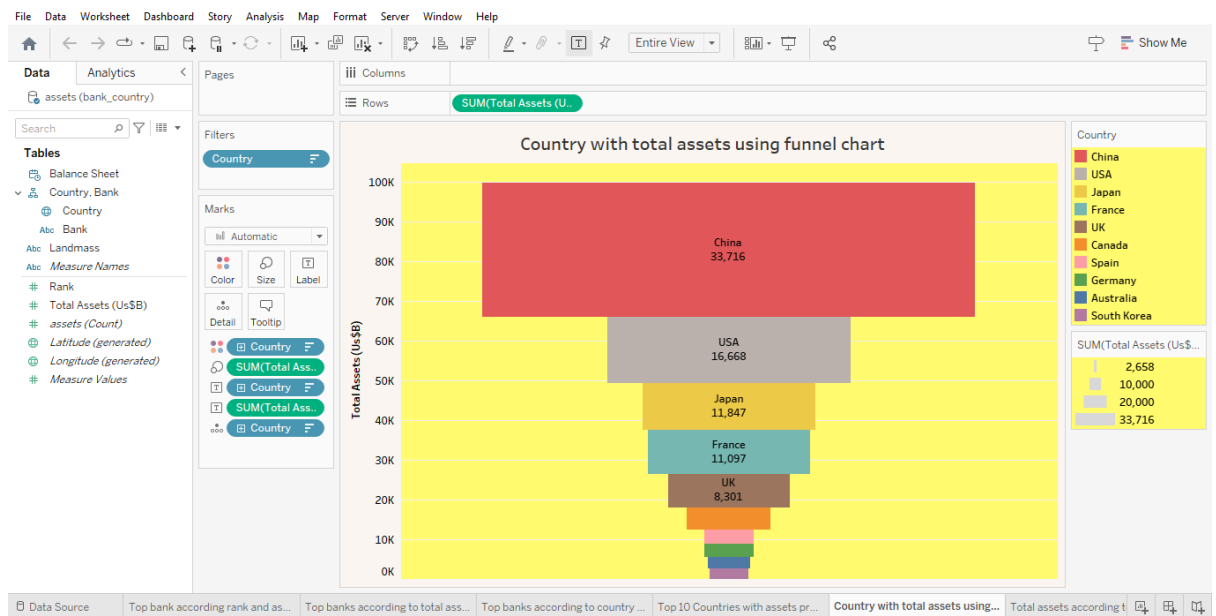
3.3 Top banks according to country bases on total assets:



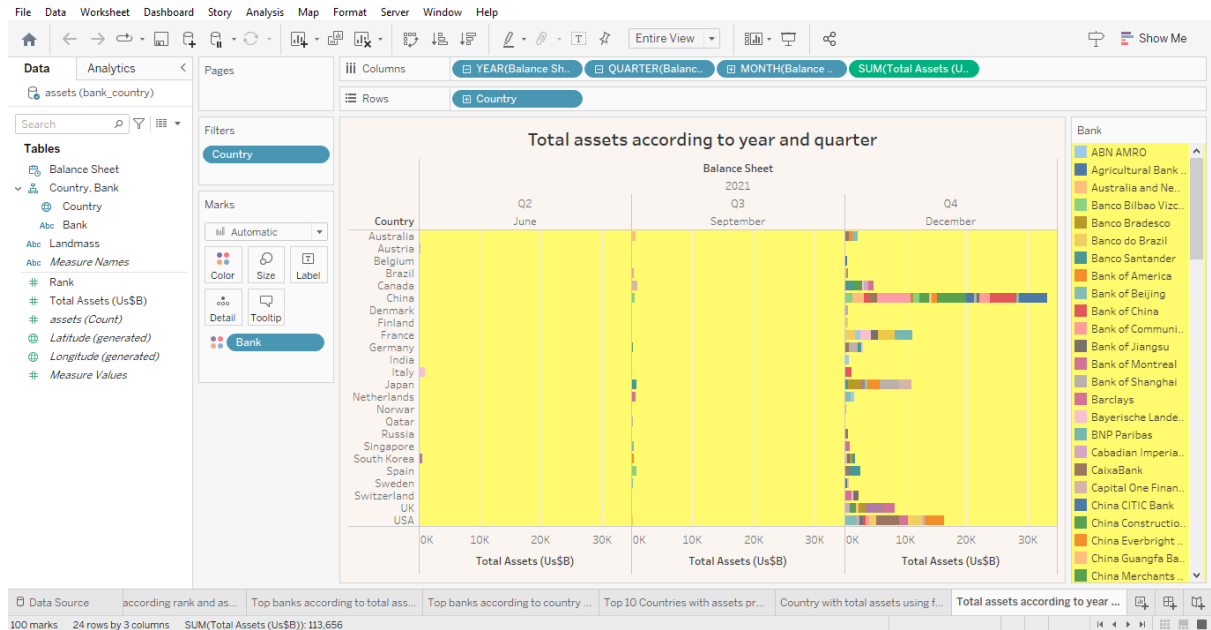
3.4 Top-10 countries with assets proportion:



3.5 Country with total assets using funnel chart:



3.6 Total assets according to year and quarter:



4. ADVANTAGES & DISADVANTAGES:

ADVANTAGES	DISADVANTAGES
Safely storing the public's wealth	The chances of going bankrupt
The widespread availability of affordable loans	The risk of fraud and robberies.
Propelling the economy forward.	This can occur in a crashing economy, as seen during the Great Depression.

5. APPLICATIONS:

A mortgage or rent, bank loans, money owed to suppliers, taxes due to the government, and employee payroll obligations. Current liabilities are obligations due within a year, while long-term liabilities are due more than one year out.

6. CONCLUSION:

Analysis of financial statements is extremely important for every business to grow and increase their revenue. It should not be compromised since it increases the efficiency of business operations. Better processes and expert analysis can help in the detailed analysis process.

7. FUTURE SCOPE:

- The banking sector is at a turning point. Key measures for banks are at a historical low point. The sector's price-to-book value has fallen to less than one-third the value of other industries.
- That gap is less the result of current profitability and more about uncertain profit growth in the future. While banks have pushed for great improvements recently.
- Margins are shrinking-down more than 25 percent in the past 15 years and expected to fall to 30 percent, another 20 percent decrease, in the next decade.
- Regulation and increasing intersectional competition are still worries, but the bigger threat is a global trend: new challenges-often from different industries and often benefiting from the kind of cross-industries platforms behind the recent success of companies such as Amazon, Google, Microsoft, PayPal and Spotify-with a vastly superior economic model.
- The market believes that banks are headed in the wrong direction, without a future-proof strategy.
- In the next era, banks can realign to compete in new arenas, organized around distinct customer needs. These arenas will expand far beyond the current definition of financial services and they will also be hotly contested by a wide range of tech giants, tech start-ups, and other nonbanks.
- But this daunting reorganization, or breakup, could also provide banks with a huge opportunity: higher margins, new revenue streams, and loftier valuations. Ambitious banks can break free from stagnant

valuations, thrive, and grow if they are willing to embrace the platforms of the future and make a few strategic, informed big bets.

8. APPENDIX:

```
<!DOCTYPE html>
<html lang="en">

<head>
  <meta charset="utf-8">
  <meta content="width=device-width, initial-scale=1.0" name="viewport">

  <title>Fin Analytica</title>
  <meta content="" name="description">
  <meta content="" name="keywords">

  <!-- Favicons -->
  <link href="assets/img/favicon.png" rel="icon">
  <link href="assets/img/apple-touch-icon.png" rel="apple-touch-icon">

  <!-- Google Fonts -->
  <link rel="preconnect" href="https://fonts.googleapis.com">
  <link rel="preconnect" href="https://fonts.gstatic.com" crossorigin>
  <link
href="https://fonts.googleapis.com/css2?family=Open+Sans:ital,wght@0,300;0,400;0,500;0,600;0,700;1,300;1,400;1,600;1,700&family=Montserrat:ital,wght@0,300;0,400;0,500;0,600;0,700;1,300;1,400;1,500;1,600;1,700&family=Raleway:ital,wght@0,300;0,400;0,500;0,600;0,700;1,300;1,400;1,500;1,600;1,700&display=swap"
rel="stylesheet">

  <!-- Vendor CSS Files -->
  <link href="assets/vendor/bootstrap/css/bootstrap.min.css" rel="stylesheet">
  <link href="assets/vendor/bootstrap-icons/bootstrap-icons.css"
rel="stylesheet">
  <link href="assets/vendor/aos/aos.css" rel="stylesheet">
  <link href="assets/vendor/glightbox/css/glightbox.min.css" rel="stylesheet">
  <link href="assets/vendor/swiper/swiper-bundle.min.css" rel="stylesheet">

  <!-- Template Main CSS File -->
  <link href="assets/css/main.css" rel="stylesheet">

  <!-- =====
  * Template Name: Impact - v1.1.1
  * Template URL: https://bootstrapmade.com/impact-bootstrap-business-website-
template/
  * Author: BootstrapMade.com
  * License: https://bootstrapmade.com/license/
  ===== -->
```



```

</head>

<body>

  <!-- ===== Header ===== -->
  <section id="topbar" class="topbar d-flex align-items-center">
    <div class="container d-flex justify-content-center justify-content-md-between">
      <div class="contact-info d-flex align-items-center">
        <i class="bi bi-envelope d-flex align-items-center"><a href="mailto:contact@example.com">finanalytica@gmail.com</a></i>
        <i class="bi bi-phone d-flex align-items-center ms-4"><span>+999999999</span></i>
      </div>
      <div class="social-links d-none d-md-flex align-items-center">
        <a href="#" class="twitter"><i class="bi bi-twitter"></i></a>
        <a href="#" class="facebook"><i class="bi bi-facebook"></i></a>
        <a href="#" class="instagram"><i class="bi bi-instagram"></i></a>
        <a href="#" class="linkedin"><i class="bi bi-linkedin"></i></i></a>
      </div>
    </div>
  </section><!-- End Top Bar -->

  <header id="header" class="header d-flex align-items-center">

    <div class="container-fluid container-xl d-flex align-items-center justify-content-between">
      <a href="index.html" class="logo d-flex align-items-center">
        <!-- Uncomment the line below if you also wish to use an image logo -->
        <!--  -->
        <h1>Fin Analytica<span>.</span></h1>
      </a>
      <nav id="navbar" class="navbar">
        <ul>
          <li><a href="#hero">Home</a></li>
          <li><a href="#about">About</a></li>
          <li><a href="#portfolio">Dashboard</a></li>
          <li><a href="#team">Story</a></li>
          <li><a href="#contact">Contact</a></li>
        </ul>
      </nav><!-- .navbar -->

      <i class="mobile-nav-toggle mobile-nav-show bi bi-list"></i>
      <i class="mobile-nav-toggle mobile-nav-hide d-none bi bi-x"></i>
    </div>
  </div>

```

```

</header><!-- End Header -->
<!-- End Header -->

<!-- ===== Hero Section ===== -->
<section id="hero" class="hero">
  <div class="container position-relative">
    <div class="row gy-5" data-aos="fade-in">
      <div class="col-lg-6 order-2 order-lg-1 d-flex flex-column justify-content-center text-center text-lg-start">
        <h2>Welcome to <span>Fin Analytica</span></h2>
        <p>A widely used approach to analyzing a bank, CAMELS, considers a bank's Capital adequacy, Asset quality, Management capabilities, Earnings sufficiency, Liquidity position, and Sensitivity to market risk..</p>
        <div class="d-flex justify-content-center justify-content-lg-start">
          <a href="#about" class="btn-get-started">Get Started</a>
          <a href="https://www.youtube.com/watch?v=FTTGALaRZoc" class="glightbox btn-watch-video d-flex align-items-center"><i class="bi bi-play-circle"></i><span>Watch Video</span></a>
        </div>
      </div>
      <div class="col-lg-6 order-1 order-lg-2">
        
      </div>
    </div>
  </div>

  <div class="icon-boxes position-relative">
    <div class="container position-relative">
      <div class="row gy-4 mt-5">

        <div class="col-xl-3 col-md-6" data-aos="fade-up" data-aos-delay="100">
          <div class="icon-box">
            <div class="icon"><i class="bi bi-card-text"></i></div>
            <h4 class="title"><a href="" class="stretched-link">Statiscal analysis</a></h4>
          </div>
        </div>
        <!--End Icon Box -->

        <div class="col-xl-3 col-md-6" data-aos="fade-up" data-aos-delay="200">
          <div class="icon-box">
            <div class="icon"><i class="bi bi-bar-chart"></i></div>
            <h4 class="title"><a href="" class="stretched-link">Data Visualization</a></h4>
          </div>
        </div>
      </div>
    </div>
  </div>

```

```

        </div>
        <!--End Icon Box -->

        <div class="col-xl-3 col-md-6" data-aos="fade-up" data-aos-
delay="300">
            <div class="icon-box">
                <div class="icon"><i class="bi bi-laptop"></i></div>
                <h4 class="title"><a href="" class="stretched-link">Machine
Learning</a></h4>
            </div>
        </div>
        <!--End Icon Box -->

        <div class="col-xl-3 col-md-6" data-aos="fade-up" data-aos-
delay="500">
            <div class="icon-box">
                <div class="icon"><i class="bi bi-cpu"></i></div>
                <h4 class="title"><a href="" class="stretched-link">Artificial
Intelligence</a></h4>
            </div>
        </div>
        <!--End Icon Box -->

    </div>
</div>
</div>

</div>
</section>
<!-- End Hero Section -->

<main id="main">

    <!-- ===== About Us Section ===== -->
    <section id="about" class="about">
        <div class="container" data-aos="fade-up">

            <div class="section-header">
                <h2>About Us</h2>
                <p>We provide best Business intelligence solutions to the
companies,which makes a strategy for elevating their business in the
market</p>
            </div>

            <div class="row gy-4">
                <div class="col-lg-6">
                    <h3>Insight generations through sophasticated tools</h3>

```

```

    </div>
    <div class="col-lg-6">
        <div class="content ps-0 ps-lg-5">
            <p class="fst-italic">
                We provide business solutions in various domains.
            </p>
            <ul>
                <li><i class="bi bi-check-circle-fill"></i> Insights
generations using Business Intelligence.</li>
                <li><i class="bi bi-check-circle-fill"></i> Building Data
models using Statistics.</li>
                <li><i class="bi bi-check-circle-fill"></i> Developing the
predictive models.</li>
            </ul>

            <div class="position-relative mt-4">
                
                <a href="https://www.youtube.com/watch?v=LXb3EKWsInQ"
class="lightbox play-btn"></a>
            </div>
        </div>
    </div>
</div>
</section><!-- End About Us Section -->

<!-- ===== Stats Counter Section ===== -->
<section id="stats-counter" class="stats-counter">
    <div class="container" data-aos="fade-up">

        <div class="row gy-4 align-items-center">

            <div class="col-lg-6">
                
            </div>

            <div class="col-lg-6">

                <div class="stats-item d-flex align-items-center">

```

```

        <span data-purecounter-start="0" data-purecounter-end="1000000"
data-purecounter-duration="1" class="purecounter"></span>
        <p><strong>Students</strong> has Succesfully trained</p>
    </div><!-- End Stats Item -->

    <div class="stats-item d-flex align-items-center">
        <span data-purecounter-start="0" data-purecounter-end="300"
data-purecounter-duration="1" class="purecounter"></span>
        <p><strong>Projects</strong> has been developed</p>
    </div><!-- End Stats Item -->

    <div class="stats-item d-flex align-items-center">
        <span data-purecounter-start="0" data-purecounter-end="10000"
data-purecounter-duration="1" class="purecounter"></span>
        <p><strong>Hours Of Support</strong> has been delivered</p>
    </div><!-- End Stats Item -->

</div>

</div>

</div>

</section><!-- End Stats Counter Section -->

<!-- ===== Call To Action Section ===== -->
<section id="call-to-action" class="call-to-action">
    <div class="container text-center" data-aos="zoom-out">
        <a href="https://www.youtube.com/watch?v=To2nuBRP7fE" class="glightbox
play-btn"></a>
        <h3>Call To Action</h3>
        <a class="cta-btn" href="#">Call To Action</a>
    </div>
</section><!-- End Call To Action Section -->

<!-- ===== Portfolio Section ===== -->
<section id="portfolio" class="portfolio sections-bg">
    <div class="container" data-aos="fade-up">

        <div class="section-header">
            <h2>Insights</h2>

        </div>
        <div class='tableauPlaceholder' id='viz1671014445792' style='position:
relative'><noscript><a href='#'><img alt='Financial analysis of banks '
src='https://public.tableau.com/static/images/FinancialAnalysisofBanks/Financialanalysisofbanks/1_rss.png' style='border:
none' /></a></noscript><object

```

```

class='tableauViz' style='display:none;'><param name='host_url'
value='https%3A%2F%2Fpublic.tableau.com%2F' /> <param
name='embed_code_version' value='3' /> <param name='site_root' value=''
/><param name='name'
value='FinancialAnalysisofBanks&#47;Financialanalysisofbanks' /><param
name='tabs' value='no' /><param name='toolbar' value='yes' /><param
name='static_image'
value='https:&#47;&#47;public.tableau.com&#47;static&#47;images&#47;fi&#47;fin
ancialAnalysisofBanks&#47;Financialanalysisofbanks&#47;1.png' /> <param
name='animate_transition' value='yes' /><param name='display_static_image'
value='yes' /><param name='display_spinner' value='yes' /><param
name='display_overlay' value='yes' /><param name='display_count' value='yes'
/><param name='language' value='en-US' /><param name='filter'
value='publish=yes' /></object></div> <script
type='text/javascript'> var divElement =
document.getElementById('viz1671014445792'); var vizElement
= divElement.getElementsByTagName('object')[0]; if (
divElement.offsetWidth > 800 ) {
vizElement.style.width='100%';vizElement.style.height=(divElement.offsetWidth*
0.75)+'px';} else if ( divElement.offsetWidth > 500 ) {
vizElement.style.width='100%';vizElement.style.height=(divElement.offsetWidth*
0.75)+'px';} else {
vizElement.style.width='100%';vizElement.style.height='1027px';}
var scriptElement =
document.createElement('script'); scriptElement.src =
'https://public.tableau.com/javascripts/api/viz_v1.js'; viz
Element.parentNode.insertBefore(scriptElement,
vizElement); </script>
<div class='tableauPlaceholder' id='viz1681791179817' style='position:
relative'><noscript><a href='#'><img alt='Story board '
src='https:&#47;&#47;public.tableau.com&#47;static&#47;images&#47;fi&#47;finan
cialanalysis3&#47;Storyboard&#47;1_rss.png' style='border: none'
/></a></noscript><object class='tableauViz' style='display:none;'><param
name='host_url' value='https%3A%2F%2Fpublic.tableau.com%2F' /> <param
name='embed_code_version' value='3' /> <param name='site_root' value=''
/><param name='name' value='financialanalysis3&#47;Storyboard' /><param
name='tabs' value='no' /><param name='toolbar' value='yes' /><param
name='static_image'
value='https:&#47;&#47;public.tableau.com&#47;static&#47;images&#47;fi&#47;fin
ancialanalysis3&#47;Storyboard&#47;1.png' /> <param name='animate_transition'
value='yes' /><param name='display_static_image' value='yes' /><param
name='display_spinner' value='yes' /><param name='display_overlay' value='yes'
/><param name='display_count' value='yes' /><param name='language' value='en-
US' /></object></div> <script
type='text/javascript'> var divElement =
document.getElementById('viz1681791179817'); var vizElement
=
divElement.getElementsByTagName('object')[0]; vizElement.st

```

```

yle.width='100%';vizElement.style.height=(divElement.offsetWidth*0.75)+'px';
        var scriptElement =
document.createElement('script');                                scriptElement.src =
'https://public.tableau.com/javascripts/api/viz_v1.js';                                viz
Element.parentNode.insertBefore(scriptElement,
vizElement);                                </script>
        <div class='tableauPlaceholder' id='viz1681791268358' style='position:
relative'><noscript><a href='#'><img alt='Financial analysis of banks - 2 '
src='https://public.tableau.com/static/images/financialanalysis2_16817063180270/Financialanalysisofbanks-2_1_rss.png'
style='border: none' /></a></noscript><object
class='tableauViz' style='display:none;'><param name='host_url'
value='https%3A%2F%2Fpublic.tableau.com%2F' /> <param
name='embed_code_version' value='3' /> <param name='site_root' value=''
/><param name='name'
value='financialanalysis2_16817063180270/Financialanalysisofbanks-2'
/><param name='tabs' value='no' /><param name='toolbar' value='yes' /><param
name='static_image'
value='https://public.tableau.com/static/images/financialanalysis2_16817063180270/Financialanalysisofbanks-2_1.png' />
<param name='animate_transition' value='yes' /><param
name='display_static_image' value='yes' /><param name='display_spinner'
value='yes' /><param name='display_overlay' value='yes' /><param
name='display_count' value='yes' /><param name='language' value='en-US'
/></object></div>                                <script
type='text/javascript'>                                var divElement =
document.getElementById('viz1681791268358');                                var vizElement
= divElement.getElementsByTagName('object')[0];                                if (
divElement.offsetWidth > 800 ) {
vizElement.style.width='100%';vizElement.style.height=(divElement.offsetWidth*
0.75)+'px';} else if ( divElement.offsetWidth > 500 ) {
vizElement.style.width='100%';vizElement.style.height=(divElement.offsetWidth*
0.75)+'px';} else {
vizElement.style.width='100%';vizElement.style.height='977px';}
        var scriptElement =
document.createElement('script');                                scriptElement.src =
'https://public.tableau.com/javascripts/api/viz_v1.js';                                viz
Element.parentNode.insertBefore(scriptElement,
vizElement);                                </script>
        </div>
</section><!-- End Portfolio Section -->

<!-- ===== Our Team Section ===== -->
<section id="team" class="team">
    <div class="container" data-aos="fade-up">

        <div class="section-header">
            <h2>Story Board</h2>

```

```

<div class='tableauPlaceholder' id='viz1681790900931'
style='position: relative'><noscript><a href='#'><img alt='Financial analysis
of banks - 1 '
src='https://public.tableau.com/static/images/financialanalysis1_16817062431940/Financialanalysisofbanks-1/1_rss.png'
style='border: none' /></a></noscript><object
class='tableauViz' style='display:none;'><param name='host_url'
value='https://public.tableau.com/' /> <param
name='embed_code_version' value='3' /> <param name='site_root' value=''
/><param name='name'
value='financialanalysis1_16817062431940/Financialanalysisofbanks-1'
/><param name='tabs' value='no' /><param name='toolbar' value='yes' /><param
name='static_image'
value='https://public.tableau.com/static/images/financialanalysis1_16817062431940/Financialanalysisofbanks-1/1.png' />
<param name='animate_transition' value='yes' /><param
name='display_static_image' value='yes' /><param name='display_spinner'
value='yes' /><param name='display_overlay' value='yes' /><param
name='display_count' value='yes' /><param name='language' value='en-US'
/></object></div>
<script
type='text/javascript'>
var divElement =
document.getElementById('viz1681790900931');
var vizElement
= divElement.getElementsByTagName('object')[0];
if (
divElement.offsetWidth > 800 ) {
vizElement.style.width='100%';vizElement.style.height=(divElement.offsetWidth*
0.75)+'px';} else if ( divElement.offsetWidth > 500 ) {
vizElement.style.width='100%';vizElement.style.height=(divElement.offsetWidth*
0.75)+'px';} else {
vizElement.style.width='100%';vizElement.style.height='977px';}
var scriptElement =
document.createElement('script');
scriptElement.src =
'https://public.tableau.com/javascripts/api/viz_v1.js';
viz
Element.parentNode.insertBefore(scriptElement,
vizElement);
</script>
<div class='tableauPlaceholder' id='viz1681791179817'
style='position: relative'><noscript><a href='#'><img alt='Story board '
src='https://public.tableau.com/static/images/financialanalysis3/Storyboard/1_rss.png' style='border: none'
/></a></noscript><object class='tableauViz' style='display:none;'><param
name='host_url' value='https://public.tableau.com/' /> <param
name='embed_code_version' value='3' /> <param name='site_root' value=''
/><param name='name' value='financialanalysis3/Storyboard' /><param
name='tabs' value='no' /><param name='toolbar' value='yes' /><param
name='static_image'
value='https://public.tableau.com/static/images/financialanalysis3/Storyboard/1.png' /> <param name='animate_transition'
value='yes' /><param name='display_static_image' value='yes' /><param
name='display_spinner' value='yes' /><param name='display_overlay' value='yes'

```



```

/><param name='display_count' value='yes' /><param name='language' value='en-US' /></object></div>
    <script
type='text/javascript'>
        var divElement =
document.getElementById('viz1681791179817');
        var vizElement
=
divElement.getElementsByTagName('object')[0];
        vizElement.st
yle.width='100%';vizElement.style.height=(divElement.offsetWidth*0.75)+'px';
        var scriptElement =
document.createElement('script');
        scriptElement.src =
'https://public.tableau.com/javascripts/api/viz_v1.js';
        viz
Element.parentNode.insertBefore(scriptElement,
vizElement);
    </script>
    <div class='tableauPlaceholder' id='viz1681791268358'
style='position: relative'><noscript><a href='#'><img alt='Financial analysis
of banks - 2 '
src='https://public.tableau.com/static/images/financialanalysis2_16817063180270/Financialanalysisofbanks-2/1_rss.png'
style='border: none' /></a></noscript><object
class='tableauViz' style='display:none;'><param name='host_url'
value='https%3A%2F%2Fpublic.tableau.com%2F' /> <param
name='embed_code_version' value='3' /> <param name='site_root' value=''
/><param name='name'
value='financialanalysis2_16817063180270/Financialanalysisofbanks-2'
/><param name='tabs' value='no' /><param name='toolbar' value='yes' /><param
name='static_image'
value='https://public.tableau.com/static/images/financialanalysis2_16817063180270/Financialanalysisofbanks-2/1.png' />
<param name='animate_transition' value='yes' /><param
name='display_static_image' value='yes' /><param name='display_spinner'
value='yes' /><param name='display_overlay' value='yes' /><param
name='display_count' value='yes' /><param name='language' value='en-US'
/></object></div>
    <script
type='text/javascript'>
        var divElement =
document.getElementById('viz1681791268358');
        var vizElement
= divElement.getElementsByTagName('object')[0];
        if (
divElement.offsetWidth > 800 ) {
vizElement.style.width='100%';vizElement.style.height=(divElement.offsetWidth*
0.75)+'px';} else if ( divElement.offsetWidth > 500 ) {
vizElement.style.width='100%';vizElement.style.height=(divElement.offsetWidth*
0.75)+'px';} else {
vizElement.style.width='100%';vizElement.style.height='977px';}
        var scriptElement =
document.createElement('script');
        scriptElement.src =
'https://public.tableau.com/javascripts/api/viz_v1.js';
        viz
Element.parentNode.insertBefore(scriptElement,
vizElement);
    </script>
    <!-- ===== Contact Section ===== -->
    <section id="contact" class="contact">

```

```

<div class="container" data-aos="fade-up">

    <div class="section-header">
        <h2>Contact</h2>
        <p></p>
    </div>

    <div class='tableauPlaceholder' id='viz1681790900931' style='position:
relative'><noscript><a href='#'><img alt='Financial analysis of banks - 1 '
src='https://public.tableau.com/static/images/fi/financialanalysis1_16817062431940/Financialanalysisofbanks-1/1_rss.png'
style='border: none' /></a></noscript><object
class='tableauViz' style='display:none;'><param name='host_url'
value='https%3A%2F%2Fpublic.tableau.com%2F' /> <param
name='embed_code_version' value='3' /> <param name='site_root' value=''
/><param name='name'
value='financialanalysis1_16817062431940/Financialanalysisofbanks-1'
/><param name='tabs' value='no' /><param name='toolbar' value='yes' /><param
name='static_image'
value='https://public.tableau.com/static/images/fi/financialanalysis1_16817062431940/Financialanalysisofbanks-1/1.png' />
<param name='animate_transition' value='yes' /><param
name='display_static_image' value='yes' /><param name='display_spinner'
value='yes' /><param name='display_overlay' value='yes' /><param
name='display_count' value='yes' /><param name='language' value='en-US'
/></object></div>
        <script
type='text/javascript'>
            var divElement =
document.getElementById('viz1681790900931');
            var vizElement
= divElement.getElementsByTagName('object')[0];
            if (
divElement.offsetWidth > 800 ) {
vizElement.style.width='100%';vizElement.style.height=(divElement.offsetWidth*
0.75)+'px';} else if ( divElement.offsetWidth > 500 ) {
vizElement.style.width='100%';vizElement.style.height=(divElement.offsetWidth*
0.75)+'px';} else {
vizElement.style.width='100%';vizElement.style.height='977px';}
            var scriptElement =
document.createElement('script');
            scriptElement.src =
'https://public.tableau.com/javascripts/api/viz_v1.js';
            viz
Element.parentNode.insertBefore(scriptElement,
vizElement);
        </script>

    <div class='tableauPlaceholder' id='viz1681791179817' style='position:
relative'><noscript><a href='#'><img alt='Story board '
src='https://public.tableau.com/static/images/fi/financialanalysis3/Storyboard/1_rss.png' style='border: none'
/></a></noscript><object class='tableauViz' style='display:none;'><param
name='host_url' value='https%3A%2F%2Fpublic.tableau.com%2F' /> <param
name='embed_code_version' value='3' /> <param name='site_root' value=''
/><param name='name' value='financialanalysis3/Storyboard' /><param
name='tabs' value='no' /><param name='toolbar' value='yes' /><param

```

```

name='static_image'
value='https://public.tableau.com/static/images/financialanalysis3/Storyboard/1.png' /> <param name='animate_transition'
value='yes' /><param name='display_static_image' value='yes' /><param
name='display_spinner' value='yes' /><param name='display_overlay' value='yes'
/><param name='display_count' value='yes' /><param name='language' value='en-
US' /></object></div>
<script
type='text/javascript'>
var divElement =
document.getElementById('viz1681791179817');
var vizElement
=
divElement.getElementsByTagName('object')[0];
vizElement.st
yle.width='100%';vizElement.style.height=(divElement.offsetWidth*0.75)+'px';
var scriptElement =
document.createElement('script');
scriptElement.src =
'https://public.tableau.com/javascripts/api/viz_v1.js';
viz
Element.parentNode.insertBefore(scriptElement,
vizElement);
</script>
<div class='tableauPlaceholder' id='viz1681791268358' style='position:
relative'><noscript><a href='#'><img alt='Financial analysis of banks - 2 '
src='https://public.tableau.com/static/images/financialanalysis2_16817063180270/Financialanalysisofbanks-2/1_rss.png'
style='border: none' /></a></noscript><object
class='tableauViz' style='display:none;'><param name='host_url'
value='https%3A%2F%2Fpublic.tableau.com%2F' /> <param
name='embed_code_version' value='3' /> <param name='site_root' value=''
/><param name='name'
value='financialanalysis2_16817063180270/Financialanalysisofbanks-2'
/><param name='tabs' value='no' /><param name='toolbar' value='yes' /><param
name='static_image'
value='https://public.tableau.com/static/images/financialanalysis2_16817063180270/Financialanalysisofbanks-2/1.png' />
<param name='animate_transition' value='yes' /><param
name='display_static_image' value='yes' /><param name='display_spinner'
value='yes' /><param name='display_overlay' value='yes' /><param
name='display_count' value='yes' /><param name='language' value='en-US'
/></object></div>
<script
type='text/javascript'>
var divElement =
document.getElementById('viz1681791268358');
var vizElement
= divElement.getElementsByTagName('object')[0];
if (
divElement.offsetWidth > 800 ) {
vizElement.style.width='100%';vizElement.style.height=(divElement.offsetWidth*
0.75)+'px';} else if ( divElement.offsetWidth > 500 ) {
vizElement.style.width='100%';vizElement.style.height=(divElement.offsetWidth*
0.75)+'px';} else {
vizElement.style.width='100%';vizElement.style.height='977px';}
var scriptElement =
document.createElement('script');
scriptElement.src =
'https://public.tableau.com/javascripts/api/viz_v1.js';
viz

```

```

Element.parentNode.insertBefore(scriptElement,
vizElement);                                </script>
    <div class="row gx-lg-0 gy-4">

        <div class="col-lg-4">

            <div class="info-container d-flex flex-column align-items-center
justify-content-center">
                <div class="info-item d-flex">
                    <i class="bi bi-geo-alt flex-shrink-0"></i>
                    <div>
                        <h4>Location:</h4>
                        <p>Telangana</p>
                    </div>
                </div><!-- End Info Item -->

                <div class="info-item d-flex">
                    <i class="bi bi-envelope flex-shrink-0"></i>
                    <div>
                        <h4>Email:</h4>
                        <p>finanalytica</p>
                    </div>
                </div><!-- End Info Item -->

                <div class="info-item d-flex">
                    <i class="bi bi-phone flex-shrink-0"></i>
                    <div>
                        <h4>Call:</h4>
                        <p>+1 5589 55488 55</p>
                    </div>
                </div><!-- End Info Item -->

                <div class="info-item d-flex">
                    <i class="bi bi-clock flex-shrink-0"></i>
                    <div>
                        <h4>Open Hours:</h4>
                        <p>Mon-Sat: 11AM - 23PM</p>
                    </div>
                </div><!-- End Info Item -->
            </div>

            <div class="col-lg-8">
                <form action="forms/contact.php" method="post" role="form"
class="php-email-form">
                    <div class="row">
                        <div class="col-md-6 form-group">

```

```

        <input type="text" name="name" class="form-control"
id="name" placeholder="Your Name" required>
    </div>
    <div class="col-md-6 form-group mt-3 mt-md-0">
        <input type="email" class="form-control" name="email"
id="email" placeholder="Your Email" required>
    </div>
</div>
<div class="form-group mt-3">
    <input type="text" class="form-control" name="subject"
id="subject" placeholder="Subject" required>
</div>
<div class="form-group mt-3">
    <textarea class="form-control" name="message" rows="7"
placeholder="Message" required></textarea>
</div>
<div class="my-3">
    <div class="loading">Loading</div>
    <div class="error-message"></div>
    <div class="sent-message">Your message has been sent. Thank
you!</div>
</div>
<div class="text-center"><button type="submit">Send
Message</button></div>
</form>
</div><!-- End Contact Form -->

</div>

</div>
</section><!-- End Contact Section -->

</main><!-- End #main -->

<!-- ===== Footer ===== -->
<footer id="footer" class="footer">

    <div class="container">
        <div class="row gy-4">
            <div class="col-lg-5 col-md-12 footer-info">
                <a href="index.html" class="logo d-flex align-items-center">
                    <span>Fin Analytica</span>
                </a>
                <p>We provide solutions to your business.</p>
                <div class="social-links d-flex mt-4">
                    <a href="#" class="twitter"><i class="bi bi-twitter"></i></a>
                    <a href="#" class="facebook"><i class="bi bi-facebook"></i></a>
                    <a href="#" class="instagram"><i class="bi bi-instagram"></i></a>

```

```

        <a href="#" class="linkedin"><i class="bi bi-linkedin"></i></a>
    </div>
</div>

<div class="col-lg-2 col-6 footer-links">
    <h4>Useful Links</h4>
    <ul>
        <li><a href="#">Home</a></li>
        <li><a href="#">About us</a></li>
        <li><a href="#">Services</a></li>
        <li><a href="#">Terms of service</a></li>
        <li><a href="#">Privacy policy</a></li>
    </ul>
</div>

<div class="col-lg-2 col-6 footer-links">
    <h4>Our Services</h4>
    <ul>
        <li><a href="#">Data Science</a></li>
        <li><a href="#">Artificial Intelligence</a></li>
        <li><a href="#">Business Intelligence</a></li>
        <li><a href="#">Data Analytics</a></li>
        <li><a href="#">Cloud Application Development</a></li>
    </ul>
</div>

<div class="col-lg-3 col-md-12 footer-contact text-center text-md-
start">
    <h4>Contact Us</h4>
    <p>
        Gachibowli<br>
        Hyderabad,Telangana 500050<br>
        India <br><br>
        <strong>Phone:</strong> +1 5589 55488 55<br>
        <strong>Email:</strong> Finanalytica@example.com<br>
    </p>

</div>

</div>
</div>

<div class="container mt-4">
    <div class="copyright">
        &copy; Copyright <strong><span>Impact</span></strong>. All Rights
Reserved
    </div>
    <div class="credits">

```

```

        <!-- All the links in the footer should remain intact. -->
        <!-- You can delete the links only if you purchased the pro version. -
->

        <!-- Licensing information: https://bootstrapmade.com/license/ -->
        <!-- Purchase the pro version with working PHP/AJAX contact form:
https://bootstrapmade.com/impact-bootstrap-business-website-template/ -->
        Designed by <a href="https://bootstrapmade.com/">BootstrapMade</a>
    </div>
</div>

</footer><!-- End Footer -->
<!-- End Footer -->

<a href="#" class="scroll-top d-flex align-items-center justify-content-
center"><i class="bi bi-arrow-up-short"></i></a>

<div id="preloader"></div>

<!-- Vendor JS Files -->
<script src="assets/vendor/bootstrap/js/bootstrap.bundle.min.js"></script>
<script src="assets/vendor/aos/aos.js"></script>
<script src="assets/vendor/glightbox/js/glightbox.min.js"></script>
<script src="assets/vendor/purecounter/purecounter_vanilla.js"></script>
<script src="assets/vendor/swiper/swiper-bundle.min.js"></script>
<script src="assets/vendor/isotope-layout/isotope.pkgd.min.js"></script>
<script src="assets/vendor/php-email-form/validate.js"></script>

<!-- Template Main JS File -->
<script src="assets/js/main.js"></script>

</body>

</html>

```