

```
import numpy as np
import pandas as pd
import matplotlib.pyplot as plt
import os
import seaborn as sns
os.environ['KAGGLE_CONFIG_DIR']='/content'

!kaggle datasets download -d thedevastator/hospitals-in-the-united-states-a-comprehensive-d

Traceback (most recent call last):
  File "/usr/local/bin/kaggle", line 5, in <module>
    from kaggle.cli import main
  File "/usr/local/lib/python3.9/dist-packages/kaggle/__init__.py", line 23, in <module>
    api.authenticate()
  File "/usr/local/lib/python3.9/dist-packages/kaggle/api/kaggle_api_extended.py", line 164, in authenticate
    raise IOError('Could not find {}. Make sure it's located in'
OSError: Could not find kaggle.json. Make sure it's located in /content. Or use the environment method.
```

```
df=pd.read_csv('Hospital_General_Information.csv')
```

```
df.shape
```

```
(4818, 30)
```

```
df.info()
```

```
<class 'pandas.core.frame.DataFrame'>
RangeIndex: 4818 entries, 0 to 4817
Data columns (total 30 columns):
#   Column                                     Non-Null Count  Dtype
---  -
0   index                                     4818 non-null   int64
1   Provider ID                             4818 non-null   int64
2   Hospital Name                           4818 non-null   object
3   Address                                 4818 non-null   object
4   City                                    4818 non-null   object
5   State                                  4818 non-null   object
6   ZIP Code                               4818 non-null   int64
7   County Name                            4803 non-null   object
8   Phone Number                           4818 non-null   int64
9   Hospital Type                           4818 non-null   object
10  Hospital Ownership                       4818 non-null   object
11  Emergency Services                       4818 non-null   bool
12  Meets criteria for meaningful use of EHRs 0 non-null     float64
13  Hospital overall rating                 3648 non-null   float64
14  Hospital overall rating footnote         1342 non-null   object
15  Mortality national comparison           4818 non-null   object
16  Mortality national comparison footnote   1337 non-null   object
17  Safety of care national comparison       4818 non-null   object
18  Safety of care national comparison footnote 1892 non-null   object
19  Readmission national comparison         4818 non-null   object
20  Readmission national comparison footnote 1002 non-null   object
21  Patient experience national comparison   4818 non-null   object
22  Patient experience national comparison footnote 1355 non-null   object
23  Effectiveness of care national comparison 4818 non-null   object
24  Effectiveness of care national comparison footnote 1116 non-null   object
25  Timeliness of care national comparison   4818 non-null   object
26  Timeliness of care national comparison footnote 1331 non-null   object
27  Efficient use of medical imaging national comparison 4818 non-null   object
28  Efficient use of medical imaging national comparison footnote 2026 non-null   object
29  Location                                4818 non-null   object
dtypes: bool(1), float64(2), int64(4), object(23)
memory usage: 1.1+ MB
```

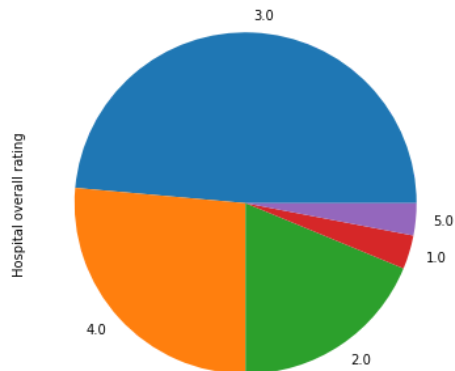
```
df.describe()
```

	index	Provider ID	ZIP Code	Phone Number	Meets criteria for meaningful use of EHRs	Hospital overall rating
count	4818.000000	4818.000000	4818.000000	4.818000e+03	0.0	3648.000000
mean	2408.500000	267983.546492	53956.188667	5.849487e+09	NaN	3.073465
std	1390.981129	156646.082755	26915.868321	2.329768e+09	NaN	0.834595
min	0.000000	10001.000000	603.000000	9.369338e+08	NaN	1.000000
25%	1204.250000	140185.250000	33013.750000	4.017728e+09	NaN	3.000000
50%	2408.500000	260037.000000	55395.500000	6.053298e+09	NaN	3.000000
75%	3612.750000	390209.250000	76019.250000	7.877564e+09	NaN	4.000000

```
df['Hospital overall rating'].value_counts()
```

```
3.0    1772
4.0     964
2.0     684
1.0     117
5.0     111
Name: Hospital overall rating, dtype: int64
```

```
a=df['Hospital overall rating'].value_counts().plot(kind='pie', figsize=(6, 6))
```



```
df['Mortality national comparison'].value_counts()
```

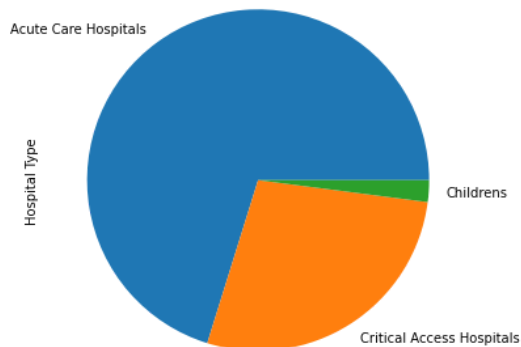
```
Same as the National average    2736
Not Available                    1337
Above the National average       402
Below the National average       343
Name: Mortality national comparison, dtype: int64
```

```
df['Hospital Type'].value_counts()
```

```
Acute Care Hospitals    3382
Critical Access Hospitals 1337
Childrens                99
Name: Hospital Type, dtype: int64
```

```
df['Hospital Type'].value_counts().plot(kind='pie', figsize=(6, 6))
```

```
<Axes: ylabel='Hospital Type'>
```



```
df['Meets criteria for meaningful use of EHRs'].value_counts()
```

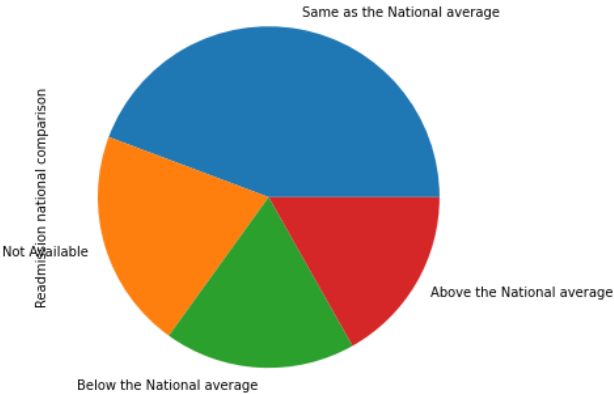
```
Series([], Name: Meets criteria for meaningful use of EHRs, dtype: int64)
```

```
df['Readmission national comparison'].value_counts()
```

```
Same as the National average    2133
Not Available                    1002
Below the National average      872
Above the National average      811
Name: Readmission national comparison, dtype: int64

df['Readmission national comparison'].value_counts().plot(kind='pie', figsize=(6, 6))

<Axes: ylabel='Readmission national comparison'>
```

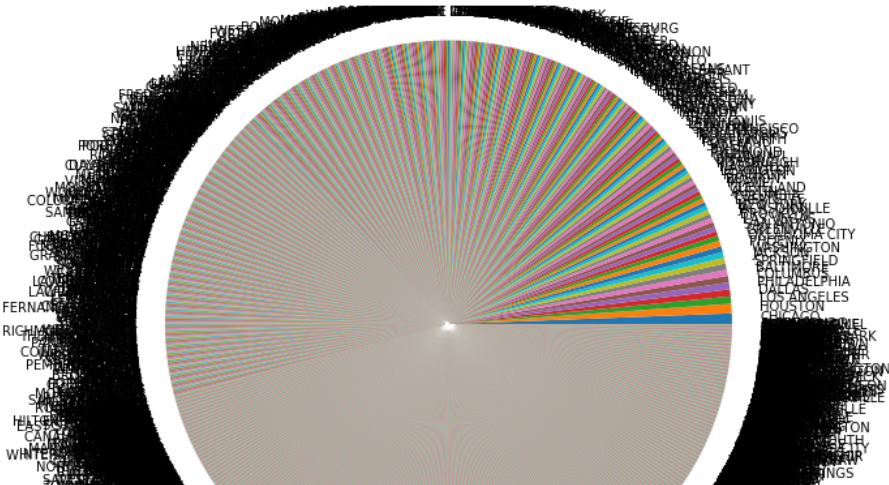


```
df['City'].value_counts()


CHICAGO          29
HOUSTON          26
LOS ANGELES      20
DALLAS           19
PHILADELPHIA     19
..
BARBOURVILLE    1
CROWLEY          1
MOUNT CARMEL     1
ALBIA            1
ELLENSBURG       1
Name: City, Length: 2949, dtype: int64
```

```
df['City'].value_counts().plot(kind='pie', figsize=(10, 10))

<Axes: ylabel='City'>
```



```
sns.boxplot( x='City', y='Hospital overall rating', data=df, )
plt.show()
```



```
print('The Dataframe:\n',df)
print('\n'+ '-'*250+'\n')
print(df.shape)
print('\n'+ '-'*250+'\n')
print(df.head())
print('\n'+ '-'*250+'\n')
print(df.describe())
print('\n'+ '-'*250+'\n')
print(df.info())
print('\n'+ '-'*250+'\n')

print(df.sort_values(by=['State'],ascending=True))
print('\n'+ '-'*250+'\n')
print(df.sort_values(by=['Hospital overall rating'],ascending=True))
print('\n'+ '-'*250+'\n')
print(df.sort_values(by=['Mortality national comparison'],ascending=True))
print('\n'+ '-'*250+'\n')
print(df.sort_values(by=['Location'],ascending=True))
print('\n'+ '-'*250+'\n')
print(df.fillna(0,inplace=True))
print('\n'+ '-'*250+'\n')
print(df.fillna(' '))
print('\n'+ '-'*250+'\n')
```

The Dataframe:

	index	Provider ID	Hospital Name \
0	0	10005	MARSHALL MEDICAL CENTER SOUTH
1	1	10032	WEDOWEE HOSPITAL
2	2	10131	CRESTWOOD MEDICAL CENTER
3	3	20001	PROVIDENCE ALASKA MEDICAL CENTER
4	4	20018	YUKON KUSKOKWIM DELTA REG HOSPITAL
...	...	...	...
4813	4813	501333	KITTITAS VALLEY COMMUNITY HOSPITAL
4814	4814	450827	KELL WEST REGIONAL HOSPITAL
4815	4815	501310	NEWPORT COMMUNITY HOSPITAL
4816	4816	670107	BAYLOR EMERGENCY MEDICAL CENTER
4817	4817	450213	UNIVERSITY HEALTH SYSTEM

	Address	City	State	ZIP Code \
0	2505 U S HIGHWAY 431 NORTH	BOAZ	AL	35957
1	209 NORTH MAIN STREET	WEDOWEE	AL	36278
2	ONE HOSPITAL DR SE	HUNTSVILLE	AL	35801
3	BOX 196604	ANCHORAGE	AK	99508
4	PO BOX 287	BETHEL	AK	99559
...	...	...	...	...
4813	603 SOUTH CHESTNUT	ELLENSBURG	WA	98926
4814	5402 KELL WEST BOULEVARD	WICHITA FALLS	TX	76310
4815	714 WEST PINE STREET	NEWPORT	WA	99156
4816	12500 SOUTH FREEWAY SUITE 100	BURLESON	TX	76028
4817	4502 MEDICAL DR	SAN ANTONIO	TX	78229

	County Name	Phone Number	Hospital Type ... \
0	MARSHALL	2565938310	Acute Care Hospitals ...
1	RANDOLPH	2563572111	Acute Care Hospitals ...
2	MADISON	2568823100	Acute Care Hospitals ...
3	ANCHORAGE	9072123675	Acute Care Hospitals ...
4	BETHEL	9075436300	Acute Care Hospitals ...
...	...	...	...
4813	KITTITAS	5099629841	Critical Access Hospitals ...
4814	WICHITA	9406925888	Acute Care Hospitals ...
4815	PEND OREILLE	5094472441	Critical Access Hospitals ...
4816	JOHNSON	2142946250	Acute Care Hospitals ...
4817	BEXAR	2103584000	Acute Care Hospitals ...

	Readmission national comparison footnote \
0	NaN
1	NaN
2	NaN
3	NaN
4	NaN
...	...
4813	NaN
4814	NaN
4815	NaN
4816	Results are not available for this reporting p...
4817	NaN

	Patient experience national comparison \
0	Same as the National average
1	Not Available
2	Same as the National average

---

[Colab paid products](#) - [Cancel contracts here](#)

×