

Project Report Template

1 INTRODUCTION

1.1 Overview

A brief description about your project

1.2 Purpose

The use of this project. What can be achieved using this.

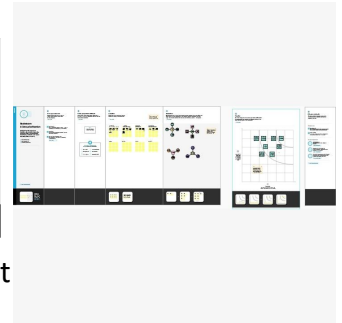
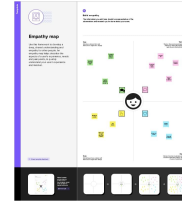
2 Problem Definition & Design Thinking

2.1 Empathy Map

Paste the empathy map screenshot

2.2 Ideation & Brainstorming Map

Paste the Ideation & brainstorming map screenshot

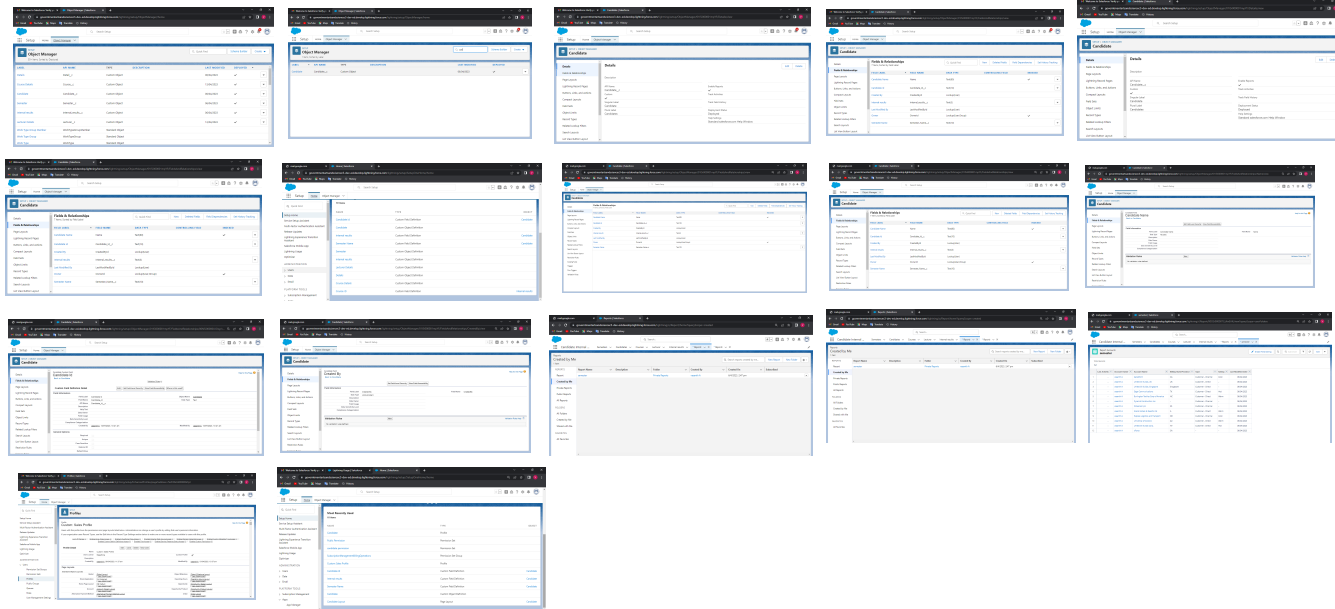


3 RESULT

3.1 Data Model:

Object name	Fields in the Object	
Semester	Field label	Data type
	Semester Name	Text
	Course(Lookup)	Text
Candidate	Field label	Data type
	Candidate Name	Text
	Candidate Id	Text
	Semester Name	Text
	internal results(lookup)	Text
Course Detail	Field Label	Data Type
	Course Name	Text
	Course ID	Text
Lecturer Detail	Field Label	Data Type
	Lecturer Role	Text
	Lecturer Name	Text
	Course ID	Text
	Course(Lookup)	Text
Internal Result	Field Label	Data type
	Candidate ID	Text
	Course ID	Text
	Marks	Text

3.2 Activity&Screenshot



4.Trailhead Profile Public URL

Team Lead- <https://trailblazer.me/id/hgahlot3>

Team Member1- <https://trailblazer.me/id/pkumar4796>

Team Member2- <https://trailblazer.me/id/sathm53>

Team Member3-<https://trailblazer.me/id/cchandrukutty>

Project Report Template

5 ADVANTAGES & DISADVANTAGE

List of advantages and disadvantages of the proposed solution

6 APPLICATIONS

The areas where this solution can be applied

7 CONCLUSION

Conclusion summarizing the entire work and findings.

8 FUTURE SCOPE

Enhancements that can be made in the future.