

AMERICAN
KEY
RETAILER

\$1.48M

Sum of Total Sales

4M

Sum of Units Sold

531.98...

Sum of Operatina Profit

0.36

Average of Operatina M...

Quarter

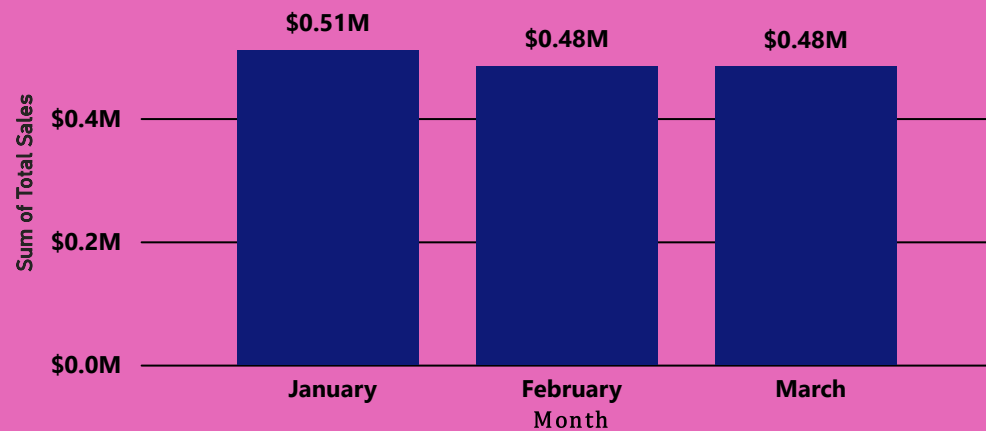
Qtr 1

Qtr 2

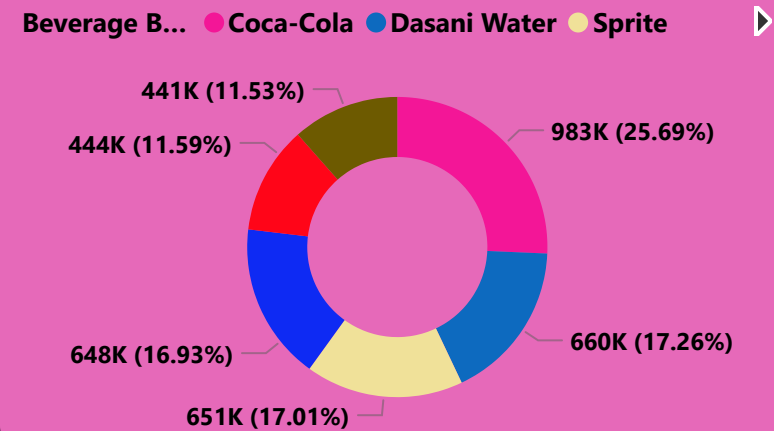
Qtr 3

Qtr 4

Sum of Total Sales by Month



Sum of Units Sold by Beverage Brand



Region

Midwest

Northe...

South

Southe...

West

Beverage ...

All

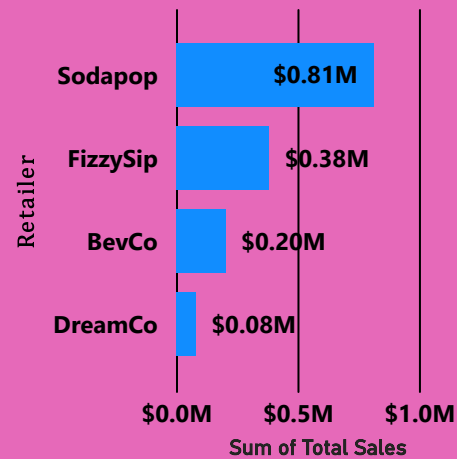
Month

January

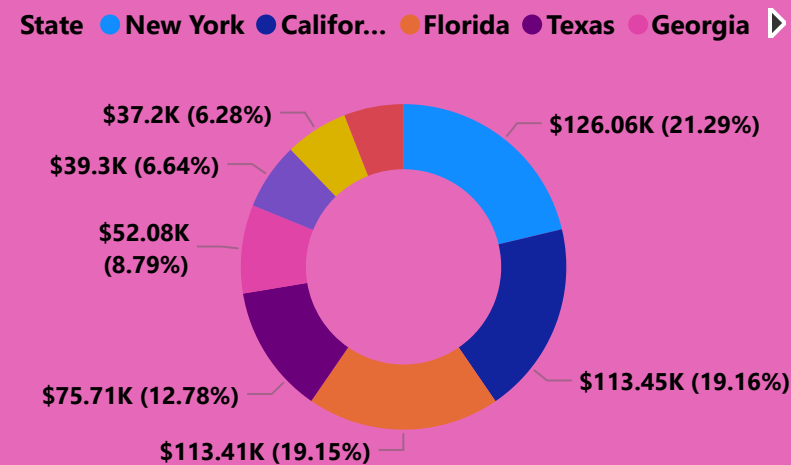
February

March

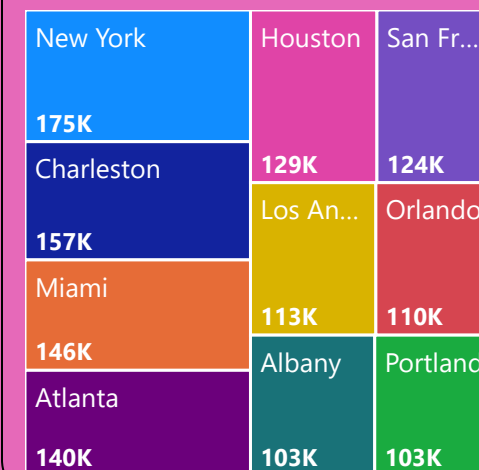
Sum of Total Sales by Retailer



Sum of Total Sales by State



Sum of Units Sold by City



Retailer

BevCo

DreamCo

FizzySip

Sodapop

Sum of Operating Profit by Beverage Brand

Bevera... ● Coca-Cola ● Dasani Water

