

Credit Card Transaction Report

1.20M

Total Revenue

12K

Total Transaction Cost

1M

Total Transaction Amount

139K

Total Interest

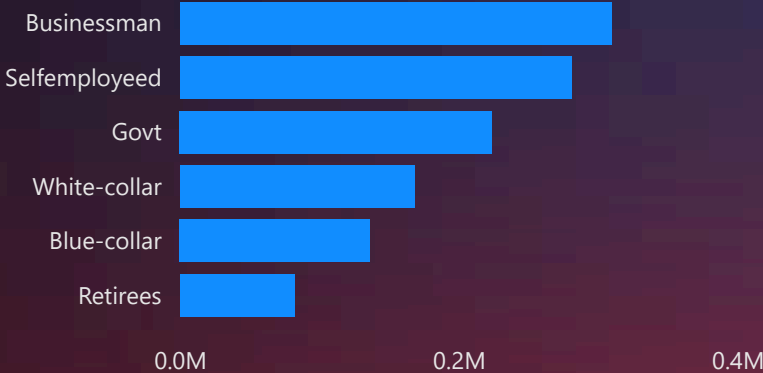
Client Income Type



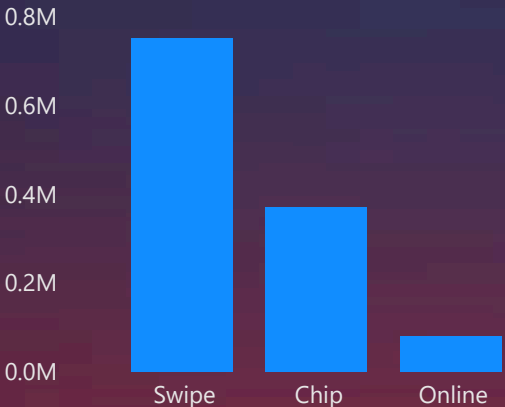
Gender



Customer Job Types

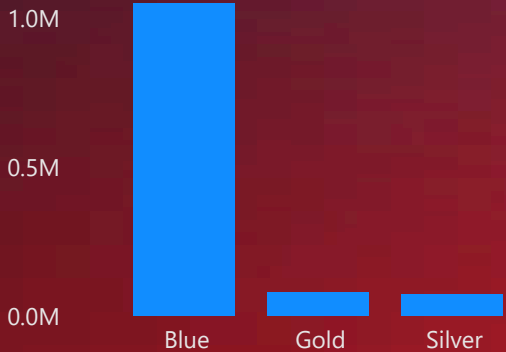


Sum of Revenue by Use Chip

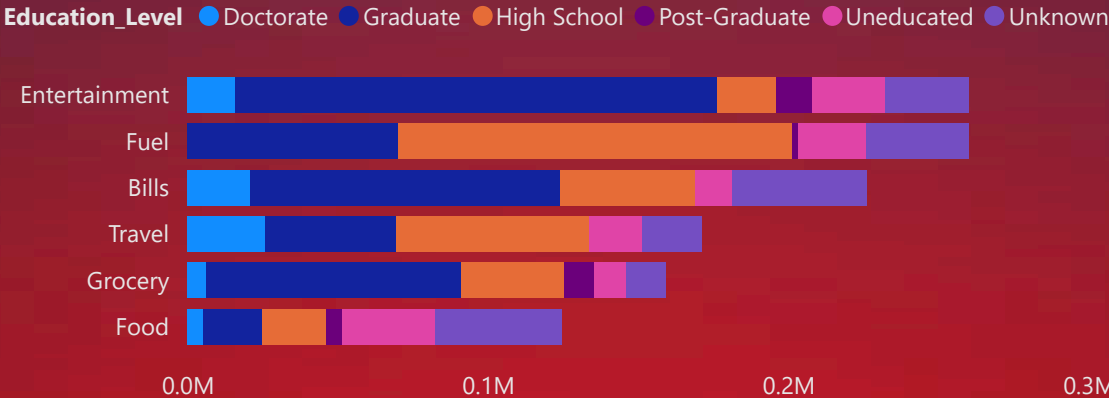


Card_Category	Sum of Revenue	Sum of Total_Trans_Ct	Sum of Interest_Earned
Blue	10,49,213.88	10453	1,18,284.88
Gold	79,610.00	557	10,971.00
Silver	72,776.70	573	9,841.70
Total	12,01,600.58	11583	1,39,097.58

Card Category



Expenditure Type and Education Level

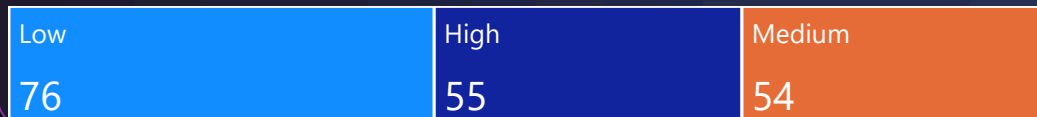


Expenditure Type



Credit Card Customer Report

Client Income Type



Gender



1.20M

Total Revenue

449

Dependent Count

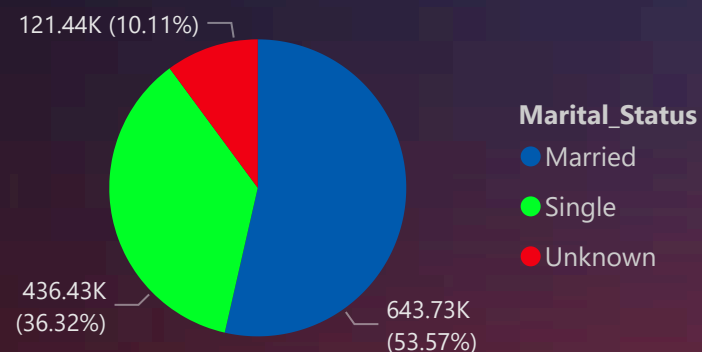
1M

Total Transaction Amount

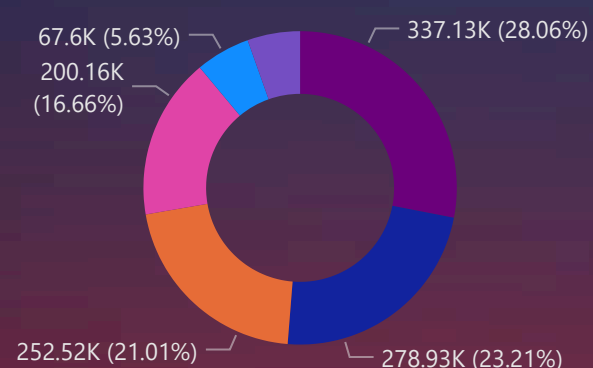
12M

Total Income

Revenue by Marital Status



Sum of Revenue by Dependent_Count

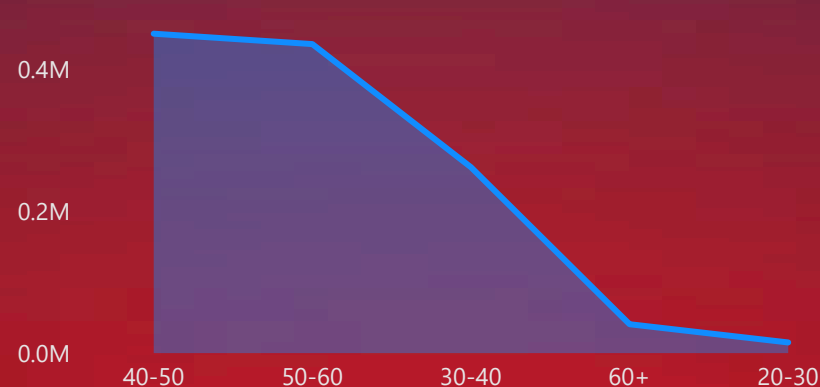


Card_Category	Sum of Revenue	Sum of Total_Trans_Ct	Sum of Interest_Earned
Blue	10,49,213.88	10453	1,18,284.88
Gold	79,610.00	557	10,971.00
Silver	72,776.70	573	9,841.70
Total	12,01,600.58	11583	1,39,097.58

Top States



Revenue by Age



Customer Job

