

blinkit

India's Last Minute App

FILTERS

Outlet Location Ty...

All

Outlet Size

All

Outlet Type

All



By VASU SOLAKI

\$1.20M

TOTAL SALES



3.9

AVERAGE RATING



\$141

AVERAGE SALES



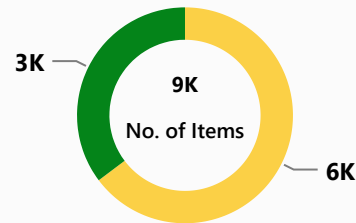
8523

NO. OF ITEMS



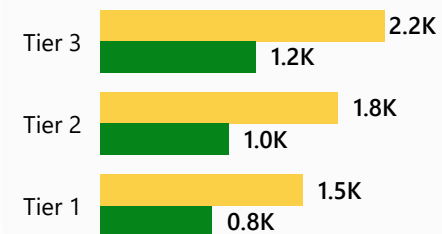
Fat Content

Low Fat Regular

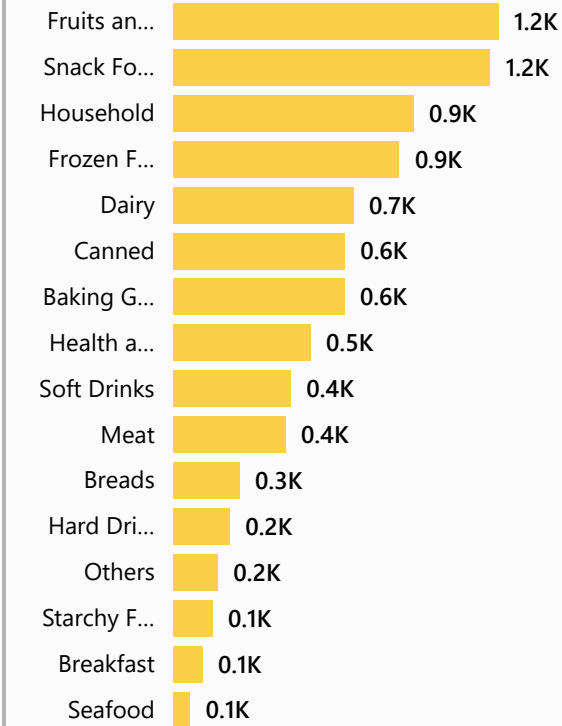


FAT BY OUTLET

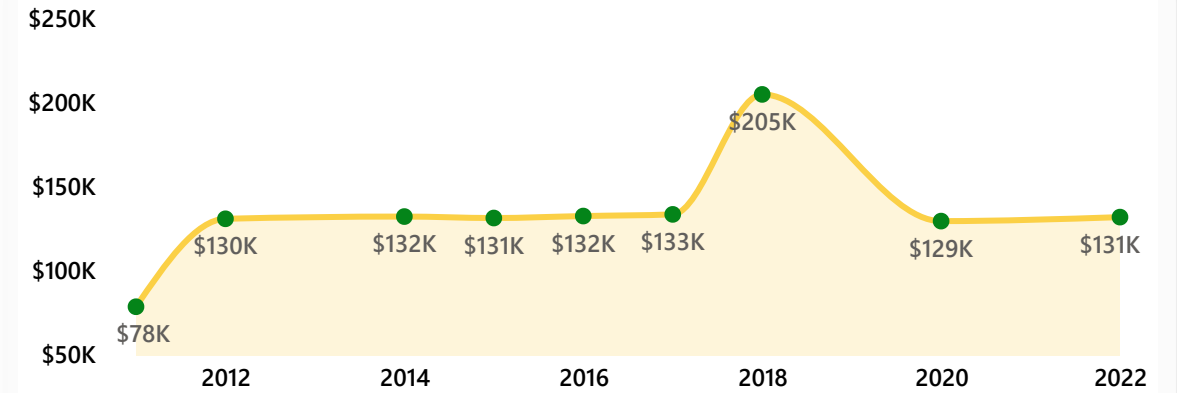
Low Fat Regular



ITEM TYPE

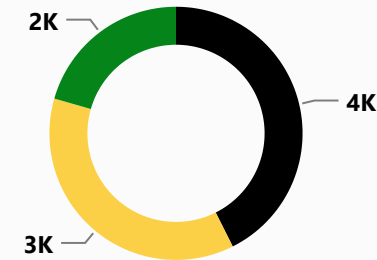


OUTLET ESTABLISHMENT

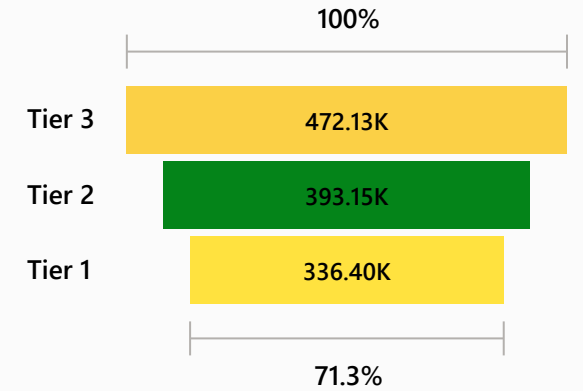


OUTLET SIZE

Medium Small High



OUTLET LOCATION



OUTLET TYPE

Outlet Type	Avg Rating	No. of Items	Avg Sales	Item Visibility	Total Sales
Grocery Store	3.9	1083	\$140.29	113.57	\$151.94K
Supermarket Type1	3.9	5577	\$141.21	338.65	\$787.55K
Supermarket Type2	3.9	928	\$141.68	56.62	\$131.48K
Supermarket Type3	3.9	935	\$139.80	54.80	\$130.71K

Build visuals with your data

Select or drag fields from the **Data** pane onto the report canvas.

