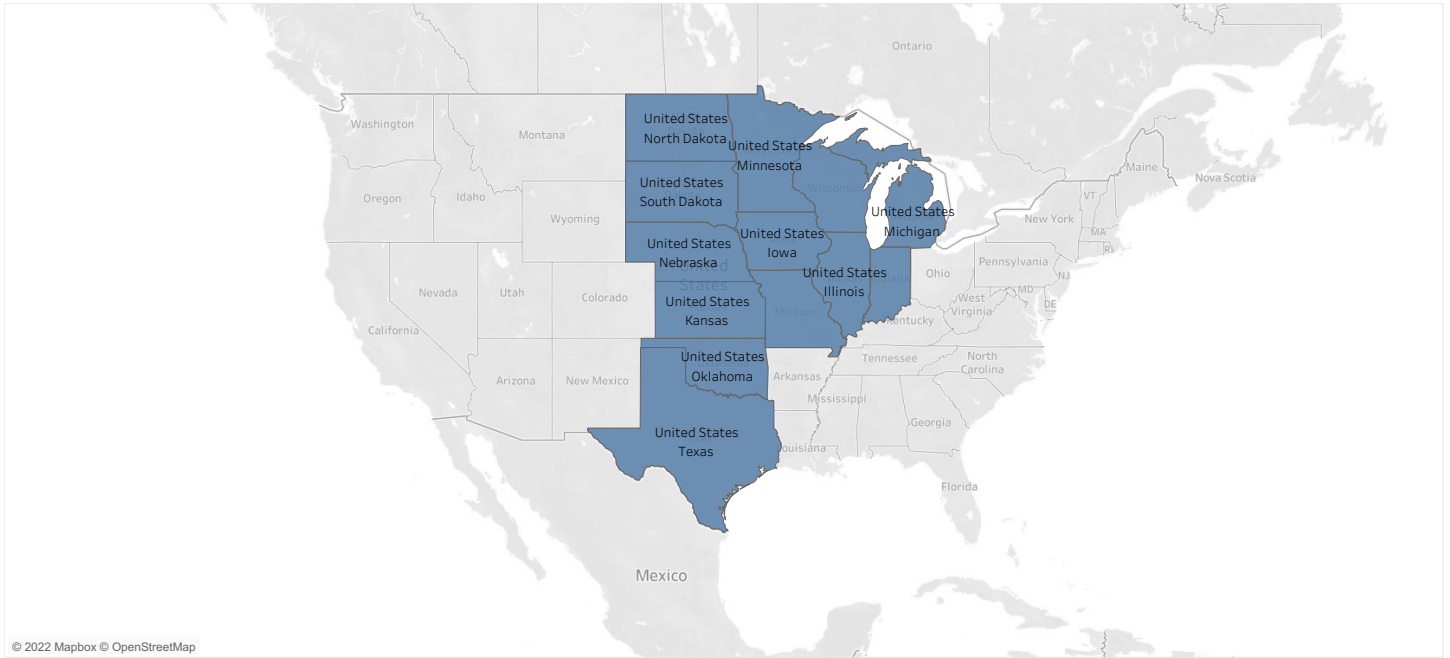


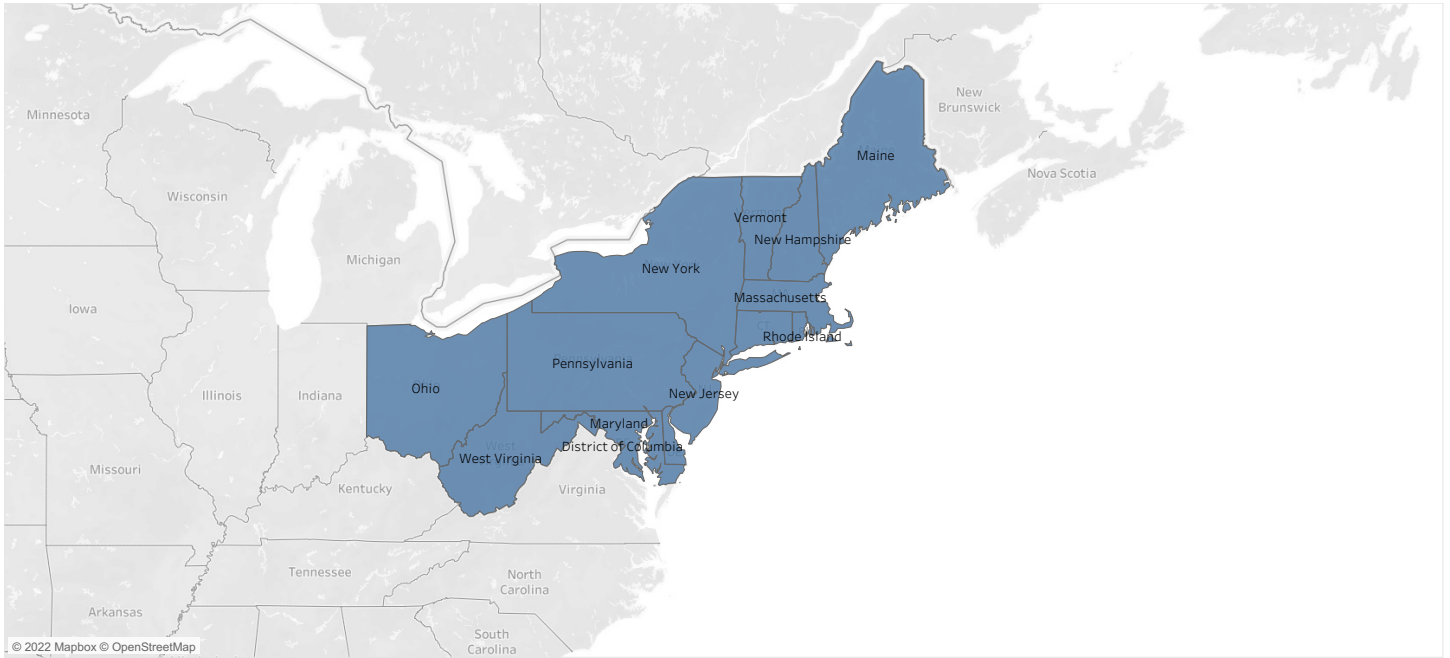
Central

First Order Date : 1/3/2014
Total Sales : \$ 501,240
Average Sales per Order : \$ 212.2
No. of Customers : 629
No. of Orders : 1,175
No. of Products in Sale : 1,339

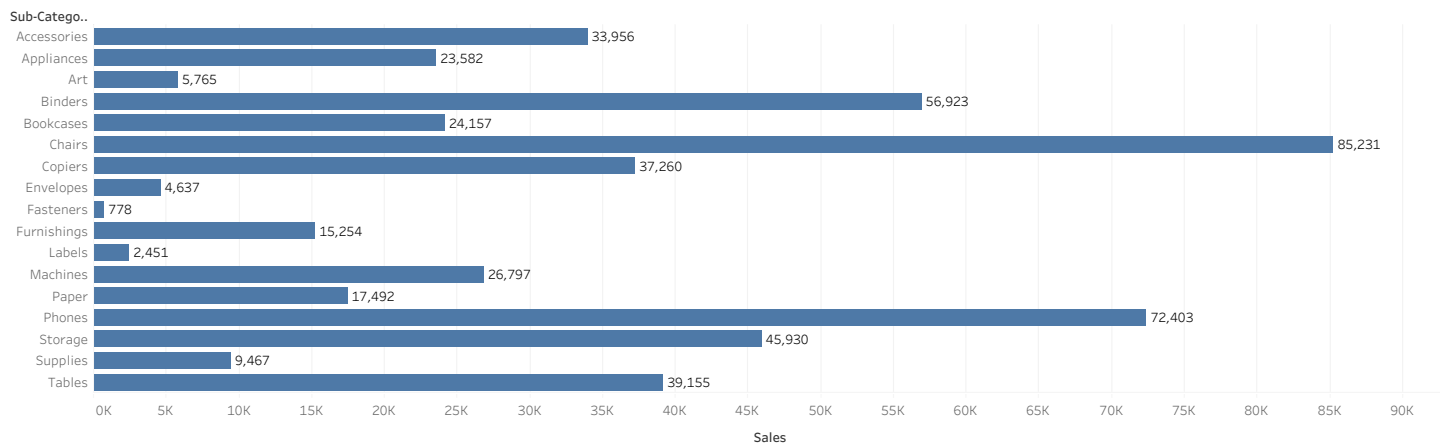
East

Fisrt Order Date : 1/5/2014
Total Sales :\$ 678,781
Average Sales per Order : \$ 231.2
No. of Customers : 674
No. of Orders : 1,401
No. of Products in Sale : 1,458





Sub-Catego..	Total Sales	Minimum Sales	Maximum Sales
Accessories	33,956	2	1,929
Appliances	23,582	0	2,405
Art	5,765	1	210
Binders	56,923	1	9,893
Bookcases	24,157	68	2,396
Copiers	37,260	320	17,500
Envelopes	4,637	2	605
Fasteners	778	2	58
Furnishings	15,254	2	1,336
Labels	2,451	2	492
Machines	26,797	84	8,160
Paper	17,492	4	629
Phones	72,403	6	2,736
Storage	45,930	9	1,555
Supplies	9,467	2	4,164
Tables	39,155	67	2,679



Sub-Catego..	Total Sales	Minimum Sales	Maximum Sales
Accessories	33,956	2	1,929
Appliances	23,582	0	2,405
Art	5,765	1	210
Binders	56,923	1	9,893
Bookcases	24,157	68	2,396
Chairs	85,231	27	3,505
Copiers	37,260	320	17,500
Envelopes	4,637	2	605
Fasteners	778	2	58
Furnishings	15,254	2	1,336
Labels	2,451	2	492
Machines	26,797	84	8,160
Paper	17,492	4	629
Phones	72,403	6	2,736
Storage	45,930	9	1,555
Supplies	9,467	2	4,164
Tables	39,155	67	2,679

Central


State	First Order Date	Total Sales	Average Sales per Order	No. of Customers	No. of Orders	No. of Products in Sale
United States	1/3/2014	\$ 501,240	\$ 212.2	629	1,175	1,339
Minnesota						
United States						
Illinois						
United States						
Texas						

A map of the Central United States with states highlighted in blue. The highlighted states are Minnesota, Illinois, and Texas. The map includes labels for 'United States', 'Minnesota', 'United States', 'Illinois', 'United States', and 'Texas'. The map also shows the surrounding states and the Gulf of Mexico.

© 2022 Mapbox © OpenStreetMap

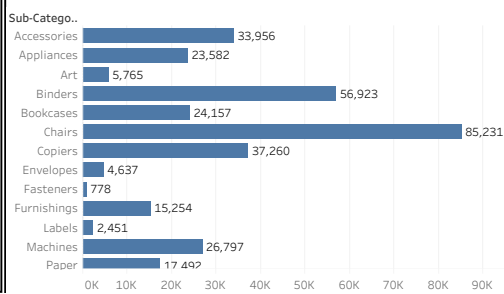
East

First Order Date: 1/5/2014
Total Sales: \$ 678,781
Average Sales per Order: \$ 231.2
No. of Customers: 674
No. of Orders: 1,401
No. of Products in Sale: 1,458



© 2022 Mapbox © OpenStreetMap

Sub-Catego...	Total Sales	Minimum Sales	Maximum Sales
Accessories	33,956	2	1,4
Appliances	23,582	0	
Art	5,765	1	2
Binders	56,923	1	9,4
Bookcases	24,157	68	2,1
Copiers	37,260	320	17,5
Envelopes	4,637	2	
Fasteners	778	2	
Furnishings	15,254	2	1,3
Labels	2,451	2	
Machines	26,797	84	8,1
Paper	17,492	4	
Phones	72,403	6	2,1



Sub-Catego..	Total Sales	Minimum Sales	Maximum Sales
Accessories	33,956	2	1,929
Appliances	23,582	0	2,405
Art	5,765	1	210
Binders	56,923	1	9,893
Bookcases	24,157	68	2,396
Chairs	85,231	27	3,505
Copiers	37,260	320	17,500
Envelopes	4,637	2	605
Fasteners	778	2	58
Furnishings	15,254	2	1,336
Labels	2,451	2	492
Machines	26,797	84	8,160