

Employee Attrition Dashboard

Education

Overall Employee

1,470

Attrition Count

237

Attrition Rate

16.12%

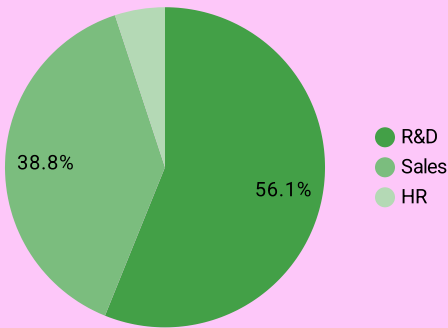
Active Employees

1,233

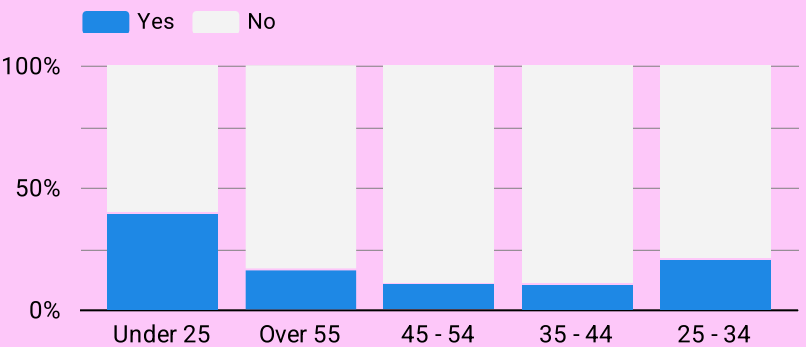
Age

36.92

Department-wise Attrition



No.of Employees by Age Group

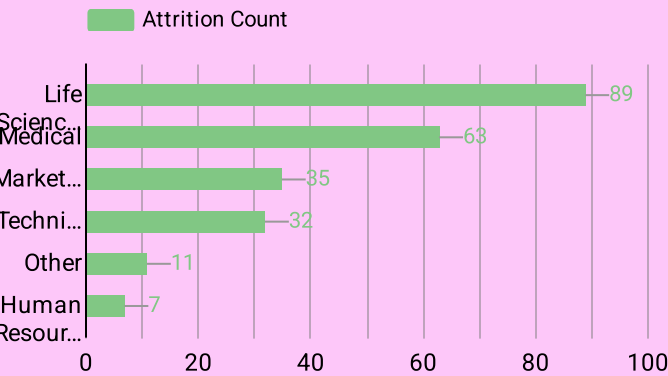


Job Satisfaction / Employee Count

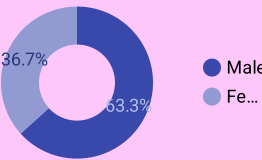
Job Satisficat...	1	2	3	4	Grand total
Sales Executive	69	54	91	112	326
Research Scie...	54	53	90	95	292
Laboratory Te...	56	48	75	80	259
Manufacturin...	26	32	49	38	145
Healthcare Re...	26	19	43	43	131
Manager	21	21	27	33	102
Grand total	289	280	442	459	1,470

Attrition Rate by Gender for Different Age Group

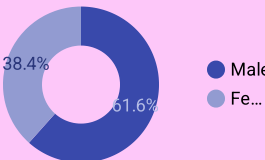
Education Field wise Attrition



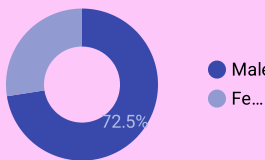
Under 25



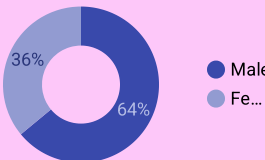
Under 25 - 34



Under 35 - 44



Under 45 - 34



Over 55

