











## FILTERS

region	All
market	All
division	All

## Customer

## Top 10 Products by %

Products	2020	2021	21 vs 20
AQ Mx NB	0.0 M	1.4 M	 5624%
AQ Smash 2	0.4 M	11.2 M	 2489%
AQ LION x3	0.1 M	1.2 M	 1692%
AQ LION x2	0.1 M	0.9 M	 1669%
AQ LION x1	0.0 M	0.8 M	 1619%
AQ Home Allin1	0.7 M	5.2 M	 669%
AQ Electron 4 3600 Desktop Processor	3.0 M	19.4 M	 541%
AQ Pen Drive DRC	0.6 M	3.8 M	 488%
AQ GT 21	0.8 M	4.4 M	 461%
AQ Zion Saga	0.7 M	3.6 M	 429%
<b>Grand Total</b>	<b>6.4 M</b>	<b>52.0 M</b>	<b>708%</b>