



Digital portfolio

STUDENT NAME:V.Dharshini

**REGISTER NO AND NMID:24131110500122012 AND
autanm11111124ubca012**

DEPARTMENT:Bachelor of ComputerApplication

**COLLEGE:COLLEGE/UNIVERSITY:krishnaswamy
college of science, art and management for women,
cuddalore/Annamalai university**

PROJECT TITLE

Digital portfolio





AGENDA

1. Problem statement
 2. Project overview
 3. End users
 4. Tools and technique
 5. Portfolio design and layout
 6. Features and functionality
 7. Results and screenshot
 8. Conclusion
 9. Github link
- 
- 



PROBLEM STATEMENT

In today's digital era, traditional resumes alone are not enough to
Skills and project effectively many student are Professionals
Lack a structure online presence to highlight their
work a digital portfolio Provides an interactive and accessible
Platform to Present achievement, skills and experiences





PROJECT OVERVIEW

The project was carried out as part of naan mudhalavan program to apply the skills and knowledge ,employa abilities providing bands on projecte experiencegained through the course

PORTFOLIO CONTENT:

- About Me -Introduction,background and career goals
- Education -academic background and key achievement
- Skills -technical skills and soft skills gained through the course
- Career goals -short-term and long-term aspirations
- Contact -personal details for communication

MAIN IDEA:

The main goals is designed to show case my academic journey, , skills, project and achievement I have gained through the naan mudhalavan program along with my career aspirations Thereby building a strong professional pro

END USERS

1. Students - to showcase their skills, projects, and achievements for academic or career growth.
2. Job Seekers - to present their qualifications, resume, and portfolio to potential employers.
3. Freelancers - to display their work samples and attract clients.
4. Professionals - to maintain a structured record of their expertise, certifications, and career progress.
5. Institutions / Colleges - to evaluate student portfolios for training, placements, and competitions.



PORTFOLIO DESIGN AND LAYOUT

- ***Clean and Minimalist***: Use a clean and minimalist design to keep the focus on the content.
- ***Consistent Color Scheme***: Use a consistent color scheme that aligns with the Naan Mudhalvan brand or your personal brand.
- ***Clear Typography***: Use clear and readable typography to ensure that the text is easy to read.
- ***Imagery and Icons***: Use relevant images and icons to break up the text and add visual interest.



1. Title Slide - Project Title, Name, Course, College

2. About Me - Short intro, education, career goal

3. Skills - Technical & soft skills

4. Projects - Academic / personal projects with brief points

5. Achievements - Certificates, awards, recognitions

6. Career Plan - Future goals, learning roadmap

7. Contact - Email, LinkedIn, GitHub, QR code

Key features

1. **Skill Development** - Helps students gain industry-relevant technical and soft skills.
2. **Digital Portfolio Creation** - Builds personal portfolios to showcase talent.
3. **Career Guidance** - Provides training and resources for job readiness.
4. **Access to Tools & Platforms** - Exposure to HTML, CSS, JavaScript, code editors, and hosting platforms.
5. **Hands-on Learning** - Practical projects, coding, and real-time applications.
6. **Certifications & Recognition** - Course completion certificates to boost employability.
7. **End-User Focused** - Useful for students, job seekers, freelancers, and professionals.

FUNCTIONALITY

- ★ **Showcase Personal Profile** – About me, education, and career goals, skills, and certifications.
- ★ **Highlight Projects** – Academic, personal, and internship works.
- ★ **Career Readiness** – Resume integration, future roadmap
- ★ **Interactive Features** – Easy navigation, links (LinkedIn, GitHub, contact).
- ★ **Opportunity Connect** – Helps students present themselves to recruiters.

TOOLS AND TECHNIQUES

HTML → Provides the structure of the digital portfolio

CSS → Enhances design, style, and presentation

JavaScript → Adds interactivity and dynamic elements

Code Editor → Helps to write, debug, and manage code (e.g., VS Code)

Hosting Platform → Publishes the portfolio online for access anywhere

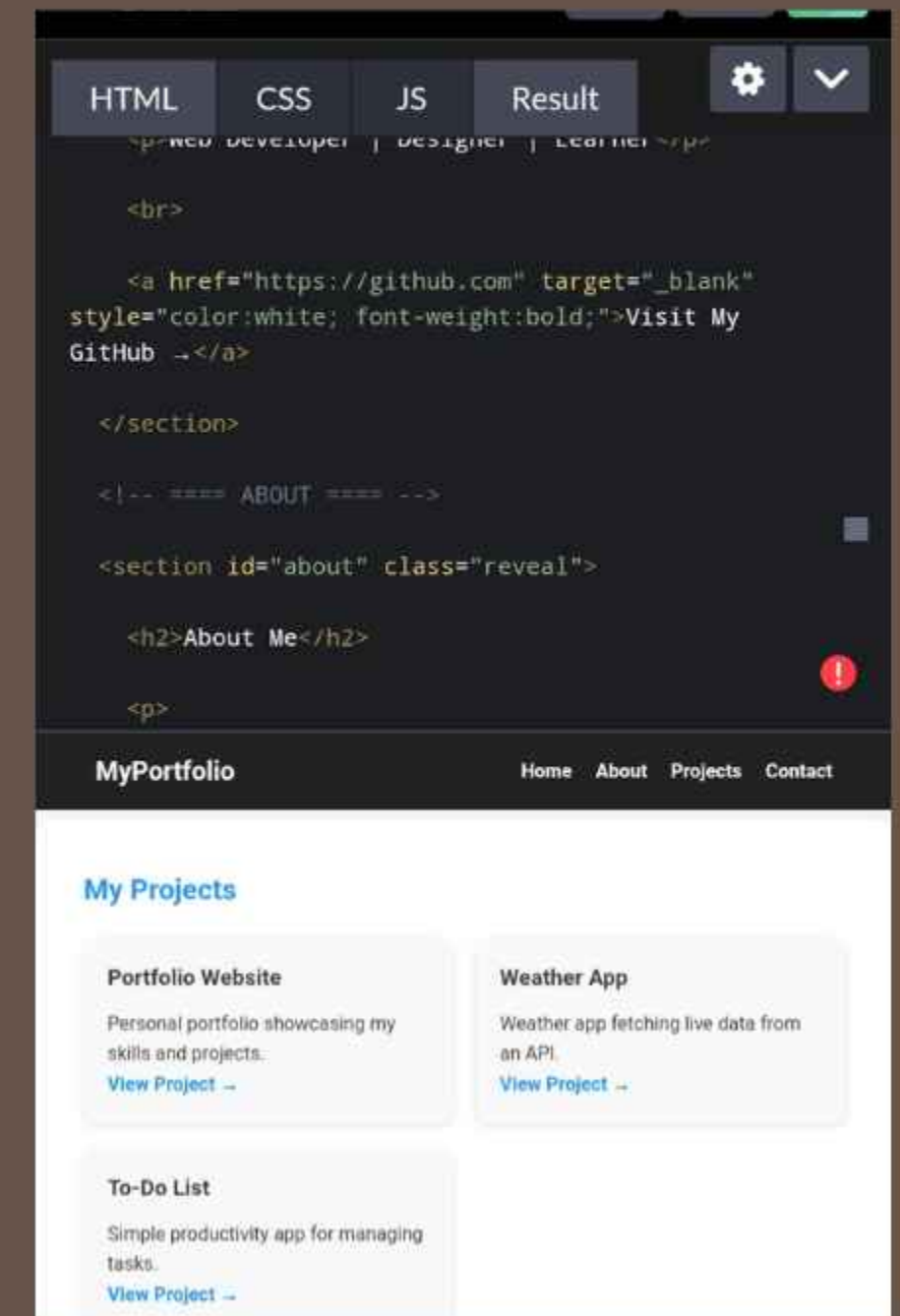
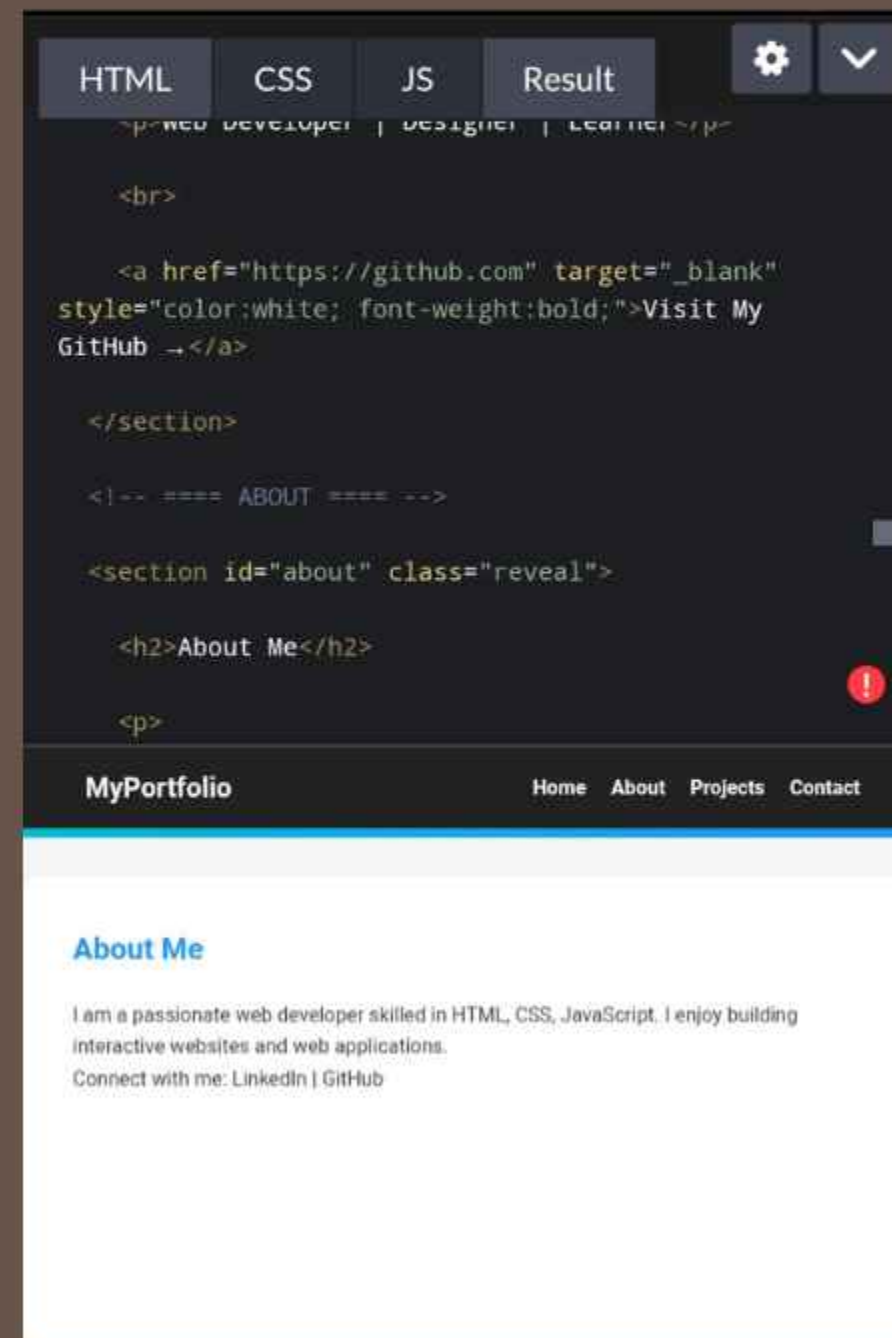
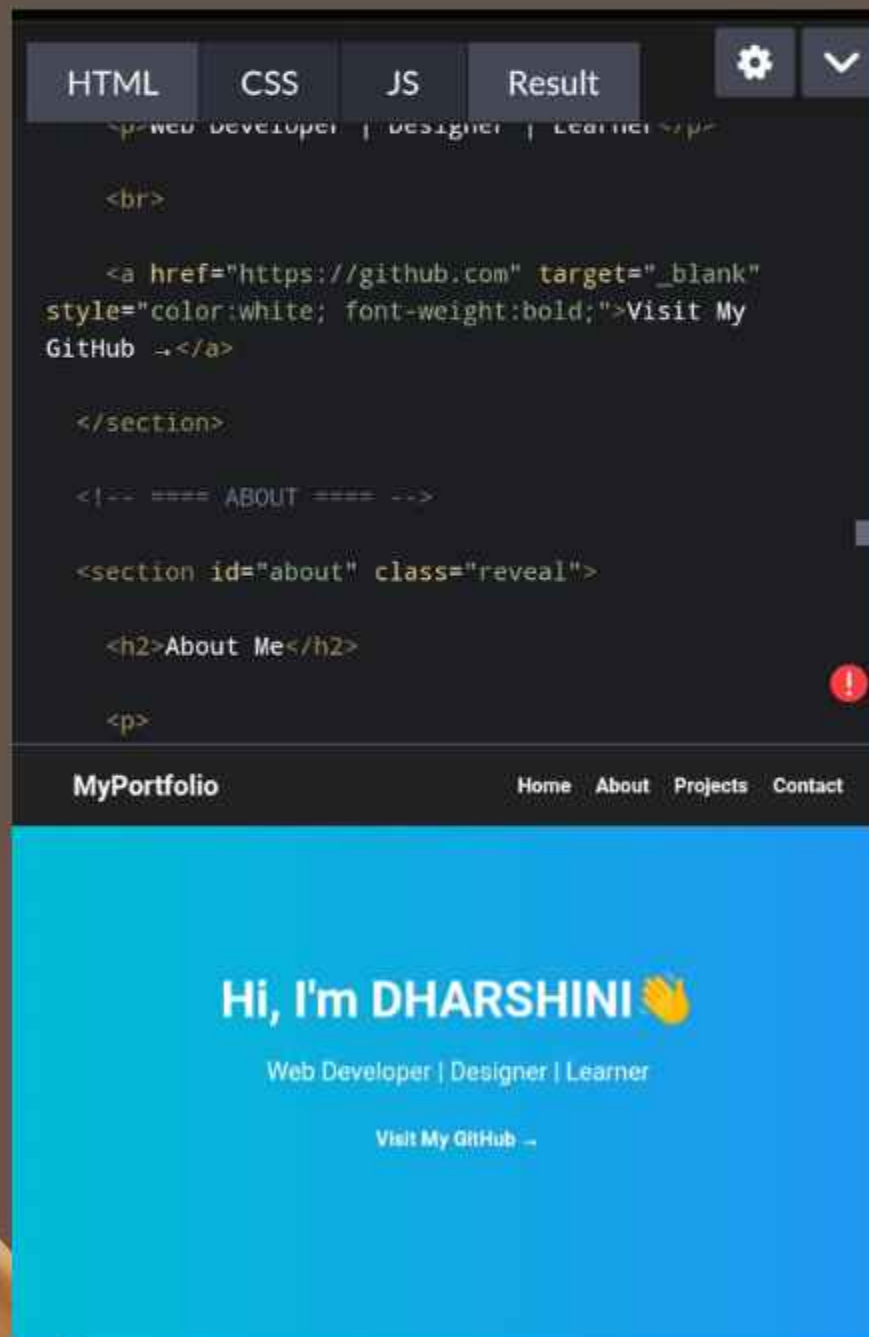
RESULTS AND SCREENSHOT

- 1.Improved presentation of skills with interactive design.
- 2.Enabled students/job seekers to share portfolios digitally.
- 3.Developed using HTML, CSS, and JavaScript for a responseive layout
- 4.Hosted on a web platform for easy accessibility
- 5.Enchanced change for placement freelancing and networking
6. Homepage Screenshot - showing your portfolio landing page.
- 7.About Me Section - with personal introduction and skills.
8. Projects Section - displaying your works with links.
- 9.Contact Section - showing how others can reach you.



SCREENSHOTS

Digital portfolio





CONCLUSION

CONTACT INFORMATION

EMAIL : ddharshini2006cud@gmail.com

WEBSITE : www.portfolio.com

PHONE NO : 9159186567