

Credit Card Transaction Report

Q4

Q3

Q2

Q1

week_start_date

All

Revenue

57M

Transaction
amount

46M

Total interest

8M

Transaction
Count

667K

card_category	Sum of Revenue	Sum of total_trans_amt	Sum of interest_earned
---------------	----------------	------------------------	------------------------

Blue	4,71,88,611.62	37840749	66,14,172.62
------	----------------	----------	--------------

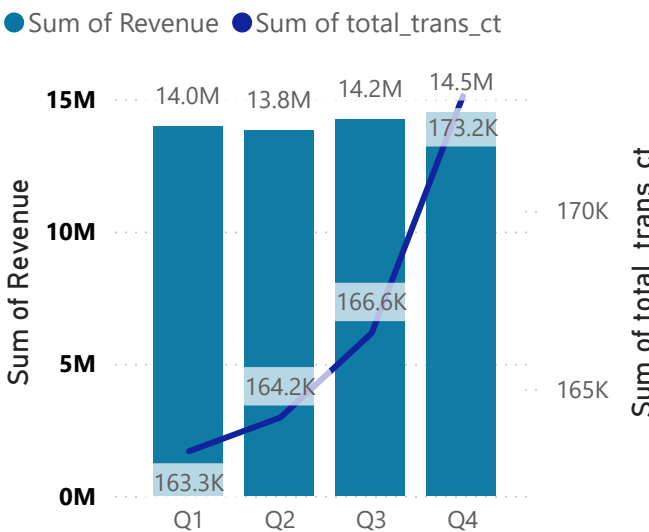
Gold	25,33,682.16	2091362	3,84,755.16
------	--------------	---------	-------------

Platinum	11,35,608.05	953314	1,61,629.05
----------	--------------	--------	-------------

Silver	56,59,108.98	4647596	8,21,922.98
--------	--------------	---------	-------------

Total	5,65,17,010.81	45533021	79,82,479.81
--------------	-----------------------	-----------------	---------------------

Sum of Revenue and Sum of total_trans_ct
by qtr



F

M

Gold

Silver

Blue

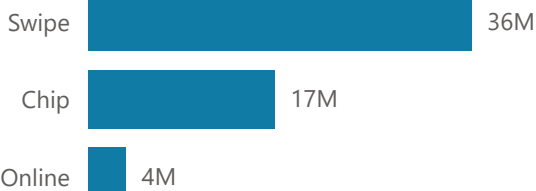
Platinum

Low

Med

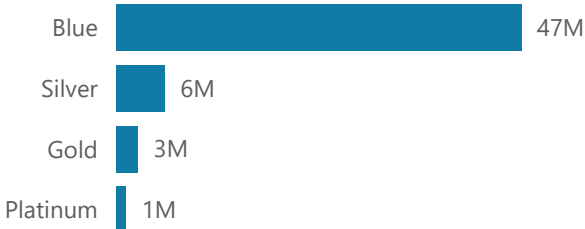
High

Revenue by Customer Job



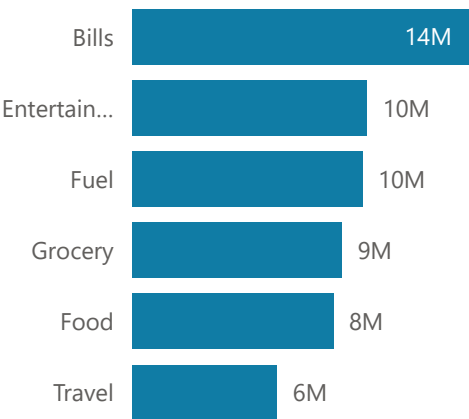
Sum of Revenue

Revenue by Customer Job



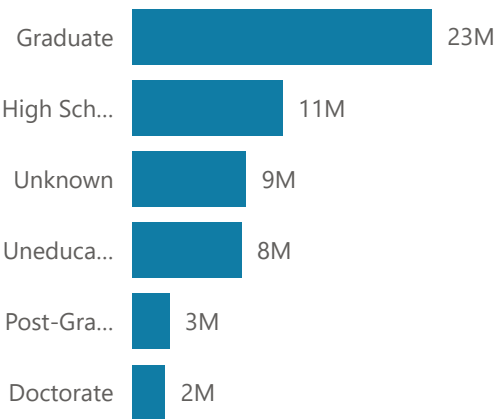
Sum of Revenue

Revenue by exp_type



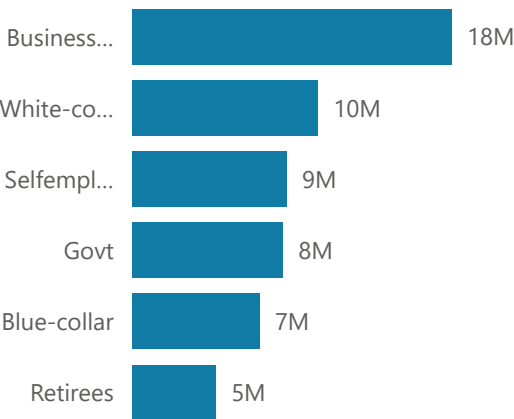
Sum of Revenue

Revenue by Education



Sum of Revenue

Revenue by Customer Job



Sum of Revenue