



National Bank  
of Ukraine

USD 41.73

EUR 48.76

AMD 0.11

Currency

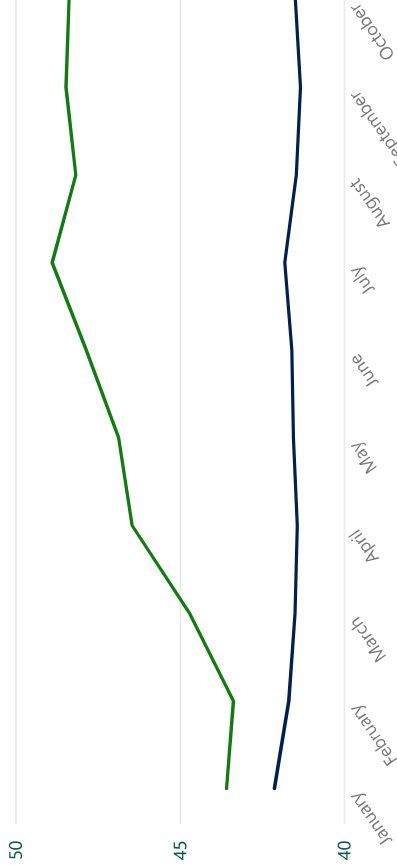
- ☐ AED
- ☒ AMD
- ☐ AUD
- ☐ AZN

Date

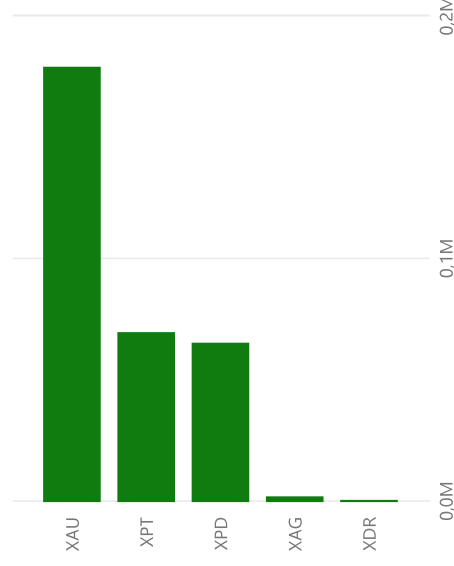
2025-10-21



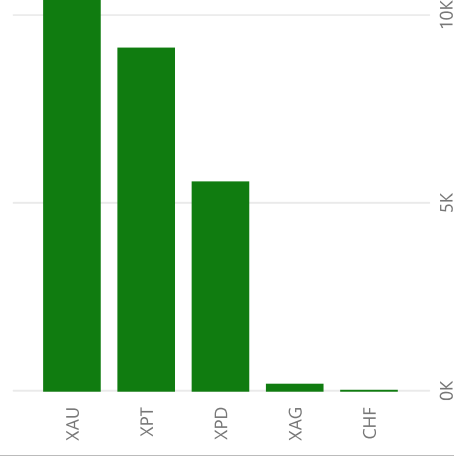
USD vs EUR Drift



TOP Currencies



Volatile Currencies



currency_code	January	February	March	April	May	June	July	August	September	October
AED	0,00	-20,16	-43,71	-43,91	-36,77	-31,78	-17,30	-43,22	-50,65	-
AMD	0,00	-25,76	-19,22	-	-	-	-	-	-	-
AUD	17,07	17,49	7,31	1,53	74,96	108,33	152,96	97,65	134,06	-
AZN	5,99	-23,34	-40,22	-43,88	-36,83	-32,06	-17,43	-43,24	-50,49	-
BDT	0,00	-65,80	-94,24	-92,47	-90,40	-99,92	-62,52	-84,25	-87,83	-
BGN	-9,47	-21,69	69,88	166,27	223,25	283,86	367,46	316,02	326,36	-
BRL	0,00	128,24	130,82	-	-	-	-	-	-	-
BYN	5,85	-23,88	-40,49	-	-	-	-	-	-	-
CAD	4,19	-9,61	-35,78	36,72	76,11	119,26	142,90	84,69	67,78	-
CHF	-6,33	-21,43	30,20	204,25	244,50	296,85	400,36	329,19	350,70	-
CNY	5,86	-13,54	-20,73	-42,40	-3,62	16,43	38,00	9,57	21,54	-
CZK	-4,94	-9,28	94,46	309,00	260,81	335,53	447,56	409,93	442,34	-

Sum of rate

Month	Day	currency_code	Sum of rate
January	16	AMD	0,64
January	17	AMD	0,64
January	18	AMD	0,64
January	19	AMD	0,64
January	20	AMD	0,64
January	21	AMD	0,64
January	22	AMD	0,64
January	23	AMD	0,64
January	24	AMD	0,64
January	25	AMD	0,64