

# Credit Card Transaction Report

Revenue

55M

Total Interest

8M

Amount

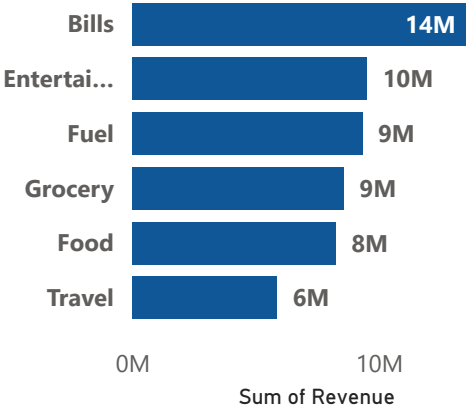
45M

Count

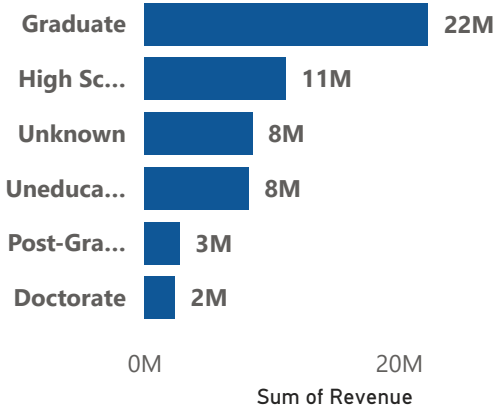
656K

card_category	Sum of Revenue	Sum of total_trans_amt	Sum of interest_earned
Blue	46139398	36957875	6495888
Silver	5586332	4586746	812081
Gold	2454072	2024078	373784
Platinum	1135608	953314	161629
Total	55315410	44522013	7843382

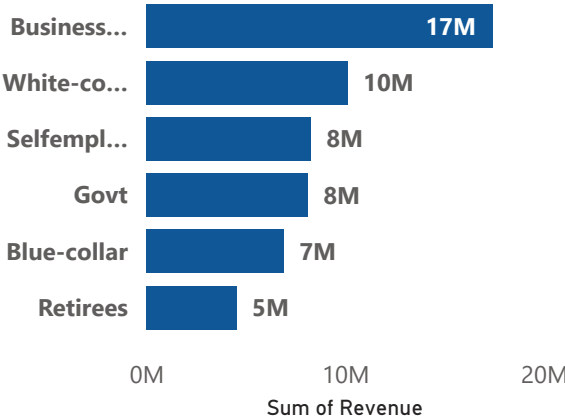
Revenue by exp\_type



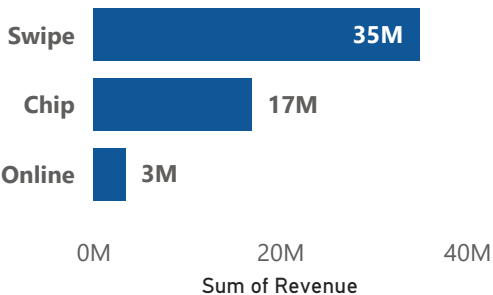
Revenue by Education



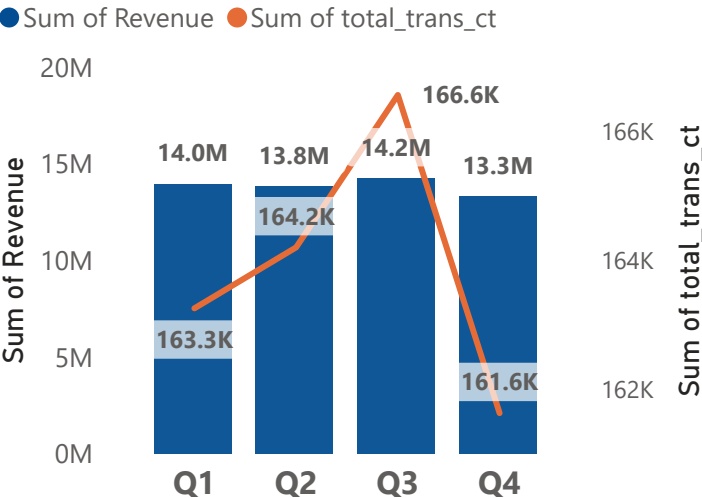
Revenue by Customer\_job



Revenue by Use\_Chip



QTR Revenue and total\_trans\_ct by qtr



week\_start\_date

All

F

M

Silver

Blue

Gold


Platin...

Med

Low

High

Revenue by Card\_Category



# Credit Card Customer Report

Q4

Q3

Q2

Q1

week\_start\_date

All

Revenue

55M

Total Interest

8M

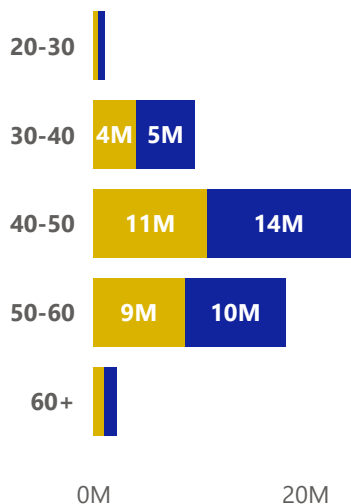
Income

576M

CSS

32.2K

Revenue by Age Group



M

30M

F

25M

Silver

Blue

Gold

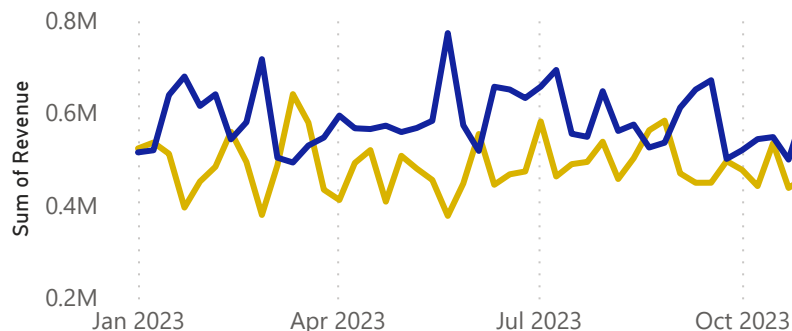
Platinum

Swipe

Online

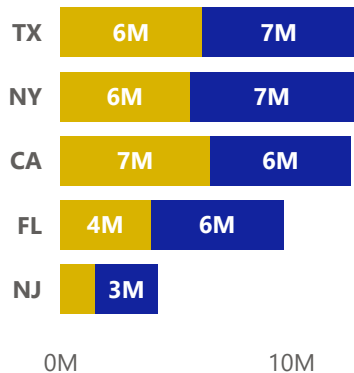
Chip

Revenue by Week

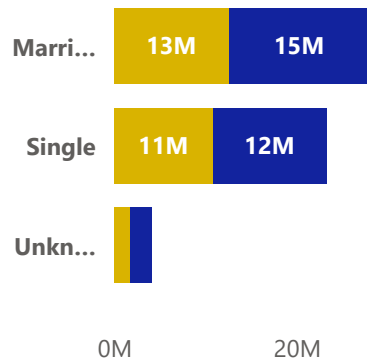


customer_job	Sum of Revenue	Sum of interest_earned	Sum of income
Blue-collar	6904279	952801	722621
Businessman	17387832	2539390	1869599
Govt	8111701	1160016	887739
Retirees	4535184	630359	486750
Total	55315410	7843382	5759144

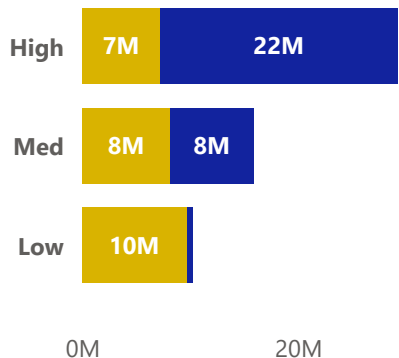
Top 5 States



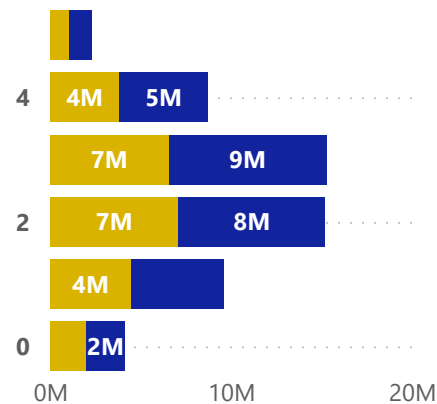
Revenue by Marital Status



Revenue by Income Group



Revenue by Dependent



Revenue by education

