



Bars

Bites

Other

Australia

Canada

India

New Ze...

UK

USA

Sales

\$34M



This month 2.53M
MoM % -10.8%

Boxes

2M



Shipments

6K



LBS Count 624
LBS % 10.2%

Costs

\$14M

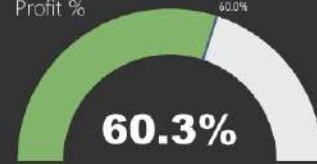


Profit

\$21M



Profit %



Sales

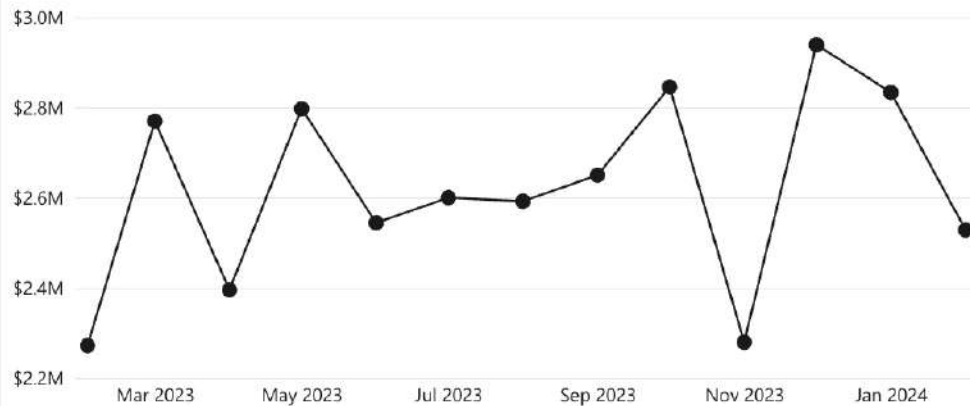
Boxes

Shipments

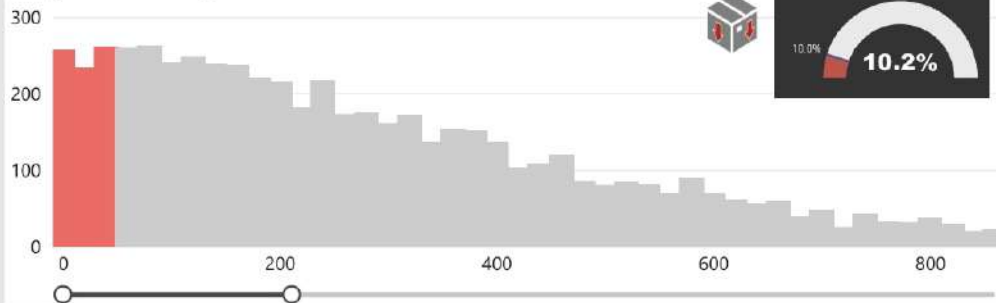
Costs

Profit

Up by 11.3%



Shipment Analysis



Sales person

Sales

Profit

Profit %

LBS %



Kelci Walkden

\$1,518K

\$988K

65.1%

10.5%



Rafaelita Blaksland

\$1,503K

\$959K

63.8%

8.2%



Husein Augar

\$1,473K

\$927K

62.9%

13.3%



Dotty Strutley

\$1,424K

\$893K

62.7%

12.1%



Oby Sorrel

\$1,400K

\$803K

57.4%

9.2%



Camilla Castle

\$1,398K

\$854K

61.1%

11.9%



Jehu Rudeforth

\$1,388K

\$853K

61.5%

7.3%



Curtice Advani

\$1,387K

\$836K

60.3%

9.0%



Gunar Cockshoot

\$1,382K

\$860K

62.2%

10.7%



Kaine Padly

\$1,380K

\$845K

61.2%

10.9%



Van Tuxwell

\$1,377K

\$890K

64.7%

8.9%



Jan Morforth

\$1,372K

\$789K

57.5%

10.8%



Gigi Bohling

\$1,365K

\$858K

62.9%

9.9%



Beverie Moffet

\$1,346K

\$723K

53.7%

10.1%





Bars

Bites

Other

Australia

Canada

India

New Ze...

UK

USA

Sales

\$34M

This month 2.53M

MoM % -10.8%

Boxes

2M

Shipments

6K

LBS Count 624

LBS % 10.2%

Costs

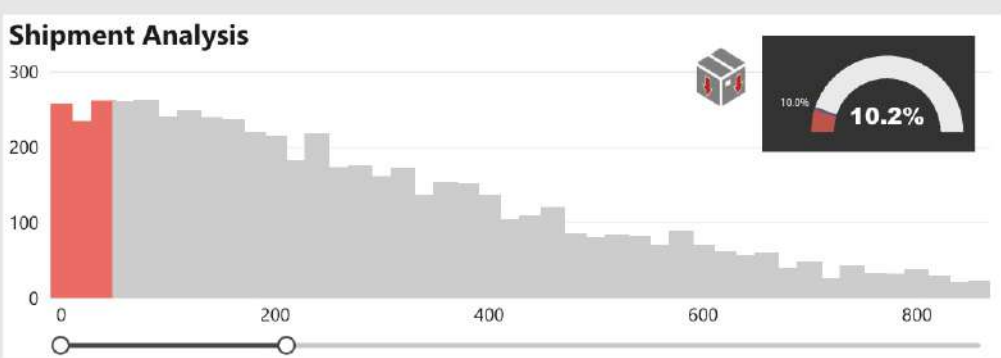
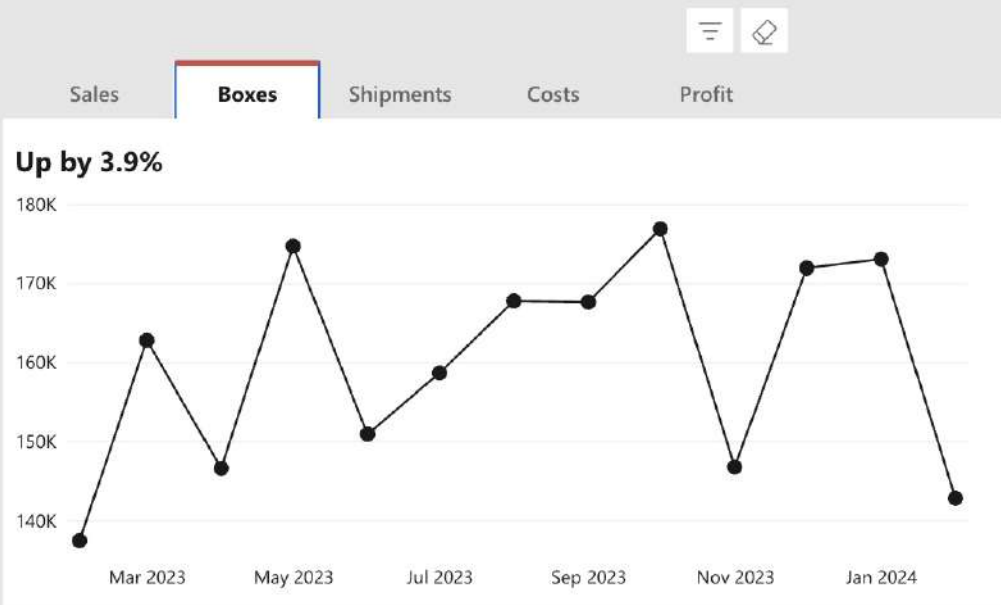
\$14M



























Profit

\$21M

Profit %

60.3%



Sales person	Sales	Profit	Profit %	LBS %	
 Kelci Walkden	\$1,518K	\$988K	<div></div> 65.1%	10.5%	
 Rafaelita Blaksland	\$1,503K	\$959K	<div></div> 63.8%	8.2%	
 Husein Augar	\$1,473K	\$927K	<div></div> 62.9%	13.3%	
 Dotty Strutley	\$1,424K	\$893K	<div></div> 62.7%	12.1%	
 Oby Sorrel	\$1,400K	\$803K	<div></div> 57.4%	9.2%	
 Camilla Castle	\$1,398K	\$854K	<div></div> 61.1%	11.9%	
 Jehu Rudeforth	\$1,388K	\$853K	<div></div> 61.5%	7.3%	
 Curtice Advani	\$1,387K	\$836K	<div></div> 60.3%	9.0%	
 Gunar Cockshoot	\$1,382K	\$860K	<div></div> 62.2%	10.7%	
 Kaine Padly	\$1,380K	\$845K	<div></div> 61.2%	10.9%	
 Van Tuxwell	\$1,377K	\$890K	<div></div> 64.7%	8.9%	
 Jan Morforth	\$1,372K	\$789K	<div></div> 57.5%	10.8%	
 Gigi Bohling	\$1,365K	\$858K	<div></div> 62.9%	9.9%	
 Beverie Moffet	\$1,346K	\$723K	<div></div> 53.7%	10.1%	



Bars

Bites

Other

Australia

Canada

India

New Ze...

UK

USA

Sales

\$34M



This month 2.53M

MoM % -10.8%

Boxes

2M



Shipments

6K



LBS Count 624

LBS % 10.2%

Costs

\$14M



Profit

\$21M



Profit %



Sales

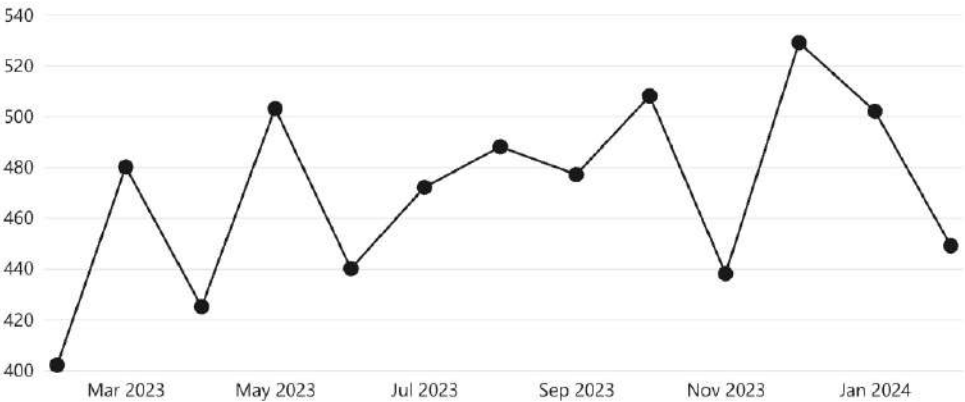
Boxes

Shipments

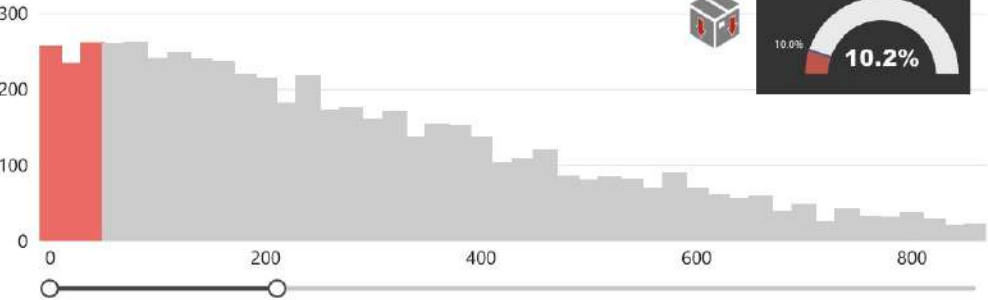
Costs

Profit

Up by 11.7%



Shipment Analysis



Sales person

Sales

Profit

Profit %

LBS %



	Kelci Walkden	\$1,518K	\$988K	<div></div> 65.1%	10.5%	
	Rafaelita Blaksland	\$1,503K	\$959K	<div></div> 63.8%	8.2%	
	Husein Augar	\$1,473K	\$927K	<div></div> 62.9%	13.3%	
	Dotty Strutley	\$1,424K	\$893K	<div></div> 62.7%	12.1%	
	Oby Sorrel	\$1,400K	\$803K	<div></div> 57.4%	9.2%	
	Camilla Castle	\$1,398K	\$854K	<div></div> 61.1%	11.9%	
	Jehu Rudeforth	\$1,388K	\$853K	<div></div> 61.5%	7.3%	
	Curtice Advani	\$1,387K	\$836K	<div></div> 60.3%	9.0%	
	Gunar Cockshoot	\$1,382K	\$860K	<div></div> 62.2%	10.7%	
	Kaine Padly	\$1,380K	\$845K	<div></div> 61.2%	10.9%	
	Van Tuxwell	\$1,377K	\$890K	<div></div> 64.7%	8.9%	
	Jan Morforth	\$1,372K	\$789K	<div></div> 57.5%	10.8%	
	Gigi Bohling	\$1,365K	\$858K	<div></div> 62.9%	9.9%	
	Beverie Moffet	\$1,346K	\$723K	<div></div> 53.7%	10.1%	



- Bars
- Bites
- Other
- Australia
- Canada
- India
- New Ze...
- UK
- USA

Sales

\$34M

This month 2.53M

MoM % -10.8%

Boxes

2M

Shipments

6K

LBS Count 624

LBS % 10.2%

Costs

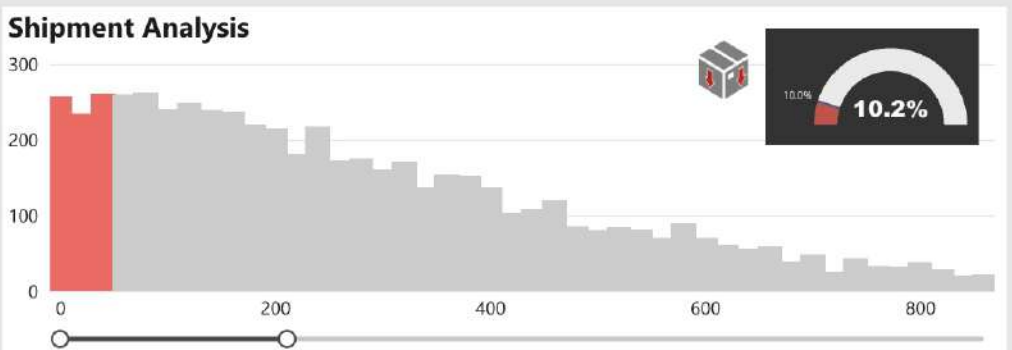
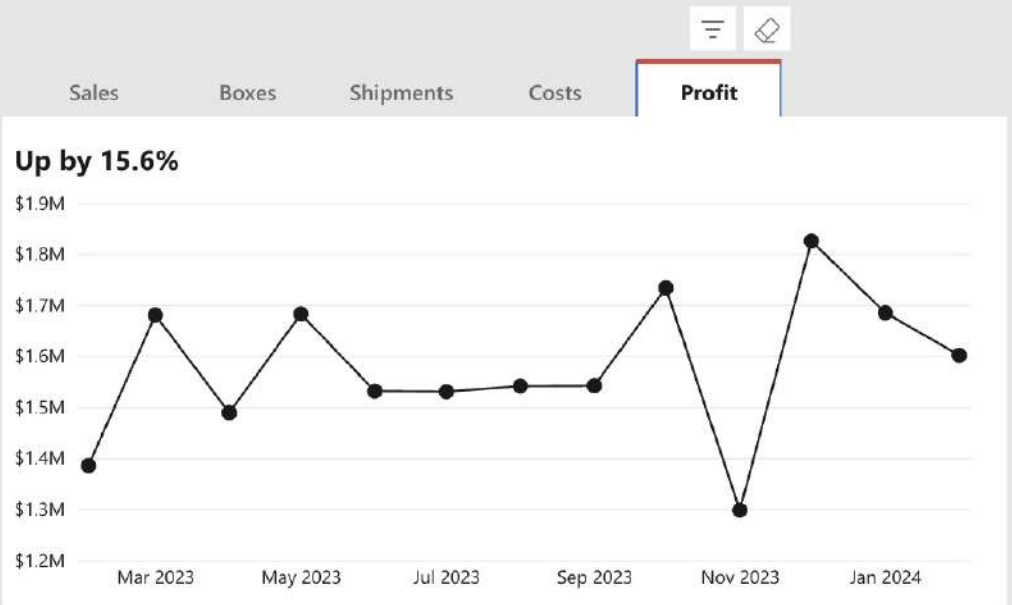
\$14M

Profit

\$21M

Profit %

60.3%



Sales person	Sales	Profit	Profit %	LBS %	
Kelci Walkden	\$1,518K	\$988K	65.1%	10.5%	✓
Rafaelita Blaksland	\$1,503K	\$959K	63.8%	8.2%	✓
Husein Augar	\$1,473K	\$927K	62.9%	13.3%	✓
Dotty Strutley	\$1,424K	\$893K	62.7%	12.1%	✓
Oby Sorrel	\$1,400K	\$803K	57.4%	9.2%	
Camilla Castle	\$1,398K	\$854K	61.1%	11.9%	✓
Jehu Rudeforth	\$1,388K	\$853K	61.5%	7.3%	✓
Curtice Advani	\$1,387K	\$836K	60.3%	9.0%	✓
Gunar Cockshoot	\$1,382K	\$860K	62.2%	10.7%	✓
Kaine Padly	\$1,380K	\$845K	61.2%	10.9%	✓
Van Tuxwell	\$1,377K	\$890K	64.7%	8.9%	✓
Jan Morforth	\$1,372K	\$789K	57.5%	10.8%	
Gigi Bohling	\$1,365K	\$858K	62.9%	9.9%	✓
Beverie Moffet	\$1,346K	\$723K	53.7%	10.1%	✗