

# Financial Health Dashboard

Month Number

All

Year

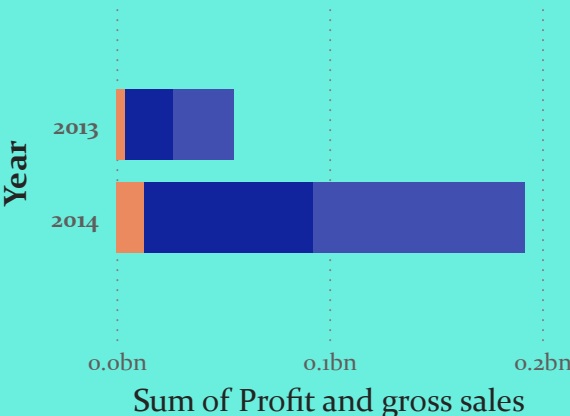
All

Country

All

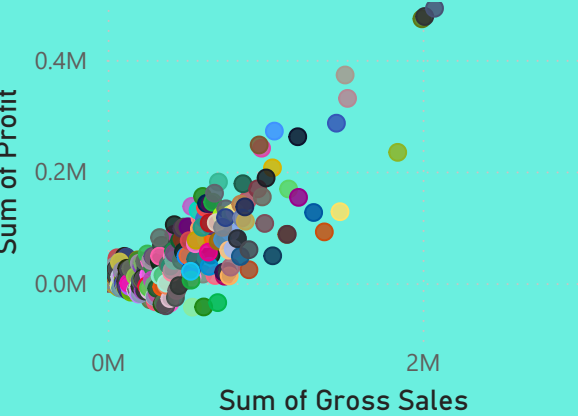
## Total Profit and Sales by Year

Sum of Profit Sum of CO... Sum of Gr...




## Sum of GS and profit by countries

Sales 1655.08 1685.6 1730.54



## Comparision of sales and US



2013

Year

2,64,674.00

Sum of Units Sold


2014

Year

8,61,132.00

Sum of Units Sold

## Count of Countries Profit



2013

Year

38,78,464.51

Sum of Profit

2014

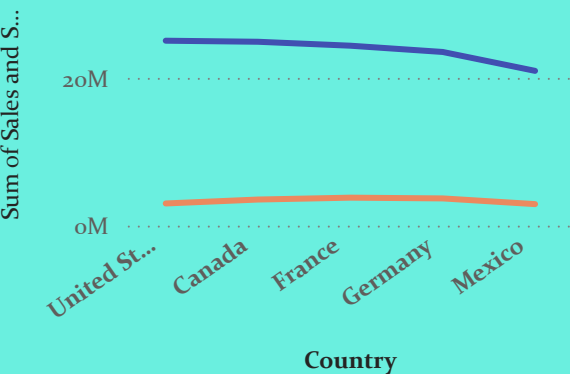
Year

1,30,15,237.75

Sum of Profit

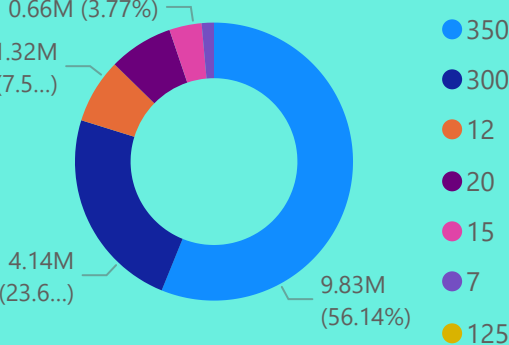
## Sum of Sales and profit by country

Sum of Sales Sum of Profit



## Sum of Profit by Sale Price

Sale Price



## Sum of Manufacturing Price by Month Number

